ECONOMIC DEVELOPMENT COMMITTEE AND CITY PLAN COMMISSION RECOMMENDED CONDITIONS

*EDC recommendations in yellow highlight

Chapter 51A Dallas Development Code: Ordinance No. 19455, as amended.

Article I. General Provisions

SEC. 51A-1.102. APPLICABILITY AND PURPOSE.

• • •

(b) Purpose.

(1) <u>In general</u>. The regulations in this chapter have been established in accordance with a comprehensive plan for the purpose of promoting the health, safety, morals, and general welfare of the city in order to:

- (A) <u>ensure safe and efficient circulation of all modes of transportation, prioritizing transit and active</u> <u>transportation modes;</u> lessen the congestion in the streets;
- (B) secure safety from fire, flooding, and other dangers;
- (C) provide adequate light and air;
- (D) prevent the overcrowding of land;
- (E) avoid undue concentration of population;
- (F) facilitate the adequate provision of transportation, water, sewage, schools, parks, and other public requirements;
- (G) promote the character of areas of the city;
- (H) limit the uses in areas of the city that are peculiarly suitable for particular uses;
- (I) conserve the value of buildings; and
- (J) encourage the most appropriate use of land throughout the city.

Article II. Interpretations and Definitions

SEC. 51A-2.102. DEFINITIONS.

•••

(8.1) BICYCLE PARKING means <u>space reserved for the secured standing or storage of bicycles, with</u> <u>vertical elements available to support a bicycle in every space and includes short-term and long-term</u> <u>bicycle parking.</u> <u>Class I bicycle parking and Class II bicycle parking spaces.</u>

(8.2) BICYCLE PARKING, SHORT-TERM means unenclosed bicycle parking for use for four hours or less.

(8.3) BICYCLE PARKING, LONG-TERM means bicycle parking for use exceeding four hours and enclosed within a structure designed for increased security from theft and vandalism, such as locked bicycle storage rooms, bicycle check-in systems, and bicycle lockers.

. . .

(23.1) CLASS I BICYCLE PARKING means unenclosed parking spaces intended for bicycles where one or both wheels and the frame of a bicycle can be secured to a rack with a user-supplied lock.

(23.2) CLASS II BICYCLE PARKING means enclosed parking spaces intended for bicycles within a building or structure designed for increased security from theft and vandalism, such as locked bicycle storage rooms, bicycle check in systems, and bicycle lockers.

• • •

(131) SITE AREA means that portion of a building site occupied by a use and not covered by a building or structure. For purposes of determining required off-street parking, site area does not include that area occupied by off-street parking, landscaped areas, and open space not used for storage or sales.

Article IV. Zoning Regulations

DIVISION 51A-4.110. Residential Zoning Districts.

SEC. 51A-4.111. AGRICULTURAL [A(A)] DISTRICT.

...

(5) <u>Off-street parking and loading</u>. <u>No minimum for any lot with some portion within 2,640 feet of a light rail transit station</u>. For any lot 2,640 feet or more from a light rail transit station, cGonsult the use regulations (Division <u>51A-4.200</u>) for the specific off-street parking requirements for each use. Consult the off-street parking and loading regulations (Divisions <u>51A-4.300</u> et seq.) for information regarding off-street parking and loading generally.

SEC. 51A-4.112. SINGLE FAMILY DISTRICTS.

(a) <u>R-1ac(a) district</u>

• • •

(5) <u>Off-street parking and loading</u>. <u>No minimum for any lot with some portion within 2,640 feet of a light rail transit station</u>. For any lot 2,640 feet or more from a light rail transit station, c^Consult the use regulations (Division <u>51A-4.200</u>) for the specific off-street parking requirements for each use. Consult the off-street parking and loading regulations (Divisions <u>51A-4.300</u> et seq.) for information regarding off-street parking and loading generally. In this district, off-street parking must be provided at or below ground level.

(b) <u>R-1/2ac(A) district</u>

• • •

(5) <u>Off-street parking and loading</u>. <u>No minimum for any lot with some portion within 2,640 feet of a light rail transit station</u>. For any lot 2,640 feet or more from a light rail transit station, c^Consult the use regulations (Division <u>51A-4.200</u>) for the specific off-street parking requirements for each use. Consult the off-street parking and loading regulations (Divisions <u>51A-4.300</u> et seq.) for information regarding off-street parking and loading generally. In this district, off-street parking must be provided at or below ground level.

(c) <u>R-16(A) district</u>

. . .

(5) <u>Off-street parking and loading. No minimum for any lot with some portion within 2,640 feet of a light rail transit station.</u> For any lot 2,640 feet or more from a light rail transit station, cConsult the use regulations (Division <u>51A-4.200</u>) for the specific off-street parking requirements for each use. Consult the off-street parking and loading regulations (Divisions <u>51A-4.300</u> et seq.) for information regarding off-street parking and loading generally. In this district, off-street parking must be provided at or below ground level.

(d) <u>R-13(A) district</u>

• • •

(5) <u>Off-street parking and loading. No minimum for any lot with some portion within 2,640 feet of a light rail transit station.</u> For any lot 2,640 feet or more from a light rail transit station, c^Consult the use regulations (Division <u>51A-4.200</u>) for the specific off-street parking requirements for each use. Consult the off-street parking and loading regulations (Divisions <u>51A-4.300</u> et seq.) for information regarding off-street parking and loading generally. In this district, off-street parking must be provided at or below ground level.

(e) <u>R-10(A) district</u>

• • •

(5) <u>Off-street parking and loading. No minimum for any lot with some portion within 2,640 feet of a light rail transit station.</u> For any lot 2,640 feet or more from a light rail transit station, cConsult the use regulations (Division <u>51A-4.200</u>) for the specific off-street parking requirements for each use. Consult the off-street parking and loading regulations (Divisions <u>51A-4.300</u> et seq.) for information regarding off-street parking and loading generally. In this district, off-street parking must be provided at or below ground level.

(f) <u>R-7.5(A) district</u>

• • •

(5) <u>Off-street parking and loading. No minimum for any lot with some portion within 2,640 feet of a light rail transit station.</u> For any lot 2,640 feet or more from a light rail transit station, cConsult the use regulations (Division <u>51A-4.200</u>) for the specific off-street parking requirements for each use. Consult the off-street parking and loading regulations (Divisions <u>51A-4.300</u> et seq.) for information regarding off-street parking and loading generally. In this district, off-street parking must be provided at or below ground level.

(f) <u>R-5(A) district</u>

...

(5) <u>Off-street parking and loading. No minimum for any lot with some portion within 2,640 feet of a light rail transit station.</u> For any lot 2,640 feet or more from a light rail transit station, c^Consult the use regulations (Division <u>51A-4.200</u>) for the specific off-street parking requirements for each use. Consult the off-street parking and loading regulations (Divisions <u>51A-4.300</u> et seq.) for information regarding off-street parking and loading generally. In this district, off-street parking must be provided at or below ground level.

SEC. 51A-4.113. DUPLEX [D(A)] DISTRICTS.

...

(5) <u>Off-street parking and loading. No minimum for any lot with some portion within 2,640 feet of a light rail transit station.</u> For any lot 2,640 feet or more from a light rail transit station, cConsult the use regulations (Division <u>51A-4.200</u>) for the specific off-street parking requirements for each use. Consult the off-street parking and loading regulations (Divisions <u>51A-4.300</u> et seq.) for information regarding off-street parking and loading generally. In this district, off-street parking must be provided at or below ground level.

SEC. 51A-4.114. TOWNHOUSE [TH-1(A), TH-2(A), AND TH-3(A)] DISTRICTS.

...

(5) <u>Off-street parking and loading. No minimum for any lot with some portion within 2,640 feet of a light rail transit station.</u> For any lot 2,640 feet or more from a light rail transit station, cConsult the use regulations (Division <u>51A-4.200</u>) for the specific off-street parking requirements for each use. Consult the off-street parking and loading regulations (Divisions <u>51A-4.300</u> et seq.) for information regarding off-street parking and loading generally. In this district, off-street parking must be provided at or below ground level.

SEC. 51A-4.115. CLUSTERED HOUSING (CH) DISTRICTS.

• • •

(5) <u>Off-street parking and loading. No minimum for any lot with some portion within 2,640 feet of a light rail transit station.</u> For any lot 2,640 feet or more from a light rail transit station, cConsult the use regulations (Division <u>51A-4.200</u>) for the specific off-street parking requirements for each use. Consult the off-street parking and loading regulations (Divisions <u>51A-4.300</u> et seq.) for information regarding off-street parking and loading generally. In this district, off-street parking must be provided at or below ground level.

SEC. 51A-4.116. MULTIFAMILY DISTRICTS.

(a) MF-1(A) and MF-1(SAH) districts.

...

(5) <u>Off-street parking and loading. No minimum for any lot with some portion within 2,640 feet of a light rail transit station.</u> For any lot 2,640 feet or more from a light rail transit station, cConsult the use regulations (Division <u>51A-4.200</u>) for the specific off-street parking requirements for each use. Consult the off-street parking and loading regulations (Divisions <u>51A-4.300</u> et seq.) for information regarding off-street parking and loading generally.

•••

(8) Additional provisions.

(A) <u>Single family structure spacing</u>. In this district, a minimum of 15 feet between each group of eight single family structures must be provided by plat.

EDC recommendation:

(B) Development impact review. A site plan must be submitted and approved in accordance with the requirements of Section 51A-4.803 before an application is made for a permit for work in this district if the estimated trip generation for all uses on the lot collectively is equal to or greater than 1,000 trips per day or 100 trips per hour as calculated in the trip generation worksheet approved by the director.

CPC recommendation:

(B) Development impact review. A site plan must be submitted and approved in accordance with the requirements of Section 51A-4.803 before an application is made for a permit for work in this district if the estimated trip generation for all uses on the lot collectively is equal to or greater than 1,000 trips per day or 100 trips per hour as calculated in the trip generation worksheet approved by the director.

(b) MF-2(A) and MF-2(SAH) districts.

• • •

(5) <u>Off-street parking and loading. No minimum for any lot with some portion within 2,640 feet of a light rail transit station.</u> For any lot 2,640 feet or more from a light rail transit station, cGonsult the use regulations (Division <u>51A-4.200</u>) for the specific off-street parking requirements for each use. Consult the off-street parking and loading regulations (Divisions <u>51A-4.300</u> et seq.) for information regarding off-street parking and loading generally.

• • •

(8) Additional provisions.

(A) <u>Single family structure spacing</u>. In this district, a minimum of 15 feet between each group of eight single family structures must be provided by plat.

EDC recommendation

(B) Development impact review. A site plan must be submitted and approved in accordance with the requirements of Section 51A-1.803 before an application is made for a permit for work in this district if the estimated trip generation for all uses on the lot collectively is equal to or greater than 1,000 trips per day or 100 trips per hour as calculated in the trip generation worksheet approved by the director.

CPC recommendation:

(B) Development impact review. A site plan must be submitted and approved in accordance with the requirements of Section 51A-4.803 before an application is made for a permit for work in this district if the estimated trip generation for all uses on the lot collectively is equal to or greater than 1,000 trips per day or 100 trips per hour as calculated in the trip generation worksheet approved by the director.

(c) MF-3(A) district.

•••

(5) <u>Off-street parking and loading. No minimum for any lot with some portion within 2,640 feet of a light rail transit station</u>. For any lot 2,640 feet or more from a light rail transit station, cConsult the use regulations (Division <u>51A-4.200</u>) for the specific off-street parking requirements for each use. Consult the off-street parking and loading regulations (Divisions <u>51A-4.300</u> et seq.) for information regarding off-street parking and loading generally.

• • •

(8) Additional provisions. None.

EDC recommendation

(B) Development impact review. A site plan must be submitted and approved in accordance with the requirements of Section 51A-4.803 before an application is made for a permit for work in this district if the estimated trip generation for all uses on the lot collectively is equal to or greater than 1.000 trips per day or 100 trips per hour as calculated in the trip generation worksheet approved by the director.

CPC recommendation:

(A) Development impact review. A site plan must be submitted and approved in accordance with the requirements of Section 51A-4.803 before an application is made for a permit for work in this district if the estimated trip generation for all uses on the lot collectively is equal to or greater than 1,000 trips per day or 100 trips per hour as calculated in the trip generation worksheet approved by the director.

(d) MF-4(A) district.

•••

(5) <u>Off-street parking and loading. No minimum for any lot with some portion within 2,640 feet of a light rail transit station</u>. For any lot 2,640 feet or more from a light rail transit station, cConsult the use regulations (Division <u>51A-4.200</u>) for the specific off-street parking requirements for each use. Consult the off-street parking and loading regulations (Divisions <u>51A-4.300</u> et seq.) for information regarding off-street parking and loading generally.

• • •

(8) Additional provisions. None.

EDC recommendation

(B) Development impact review. A site plan must be submitted and approved in accordance with the requirements of Section 51A 4.803 before an application is made for a permit for work in this district if the estimated trip generation for all uses on the lot collectively is equal to or greater than 1,000 trips per day or 100 trips per hour as calculated in the trip generation worksheet approved by the director.

CPC recommendation:

(A) Development impact review. A site plan must be submitted and approved in accordance with the requirements of Section 51A-4.803 before an application is made for a permit for work in this district if the estimated trip generation for all uses on the lot collectively is equal to or greater than 1,000 trips per day or 100 trips per hour as calculated in the trip generation worksheet approved by the director.

SEC. 51A-4.117. MANUFACTURED HOME [MH(A)] DISTRICT.

•••

(5) <u>Off-street parking and loading. No minimum for any lot with some portion within 2,640 feet of a light rail transit station.</u> For any lot 2,640 feet or more from a light rail transit station, cConsult the use regulations (Division <u>51A-4.200</u>) for the specific off-street parking requirements for each use. Consult the off-street parking and loading regulations (Divisions <u>51A-4.300</u> et seq.) for information regarding off-street parking and loading generally.

DIVISION 51A-4.120. Nonresidential District Regulations

SEC. 51A-4.121. OFFICE DISTRICTS.

- (a) Neighborhood office [NO(A)] district
- ...
- (5) Off-street parking and loading.

(A) <u>In general</u>. <u>No minimum for any lot with some portion within 2,640 feet of a light rail transit</u> <u>station</u>. For any lot 2,640 feet or more from a light rail transit station, c</u>-onsult the use regulations (Division <u>51A-4.200</u>) for the specific off-street parking requirements for each use. Consult the off-street parking and loading regulations (Divisions <u>51A-4.300</u> et seq.) for information regarding off-street parking and loading generally.

•••

(8) Additional provisions.

EDC recommendation

(A) <u>Development impact review</u>. A site plan must be submitted and approved in accordance with the requirements of Section <u>51A-4.803</u> before an application is made for a permit for work in this district if the estimated trip generation for all uses on the lot collectively is equal to or greater than 6,000 trips per day and 500 trips per acre per day. See Table 1 in Section <u>51A-4.803</u> to calculate estimated trip generation.

CPC recommendation:

(A) <u>Development impact review</u>. A site plan must be submitted and approved in accordance with the requirements of Section <u>51A-4.803</u> before an application is made for a permit for work in this district if the estimated trip generation for all uses on the lot collectively is equal to or greater than <u>1,000</u> 6,000 trips per day <u>or 100 trips per hour as calculated in the trip generation worksheet</u> approved by the director. and 500 trips per acre per day. See Table 1 in Section <u>51A-4.803</u> to calculate estimated trip generation.

(b) LO(A) districts (LO-1, LO-2, and LO-3).

...

(5) Off-street parking and loading.

(A) <u>In general. No minimum for any lot with some portion within 2,640 feet of a light rail transit station.</u> For any lot 2,640 feet or more from a light rail transit station, cConsult the use regulations (Division <u>51A-4.200</u>) for the specific off-street parking requirements for each use. Consult the off-street parking and loading regulations (Divisions <u>51A-4.300</u> et seq.) for information regarding off-street parking and loading generally.

•••

(8) Additional provisions.

EDC recommendation

(A) <u>Development impact review</u>. A site plan must be submitted and approved in accordance with the requirements of Section <u>51A-4.803</u> before an application is made for a permit for work in this district if the estimated trip generation for all uses on the lot collectively is equal to or greater than 6,000 trips per day and 500 trips per acre per day. See Table 1 in Section <u>51A-4.803</u> to calculate estimated trip generation.

CPC recommendation:

(A) <u>Development impact review</u>. A site plan must be submitted and approved in accordance with the requirements of Section <u>51A-4.803</u> before an application is made for a permit for work in this district if the estimated trip generation for all uses on the lot collectively is equal to or greater than <u>1,000</u> 6,000 trips per day <u>or 100 trips per hour as calculated in the trip generation worksheet</u> approved by the director. and <u>500 trips per acre per day</u>. See Table 1 in Section <u>51A-4.803</u> to calculate estimated trip generation.

(c) MO(A) districts (MO-1 and MO-2).

• • •

(5) Off-street parking and loading.

(A) <u>In general. No minimum for any lot with some portion within 2,640 feet of a light rail transit station.</u> For any lot 2,640 feet or more from a light rail transit station, cConsult the use regulations (Division <u>51A-4.200</u>) for the specific off-street parking requirements for each use. Consult the off-street parking and loading regulations (Divisions <u>51A-4.300</u> et seq.) for information regarding off-street parking and loading generally.

•••

(8) Additional provisions.

EDC recommendation

(A) <u>Development impact review</u>. A site plan must be submitted and approved in accordance with the requirements of Section <u>51A-4.803</u> before an application is made for a permit for work in this district if the estimated trip generation for all uses on the lot collectively is equal to or greater than 6,000 trips per day and 500 trips per acre per day. See Table 1 in Section <u>51A-4.803</u> to calculate estimated trip generation.

CPC recommendation:

(A) <u>Development impact review</u>. A site plan must be submitted and approved in accordance with the requirements of Section <u>51A-4.803</u> before an application is made for a permit for work in this district if the estimated trip generation for all uses on the lot collectively is equal to or greater than <u>1,000</u> 6,000 trips per day or <u>100 trips per hour as calculated in the trip generation worksheet</u> approved by the director. and <u>500 trips per acre per day</u>. See Table 1 in Section <u>51A-4.803</u> to calculate estimated trip generation.

(d) General Office [GO-(A)] district.

. . .

(5) Off-street parking and loading.

(A) <u>In general</u>. No minimum for any lot with some portion within 2,640 feet of a light rail transit station. For any lot 2,640 feet or more from a light rail transit station, cConsult the use regulations (Division <u>51A-4.200</u>) for the specific off-street parking requirements for each use. Consult the off-street parking and loading regulations (Divisions <u>51A-4.300</u> et seq.) for information regarding off-street parking and loading generally.

. . .

(8) Additional provisions.

EDC recommendation

(A) <u>Development impact review</u>. A site plan must be submitted and approved in accordance with the requirements of Section <u>51A-4.803</u> before an application is made for a permit for work in this district if the estimated trip generation for all uses on the lot collectively is equal to or greater than 6,000 trips per day and 500 trips per acre per day. See Table 1 in Section <u>51A-4.803</u> to calculate estimated trip generation.

CPC recommendation:

(A) <u>Development impact review</u>. A site plan must be submitted and approved in accordance with the requirements of Section <u>51A-4.803</u> before an application is made for a permit for work in this district if the estimated trip generation for all uses on the lot collectively is equal to or greater than <u>1,000</u> 6,000 trips per day <u>or 100 trips per hour as calculated in the trip generation worksheet</u> approved by the director. and <u>500 trips per acre per day</u>. See Table 1 in Section <u>51A-4.803</u> to calculate estimated trip generation.

SEC. 51A-4.122. RETAIL DISTRICTS.

(a) <u>Neighborhood service [NS(A)] district</u>.

...

(5) <u>Off-street parking and loading. No minimum for any lot with some portion within 2,640 feet of a light rail transit station.</u> For any lot 2,640 feet or more from a light rail transit station, cConsult the use regulations (Division <u>51A-4.200</u>) for the specific off-street parking requirements for each use. Consult the off-street parking and loading regulations (Divisions <u>51A-4.300</u> et seq.) for information regarding off-street parking and loading generally.

•••

(8) Additional provisions.

EDC recommendation

(A) <u>Development impact review</u>. A site plan must be submitted and approved in accordance with the requirements of Section <u>51A-4.803</u> before an application is made for a permit for work in this district if the estimated trip generation for all uses on the lot collectively is equal to or greater than 6,000 trips per day and 500 trips per acre per day. See Table 1 in Section <u>51A-4.803</u> to calculate estimated trip generation.

CPC recommendation:

(A) <u>Development impact review</u>. A site plan must be submitted and approved in accordance with the requirements of Section <u>51A-4.803</u> before an application is made for a permit for work in this district if the estimated trip generation for all uses on the lot collectively is equal to or greater than <u>1,000</u> 6,000 trips per day or <u>100 trips per hour as calculated in the trip generation worksheet</u> approved by the director. and <u>500 trips per acre per day</u>. See Table 1 in Section <u>51A-4.803</u> to calculate estimated trip generation.

(b) Community retail (CR) district.

•••

(5) <u>Off-street parking and loading. No minimum for any lot with some portion within 2,640 feet of a light rail transit station.</u> For any lot 2,640 feet or more from a light rail transit station, cConsult the use regulations (Division <u>51A-4.200</u>) for the specific off-street parking requirements for each use. Consult the off-street parking and loading regulations (Divisions <u>51A-4.300</u> et seq.) for information regarding off-street parking and loading generally.

•••

(8) Additional provisions.

EDC recommendation

(A) <u>Development impact review</u>. A site plan must be submitted and approved in accordance with the requirements of Section <u>51A-4.803</u> before an application is made for a permit for work in this district if the estimated trip generation for all uses on the lot collectively is equal to or greater than 6,000 trips per day and 500 trips per acre per day. See Table 1 in Section <u>51A-4.803</u> to calculate estimated trip generation.

CPC recommendation:

(A) <u>Development impact review</u>. A site plan must be submitted and approved in accordance with the requirements of Section <u>51A-4.803</u> before an application is made for a permit for work in this district if the estimated trip generation for all uses on the lot collectively is equal to or greater than <u>1,000</u> 6,000 trips per day <u>or 100 trips per hour as calculated in the trip generation worksheet</u> approved by the director and <u>500 trips per acre per day</u>. See Table 1 in Section <u>51A-4.803</u> to calculate estimated trip generation.

(c) Regional retail (RR) district.

...

(5) <u>Off-street parking and loading. No minimum for any lot with some portion within 2,640 feet of a light rail transit station.</u> For any lot 2,640 feet or more from a light rail transit station, cConsult the use regulations (Division <u>51A-4.200</u>) for the specific off-street parking requirements for each use. Consult the off-street parking and loading regulations (Divisions <u>51A-4.300</u> et seq.) for information regarding off-street parking and loading generally.

• • •

(8) Additional provisions.

EDC recommendation

(A) <u>Development impact review</u>. A site plan must be submitted and approved in accordance with the requirements of Section <u>51A-4.803</u> before an application is made for a permit for work in this district if the estimated trip generation for all uses on the lot collectively is equal to or greater than 6,000 trips per day and 500 trips per acre per day. See Table 1 in Section <u>51A-4.803</u> to calculate estimated trip generation.

CPC recommendation:

(A) <u>Development impact review</u>. A site plan must be submitted and approved in accordance with the requirements of Section <u>51A-4.803</u> before an application is made for a permit for work in this district if the estimated trip generation for all uses on the lot collectively is equal to or greater than <u>1,000</u> 6,000 trips per day or <u>100 trips per hour as calculated in the trip generation worksheet</u> approved by the director and <u>500 trips per acre per day</u>. See Table 1 in Section <u>51A-4.803</u> to calculate estimated trip generation.

SEC. 51A-4.123. COMMERCIAL SERVICE AND INDUSTRIAL DISTRICTS.

(a) <u>Commercial service (CS) district</u>

• • •

(5) <u>Off-street parking and loading. No minimum for any lot with some portion within 2,640 feet of a light rail transit station</u>. For any lot 2,640 feet or more from a light rail transit station, cConsult the use regulations (Division <u>51A-4.200</u>) for the specific off-street parking requirements for each use. Consult the off-street parking and loading regulations (Divisions <u>51A-4.300</u> et seq.) for information regarding off-street parking and loading generally.

• • •

(8) Additional provisions.

EDC recommendation

(A) <u>Development impact review</u>. A site plan must be submitted and approved in accordance with the requirements of Section <u>51A-4.803</u> before an application is made for a permit for work in this district if the estimated trip generation for all uses on the lot collectively is equal to or greater than 6,000 trips per day and 500 trips per acre per day. See Table 1 in Section <u>51A-4.803</u> to calculate estimated trip generation.

CPC recommendation:

(A) <u>Development impact review</u>. A site plan must be submitted and approved in accordance with the requirements of Section <u>51A-4.803</u> before an application is made for a permit for work in this district if the estimated trip generation for all uses on the lot collectively is equal to or greater than <u>1,000</u> 6,000 trips per day or <u>100</u> trips per hour as calculated in the trip generation worksheet approved by the director and <u>500</u> trips per acre per day. See Table 1 in Section <u>51A-4.803</u> to calculate estimated trip generation.

(b) Light industrial (LI) district.

...

(5) <u>Off-street parking and loading. No minimum for any lot with some portion within 2,640 feet of a light rail transit station</u>. For any lot 2,640 feet or more from a light rail transit station, cConsult the use regulations (Division <u>51A-4.200</u>) for the specific off-street parking requirements for each use. Consult the off-street parking and loading regulations (Divisions <u>51A-4.300</u> et seq.) for information regarding off-street parking and loading generally.

• • •

(8) Additional provisions.

EDC recommendation

(A) <u>Development impact review</u>. A site plan must be submitted and approved in accordance with the requirements of Section <u>51A-4.803</u> before an application is made for a permit for work in this district if the estimated trip generation for all uses on the lot collectively is equal to or greater than 6,000 trips per day and 500 trips per acre per day. See Table 1 in Section <u>51A-4.803</u> to calculate estimated trip generation.

CPC recommendation:

(A) <u>Development impact review</u>. A site plan must be submitted and approved in accordance with the requirements of Section <u>51A-4.803</u> before an application is made for a permit for work in this district if the estimated trip generation for all uses on the lot collectively is equal to or greater than <u>1,000</u> 6,000 trips per day <u>or 100 trips per hour as calculated in the trip generation worksheet</u> approved by the director. and <u>500 trips per acre per day</u>. See Table 1 in Section <u>51A-4.803</u> to calculate estimated trip generation.

(c) Industrial/research (IR) district.

...

(5) <u>Off-street parking and loading. No minimum for any lot with some portion within 2,640 feet of a light rail transit station.</u> For any lot 2,640 feet or more from a light rail transit station, cConsult the use regulations (Division <u>51A-4.200</u>) for the specific off-street parking requirements for each use. Consult

the off-street parking and loading regulations (Divisions <u>51A-4.300</u> et seq.) for information regarding offstreet parking and loading generally.

• • •

(8) Additional provisions.

EDC recommendation

(A) <u>Development impact review</u>. A site plan must be submitted and approved in accordance with the requirements of Section <u>51A-4.803</u> before an application is made for a permit for work in this district if the estimated trip generation for all uses on the lot collectively is equal to or greater than 6,000 trips per day and 500 trips per acre per day. See Table 1 in Section <u>51A-4.803</u> to calculate estimated trip generation.

CPC recommendation:

(A) <u>Development impact review</u>. A site plan must be submitted and approved in accordance with the requirements of Section <u>51A-4.803</u> before an application is made for a permit for work in this district if the estimated trip generation for all uses on the lot collectively is equal to or greater than <u>1,000</u> 6,000 trips per day <u>or 100 trips per hour as calculated in the trip generation worksheet</u> approved by the director. and 500 trips per acre per day. See Table 1 in Section <u>51A-4.803</u> to calculate estimated trip generation.

(d) Industrial manufacturing (IM) district.

. . .

(5) <u>Off-street parking and loading. No minimum for any lot with some portion within 2,640 feet of a light rail transit station.</u> For any lot 2,640 feet or more from a light rail transit station, cConsult the use regulations (Division <u>51A-4.200</u>) for the specific off-street parking requirements for each use. Consult the off-street parking and loading regulations (Divisions <u>51A-4.300</u> et seq.) for information regarding off-street parking and loading generally.

• • •

(8) Additional provisions.

EDC recommendation

(A) <u>Development impact review</u>. A site plan must be submitted and approved in accordance with the requirements of Section <u>51A-4.803</u> before an application is made for a permit for work in this district if the estimated trip generation for all uses on the lot collectively is equal to or greater than 6,000 trips per day and 500 trips per acre per day. See Table 1 in Section <u>51A-4.803</u> to calculate estimated trip generation.

CPC recommendation:

(A) <u>Development impact review</u>. A site plan must be submitted and approved in accordance with the requirements of Section <u>51A-4.803</u> before an application is made for a permit for work in this district if the estimated trip generation for all uses on the lot collectively is equal to or greater than <u>1,000</u> 6,000 trips per day or <u>100 trips per hour as calculated in the trip generation worksheet</u> approved by the director. and <u>500 trips per acre per day</u>. See Table 1 in Section <u>51A-4.803</u> to calculate estimated trip generation.

SEC. 51A-4.124. CENTRAL AREA DISTRICTS.

(a) <u>CA-1(A) district.</u>

...

(5) Off-street parking and loading.

(A) <u>In general. No minimum off-street parking is required for any use in this district.</u> Consult the offstreet parking and loading regulations (Divisions <u>51A-4.300</u> et seq.) for information regarding offstreet parking and loading generally.

(B) <u>Special off-street parking provisions.</u>

(i) Except as provided in this section, for all uses except single-family and duplex, off-street parking is only required for a building built after June 26, 1967, or an addition to an existing building, at a ratio of one parking space for each 2,000 square feet of floor area.

(ii) Except as provided in this section, no parking is required for ground-floor retail and personal service uses except for the following:

(aa) Alcoholic beverage establishment operating as a bar, lounge, or tavern.

(bb) Commercial amusement (inside).

(iii) No parking is required for the first 5,000 square feet of ground-floor floor area for a restaurant without drive-in or drive-through service.

(iv) If there is a conflict, this paragraph controls over other off-street parking regulations in this chapter.

(CB) Special off-street loading provisions.

(i) In this district, off-street loading spaces must be provided in accordance with Section <u>51A-4.303</u>(a) for only new structures or additions to an existing structure.

(ii) In this district, once the required off-street loading has been established for a structure, no additional off-street loading is required if the use of the structure changes.

(iii) In this district, once an off-street loading space has been provided, the off-street loading space may not be reduced, eliminated, or made unusable in any manner during the life of the structure.

(iv) In this district, on-street loading spaces may satisfy the off-street loading space requirement subject to the following standards:

(aa) Any on-street loading spaces must be approved by the traffic engineer.

(bb) Required off-street loading spaces furnished on-street must be provided at curbside contiguous to the building site.

(cc) If no adjacent curb space is available due to traffic or transit needs, indented curb space may be provided if the required sidewalk width is maintained.

(dd) All required medium and large loading spaces must be provided off-street.

(ee) Structures meeting Subparagraphs (aa) through (dd) above and requiring seven or more off-street loading spaces may satisfy the off-street loading requirement as follows:

REQUIRED SPACES	MINIMUM OFF-STREET	NUMBER ON STREET
7	6	1
8	6	2
9	6	3
10 or more	60%	40%

(b) <u>CA-2(A) district.</u>

...

(5) Off-street parking and loading. No minimum off-street parking is required for any use in this district. In this district, for all uses except single family and duplex, off-street parking is only required for a building built after June 1, 1981, or an addition to an existing building, at a ratio of one parking space for each 2,000 square feet of floor area which exceeds 5,000 square feet. No off-street parking is required for a building with 5,000 square feet or less of floor area. If there is a conflict, this paragraph controls over other off-street parking regulations in this chapter. Consult the off-street parking and loading regulations (Divisions 51A-4.300 et seq.) for information regarding off-street parking and loading generally.

SEC. 51A-4.125. MIXED USE DISTRICTS.

• • •

(d) MU-1 and MU-1(SAH) districts.

• • •

(5) <u>Off-street parking and loading</u>. <u>No minimum for any lot with some portion within 2,640 feet of a light rail transit station</u>. For any lot 2,640 feet or more from a light rail transit station, cGonsult the use regulations (Division <u>51A-4.200</u>) for the specific off-street parking requirements for each use. Consult the off-street parking and loading regulations (Divisions <u>51A-4.300</u> et seq.) for information regarding off-street parking and loading generally.

•••

(8) Additional provisions.

EDC recommendation

(A) <u>Development impact review</u>. A site plan must be submitted and approved in accordance with the requirements of Section <u>51A-4.803</u> before an application is made for a permit for work in this district if the estimated trip generation for all uses on the lot collectively is equal to or greater than 6,000 trips per day and 500 trips per acre per day. See Table 1 in Section <u>51A-4.803</u> to calculate estimated trip generation.

CPC recommendation:

(A) <u>Development impact review</u>. A site plan must be submitted and approved in accordance with the requirements of Section <u>51A-4.803</u> before an application is made for a permit for work in this district if the estimated trip generation for all uses on the lot collectively is equal to or greater than <u>1,000</u> <u>6,000</u> trips per day <u>or 100 trips per hour as calculated in the trip generation worksheet</u>

<u>approved by the director</u> and 500 trips per acre per day. See Table 1 in Section <u>51A-4.803</u> to calculate estimated trip generation.

(e) MU-2 and MU-2(SAH) districts.

•••

(5) <u>Off-street parking and loading</u>. <u>No minimum for any lot with some portion within 2,640 feet of a light rail transit station</u>. For any lot 2,640 feet or more from a light rail transit station, cConsult the use regulations (Division <u>51A-4.200</u>) for the specific off-street parking requirements for each use. Consult the off-street parking and loading regulations (Divisions <u>51A-4.300</u> et seq.) for information regarding off-street parking and loading generally.

• • •

(8) Additional provisions.

EDC recommendation

(A) <u>Development impact review</u>. A site plan must be submitted and approved in accordance with the requirements of Section <u>51A-4.803</u> before an application is made for a permit for work in this district if the estimated trip generation for all uses on the lot collectively is equal to or greater than 6,000 trips per day and 500 trips per acre per day. See Table 1 in Section <u>51A-4.803</u> to calculate estimated trip generation.

CPC recommendation:

(A) <u>Development impact review</u>. A site plan must be submitted and approved in accordance with the requirements of Section <u>51A-4.803</u> before an application is made for a permit for work in this district if the estimated trip generation for all uses on the lot collectively is equal to or greater than <u>1,000</u> 6,000 trips per day <u>or 100 trips per hour as calculated in the trip generation worksheet</u> approved by the director. and 500 trips per acre per day. See Table 1 in Section <u>51A-4.803</u> to calculate estimated trip generation.

(f) MU-3 and MU-3(SAH) districts.

...

(5) <u>Off-street parking and loading</u>. <u>No minimum for any lot with some portion within 2,640 feet of a light rail transit station</u>. For any lot 2,640 feet or more from a light rail transit station, cConsult the use regulations (Division <u>51A-4.200</u>) for the specific off-street parking requirements for each use. Consult the off-street parking and loading regulations (Divisions <u>51A-4.300</u> et seq.) for information regarding off-street parking and loading generally.

•••

(8) Additional provisions.

EDC recommendation

(A) <u>Development impact review</u>. A site plan must be submitted and approved in accordance with the requirements of Section <u>51A-4.803</u> before an application is made for a permit for work in this district if the estimated trip generation for all uses on the lot collectively is equal to or greater than 6,000 trips per day and 500 trips per acre per day. See Table 1 in Section <u>51A-4.803</u> to calculate estimated trip generation.

CPC recommendation:

(A) <u>Development impact review</u>. A site plan must be submitted and approved in accordance with the requirements of Section <u>51A-4.803</u> before an application is made for a permit for work in this district if the estimated trip generation for all uses on the lot collectively is equal to or greater than <u>1,000</u> 6,000 trips per day <u>or 100 trips per hour as calculated in the trip generation worksheet</u> approved by the director. and 500 trips per acre per day. See Table 1 in Section <u>51A-4.803</u> to calculate estimated trip generation.

SEC. 51A-4.126. MULTIPLE COMMERCIAL DISTRICTS.

• • •

(d) <u>MC-1 district</u>.

...

(5) <u>Off-street parking and loading</u>. <u>No minimum for any lot with some portion within 2,640 feet of a light rail transit station</u>. For any lot 2,640 feet or more from a light rail transit station, cGonsult the use regulations (Division <u>51A-4.200</u>) for the specific off-street parking requirements for each use. Consult the off-street parking and loading regulations (Divisions <u>51A-4.300</u> et seq.) for information regarding off-street parking and loading generally.

•••

(8) Additional provisions.

EDC recommendation

(A) <u>Development impact review</u>. A site plan must be submitted and approved in accordance with the requirements of Section <u>51A-4.803</u> before an application is made for a permit for work in this district if the estimated trip generation for all uses on the lot collectively is equal to or greater than 6,000 trips per day and 500 trips per acre per day. See Table 1 in Section <u>51A-4.803</u> to calculate estimated trip generation.

CPC recommendation:

(A) <u>Development impact review</u>. A site plan must be submitted and approved in accordance with the requirements of Section <u>51A-4.803</u> before an application is made for a permit for work in this district if the estimated trip generation for all uses on the lot collectively is equal to or greater than <u>1,000</u> 6,000 trips per day or <u>100</u> trips per hour as calculated in the trip generation worksheet approved by the director. and <u>500</u> trips per acre per day. See Table 1 in Section <u>51A-4.803</u> to calculate estimated trip generation.

(e) MC-2 district.

...

(5) <u>Off-street parking and loading</u>. <u>No minimum for any lot with some portion within 2,640 feet of a light rail transit station</u>. For any lot 2,640 feet or more from a light rail transit station, cConsult the use regulations (Division <u>51A-4.200</u>) for the specific off-street parking requirements for each use. Consult the off-street parking and loading regulations (Divisions <u>51A-4.300</u> et seq.) for information regarding off-street parking and loading generally.

• • •

(8) Additional provisions.

EDC recommendation

(A) <u>Development impact review</u>. A site plan must be submitted and approved in accordance with the requirements of Section <u>51A-4.803</u> before an application is made for a permit for work in this district if the estimated trip generation for all uses on the lot collectively is equal to or greater than 6,000 trips per day and 500 trips per acre per day. See Table 1 in Section <u>51A-4.803</u> to calculate estimated trip generation.

CPC recommendation:

(A) <u>Development impact review</u>. A site plan must be submitted and approved in accordance with the requirements of Section <u>51A-4.803</u> before an application is made for a permit for work in this district if the estimated trip generation for all uses on the lot collectively is equal to or greater than <u>1,000</u> 6,000 trips per day or <u>100 trips per hour as calculated in the trip generation worksheet</u> approved by the director. and <u>500 trips per acre per day</u>. See Table 1 in Section <u>51A-4.803</u> to calculate estimated trip generation.

(f) MC-3 and MC-4 districts.

. . .

(5) <u>Off-street parking and loading</u>. <u>No minimum for any lot with some portion within 2,640 feet of a light rail transit station</u>. For any lot 2,640 feet or more from a light rail transit station, cConsult the use regulations (Division <u>51A-4.200</u>) for the specific off-street parking requirements for each use. Consult the off-street parking and loading regulations (Divisions <u>51A-4.300</u> et seq.) for information regarding off-street parking and loading generally.

• • •

(8) Additional provisions.

EDC recommendation

(A) <u>Development impact review</u>. A site plan must be submitted and approved in accordance with the requirements of Section <u>51A-4.803</u> before an application is made for a permit for work in this district if the estimated trip generation for all uses on the lot collectively is equal to or greater than 6,000 trips per day and 500 trips per acre per day. See Table 1 in Section <u>51A-4.803</u> to calculate estimated trip generation.

CPC recommendation:

(A) <u>Development impact review</u>. A site plan must be submitted and approved in accordance with the requirements of Section <u>51A-4.803</u> before an application is made for a permit for work in this district if the estimated trip generation for all uses on the lot collectively is equal to or greater than <u>1,000</u> 6,000 trips per day <u>or 100 trips per hour as calculated in the trip generation worksheet</u> approved by the director. and <u>500 trips per acre per day</u>. See Table 1 in Section <u>51A-4.803</u> to calculate estimated trip generation.

SEC. 51A-4.127. URBAN CORRIDOR DISTRICTS.

(a) <u>In general</u>. A minimum of two land uses must be developed on a lot in an urban corridor district, with one use being residential use above street level. Density bonuses are awarded to lots that have parking structures. Parking requirements are reduced for lots that have linkages to transit and have a high level of pedestrian amenities. There are three types of urban corridor districts, differing principally in their density

and height allowances: UC-1, UC-2, and UC-3. The urban corridor district regulations apply to all frontages of the lot, except where otherwise specified.

• • •

(c) UC districts.

• • •

(5) <u>Off-street parking and loading</u>. <u>No minimum for any lot with some portion within 2,640 feet of a light rail transit station</u>. For any lot 2,640 feet or more from a light rail transit station, cConsult the use regulations (Division <u>51A-4.200</u>) for the specific off-street parking requirements for each use. Consult the off-street parking and loading regulations (Divisions <u>51A-4.300</u> et seq.) for information regarding off-street parking and loading generally.

(A) <u>Multifamily use parking requirements</u>. One parking space is required per 500 square feet of multifamily dwelling unit floor area on the lot, up to a maximum of two parking spaces per dwelling unit.

(B) <u>Parking reductions</u>. A lot located within 500 feet of a bus stop on a DART bus route, or a shuttle bus route connecting to a DART light rail station, with a minimum headway, i.e. the scheduled time interval between the arrival of successive same route buses, trains, or other vehicles used for public transportation at a passenger stop, of 10 minutes during peak hours and 30 minutes during non-peak hours as these times are set by DART, shall be granted reductions of four percent of total parking requirements for each additional pedestrian amenity type provided in excess of the minimum amenities required [See Subsection (c)(8)(D) for pedestrian amenities rules], up to a maximum 20 percent reduction. If parking reduction is sought, bicycle parking must be provided as an amenity type. The additional pedestrian pathways from building entrances on the lot to transit stops. These parking reductions do not apply to uses that already have parking exemptions based on delta theory. *[See Subsection <u>51A-4.704</u>(b)(4)(A) for delta theory parking regulations.]*

(C) <u>On-street parallel parking</u>. On-street parallel parking spaces adjacent to the lot provided on community collectors or four lane arterials count toward off-street parking requirements. Notwithstanding the foregoing, nothing in this section shall abrogate the authority granted to the city's traffic engineer by <u>Chapter 28</u> of the Dallas City Code to regulate traffic, including parking, on public streets.

(D) <u>Shared parking</u>. Shared parking is required for all nonresidential uses on the lot. The utilization rates in the following table provide the basis for calculation of parking spaces required with shared parking. The adjusted standard off street parking requirement for the development is the largest of the five "time of day" column sums.

Shared Parking Table (for calculating adjusted standard parking requirement)					
Use Category	Morning	Noon	Afternoon	Late Afternoon	Evening
Residential uses	80%	60%	60%	70%	100%
Office-related uses	100%	80%	100%	85%	35%
Retail related uses	60%	75%	70%	65%	70%
Bar and restaurant uses	20%	100%	30%	30%	100%
All other uses	100%	100%	100%	100%	100%

DIVISION 51A-4.200. Use Regulations.

SEC. 51A-4.201. AGRICULTURAL USES.

(1) Animal production.

. . .

- (C) Required off-street parking: None. Two spaces.
- (D) Required off-street loading: None.
- (2) Commercial stable.
- ...
 - (C) Required off-street parking: None. One space for each two stalls.
 - (D) Required off-street loading: None.
- (3) <u>Crop production</u>.

. . .

(C) Required off-street parking: <u>None.</u> Except as otherwise provided in this subparagraph, off-street parking is not required. For an urban garden in non-residential districts that allows on-site sales, one off-street parking space is required for every 200 square feet of sales area with a minimum two off-street parking spaces provided.

(D) Required off-street loading: None.

SEC. 51A-4.202. COMMERCIAL AND BUSINESS SERVICE USES.

- (1) Building repair and maintenance shop.
- • •
- (C) Required off-street parking:

(i) Except otherwise provided below, none.

EDC recommendation:

(ii) One space per 300 500 square feet of floor area only when contiguous to a property containing a single-family use and within a single family zoning district. However, no minimum parking is required When located within a structure designated as a Recorded Texas Historic Landmark, State Antiquities Landmark, National Historic Landmark, local historic landmark, or local historic district.

CPC recommendation:

(ii) One space per <u>300</u> <u>500</u> square feet of floor area <u>only when contiguous to a property containing</u> <u>a single-family use</u>. However, no minimum parking is required When located within a structure designated as a Recorded Texas Historic Landmark, State Antiquities Landmark, National Historic Landmark, local historic landmark, or local historic district.

Staff recommendation:

(ii) One space per 300 500 square feet of floor area only when contiguous to a property containing a single-family use. However, no minimum parking is required When located within a structure designated as a Recorded Texas Historic Landmark, State Antiquities Landmark, National Historic Landmark, local historic landmark, or local historic district. (D) Required off-street loading:

SQUARE FEET OF FLOOR AREA IN STRUCTURE	TOTAL REQUIRED SPACES OR BERTHS
0 to 10,000	NONE
10,000 to 50,000	1
50,000 to 100,000	2
Each additional 100,000 or fraction thereof	1 additional

(2) Bus or rail transit vehicle maintenance or storage facility.

• • •

(C) Required off-street parking:

(i) Except otherwise provided below, none.

EDC recommendation:

(ii) One space per 500 square feet of floor area only when contiguous to a property containing a single-family use and within a single family zoning district. However, no minimum parking is required When located within a structure designated as a Recorded Texas Historic Landmark, State Antiquities Landmark, National Historic Landmark, local historic landmark, or local historic district.

CPC recommendation:

(ii) One space per 500 square feet of floor area only when contiguous to a property containing a single-family use. However, no minimum parking is required When located within a structure designated as a Recorded Texas Historic Landmark, State Antiquities Landmark, National Historic Landmark, local historic landmark, or local historic district.

Staff recommendation:

(ii) One space per 500 square feet of floor area only when contiguous to a property containing a single-family use. However, no minimum parking is required When located within a structure designated as a Recorded Texas Historic Landmark, State Antiquities Landmark, National Historic Landmark, local historic landmark, or local historic district.

(D) Required off-street loading:

SQUARE FEET OF FLOOR AREA IN STRUCTURE	TOTAL REQUIRED SPACES OR BERTHS
0 to 10,000	NONE
10,000 to 50,000	1
50,000 to 100,000	2

Each additional 100,000 or fraction thereof	1 additional

(E) Vehicles being displayed, sold, serviced, or repaired must be parked on site.

(3) <u>Catering service</u>.

• • •

(C) Required off-street parking:

(i) Except otherwise provided below, none.

(ii) One space per 200 square feet of floor area when located in an MD-1 Modified Delta Overlay, in existence on 2025 [at passing of this ordinance.

EDC recommendation:

(ii) One space per 200 500 square feet of floor area only when contiguous to a property containing a single-family use and within a single family zoning district. However, no minimum parking is required When located within a structure designated as a Recorded Texas Historic Landmark, State Antiquities Landmark, National Historic Landmark, local historic landmark, or local historic district.

CPC recommendation:

(iii) One space per-200 500 square feet of floor area is required only when contiguous to a property containing a single-family use. However, no minimum parking is required When located within a structure designated as a Recorded Texas Historic Landmark, State Antiquities Landmark, National Historic Landmark, local historic landmark, or local historic district.

Staff recommendation:

(iii) One space per 200 500 square feet of floor area is required only when contiguous to a property containing a single family use. However, no minimum parking is required When located within a structure designated as a Recorded Texas Historic Landmark, State Antiquities Landmark, National Historic Landmark, local historic landmark, or local historic district.

(D) Required off-street loading:

SQUARE FEET OF FLOOR AREA IN STRUCTURE	TOTAL REQUIRED SPACES OR BERTHS
0 to 50,000	1
50,000 to 100,000	2
50,000 to 100,000	1 additional
Each additional 100,000 or fraction thereof	1 additional

(4) Commercial cleaning or laundry plant.

• • •

(C) Required off-street parking:

(i) Except otherwise provided below, none.

EDC recommendation:

(ii) One space per 300 500 square feet of floor area only when contiguous to a property containing a single-family use and within a single family zoning district. However, no minimum parking is required When located within a structure designated as a Recorded Texas Historic Landmark, State Antiguities Landmark, National Historic Landmark, local historic landmark, or local historic district.

CPC recommendation:

(ii) One space per <u>300</u> <u>500</u> square feet of floor area is required only when contiguous to a property containing a single-family use. However, no minimum parking is required When located within a structure designated as a Recorded Texas Historic Landmark, State Antiquities Landmark, National Historic Landmark, local historic landmark, or local historic district.

Staff recommendation:

(ii) One space per 300 500 square feet of floor area is required only when contiguous to a property containing a single-family use. However, no minimum parking is required When located within a structure designated as a Recorded Texas Historic Landmark, State Antiquities Landmark, National Historic Landmark, local historic landmark, or local historic district.

(D) Required off-street loading:

SQUARE FEET OF FLOOR AREA IN STRUCTURE	TOTAL REQUIRED SPACES OR BERTHS
0 to 50,000	1
50,000 to 100,000	2
Each additional 100,000 or fraction thereof	1 additional

(5) <u>Custom business services</u>.

• • •

(C) Required off-street parking:

(i) Except otherwise provided below, none.

EDC recommendation:

(ii) One space per 300 500 square feet of floor area only when contiguous to a property containing a single-family use and within a single family zoning district. However, no minimum parking is required When located within a structure designated as a Recorded Texas Historic Landmark, State Antiquities Landmark, National Historic Landmark, local historic landmark, or local historic district.

CPC recommendation:

(ii) One space per 300 <u>500</u> square feet of floor area; with a minimum of five spaces is required. only when contiguous to a property containing a single-family use. However, no minimum parking is required When located within a structure designated as a Recorded Texas Historic Landmark, State Antiquities Landmark, National Historic Landmark, local historic landmark, or local historic district.

Staff recommendation:

(iii) One space per 300 500 square feet of floor area; with a minimum of five spaces is required. only when contiguous to a property containing a single-family use. However, no minimum parking is required When located within a structure designated as a Recorded Texas Historic Landmark, State Antiquities Landmark, National Historic Landmark, local historic landmark, or local historic district.

(D) Required off-street loading:

SQUARE FEET OF FLOOR AREA IN STRUCTURE	TOTAL REQUIRED SPACES OR BERTHS
0 to 10,000	NONE
10,000 to 50,000	1
50,000 to 100,000	2
Each additional 100,000 or fraction thereof	1 additional

(6) Custom woodworking, furniture construction, or repair.

- • •
- (C) Required off-street parking:

(i) Except otherwise provided below, none.

EDC recommendation:

(ii) One space per 500 square feet of floor area only when contiguous to a property containing a single-family use and within a single family zoning district. However, no minimum parking is required When located within a structure designated as a Recorded Texas Historic Landmark, State Antiquities Landmark, National Historic Landmark, local historic landmark, or local historic district.

CPC recommendation:

(ii) One space per 500 square feet of floor area; with a minimum of two spaces is required only when contiguous to a property containing a single-family use. However, no minimum parking is required When located within a structure designated as a Recorded Texas Historic Landmark, State Antiquities Landmark, National Historic Landmark, local historic landmark, or local historic district.

Saff recommendation:

(iii) One space per 500 square feet of floor area; with a minimum of two spaces is required_only when contiguous to a property containing a single-family use. However, no minimum parking is required When located within a structure designated as a Recorded Texas Historic Landmark, State Antiquities Landmark, National Historic Landmark, local historic landmark, or local historic district.

(D) Required off-street loading:

SQUARE FEET OF FLOOR AREA IN STRUCTURE	TOTAL REQUIRED SPACES OR BERTHS
0 to 10,000	NONE
10,000 to 50,000	1
50,000 to 100,000	2
Each additional 100,000 or fraction thereof	1 additional

(7) Electronics service center.

• • •

(C) Required off-street parking:

(i) Except otherwise provided below, none.

EDC recommendation:

(ii) One space per 300 square feet of floor area when located in an MD-1 Modified Delta Overlay, in existence on 2025 [at passing of this ordinance].

(iii) One space per 300 500 square feet of floor area is required only when contiguous to a property containing a single-family use and within a single family zoning district. However, no minimum parking is required When located within a structure designated as a Recorded Texas Historic Landmark, State Antiquities Landmark, National Historic Landmark, local historic landmark, or local historic district.

CPC recommendation:

(ii) One space per 300 square feet of floor area when located in an MD-1 Modified Delta Overlay, in existence on 2025 [at passing of this ordinance].

(iii) One space per 300 500 square feet of floor area is required only when contiguous to a property containing a single-family use. However, no minimum parking is required When located within a structure designated as a Recorded Texas Historic Landmark, State Antiquities Landmark, National Historic Landmark, local historic landmark, or local historic district.

Saff recommendation:

(ii) One space per 300 square feet of floor area when located in an MD-1 Modified Delta Overlay, in existence on 2025 [at passing of this ordinance.

(iii) One space per 300 500 square feet of floor area is required only when contiguous to a property containing a single-family use. However, no minimum parking is required When located within a structure designated as a Recorded Texas Historic Landmark, State Antiquities Landmark, National Historic Landmark, local historic landmark, or local historic district.

(D) Required off-street loading:

SQUARE FEET OF FLOOR AREA IN STRUCTURE	TOTAL REQUIRED SPACES OR BERTHS
0 to 10,000	NONE
10,000 to 50,000	1
50,000 to 100,000	2
Each additional 100,000 or fraction thereof	1 additional

(8) Job or lithographic printing.

• • •

(C) Required off-street parking:

(i) Except otherwise provided below, none.

EDC recommendation:

(ii) One space per 600 square feet of floor area_only when contiguous to a property containing a single-family use and within a single family zoning district. However, no minimum parking is required When located within a structure designated as a Recorded Texas Historic Landmark, State Antiquities Landmark, National Historic Landmark, local historic landmark, or local historic district.

CPC recommendation:

(ii) One space per 600 square feet of floor area is required only when contiguous to a property containing a single-family use. However, no minimum parking is required When located within a structure designated as a Recorded Texas Historic Landmark, State Antiquities Landmark, National Historic Landmark, local historic landmark, or local historic district.

Saff recommendation:

(ii) One space per 600 square feet of floor area is required only when contiguous to a property containing a single-family use. However, no minimum parking is required When located within a structure designated as a Recorded Texas Historic Landmark, State Antiquities Landmark, National Historic Landmark, local historic landmark, or local historic district.

(D) Required off-street loading:

SQUARE FEET OF FLOOR AREA IN STRUCTURE	TOTAL REQUIRED SPACES OR BERTHS
0 to 50,000	1
50,000 to 100,000	2
Each additional 100,000 or fraction thereof	1 additional

(8.1) Labor hall.

• • •

(C) Required off-street parking:

(i) Except otherwise provided below, none.

EDC recommendation:

(ii) One space per 500 square feet of floor area only when contiguous to a property containing a single-family use and within a single family zoning district. However, no minimum parking is required When located within a structure designated as a Recorded Texas Historic Landmark, State Antiquities Landmark, National Historic Landmark, local historic landmark, or local historic district.

CPC recommendation:

(ii) One space per 500 square feet of floor area is required only when contiguous to a property containing a single-family use. However, no minimum parking is required When located within a structure designated as a Recorded Texas Historic Landmark, State Antiquities Landmark, National Historic Landmark, local historic landmark, or local historic district.

Saff recommendation:

(ii) One space per 500 square feet of floor area is required only when contiguous to a property containing a single-family use. However, no minimum parking is required When located within a structure designated as a Recorded Texas Historic Landmark, State Antiquities Landmark, National Historic Landmark, local historic landmark, or local historic district.

(D) Required off-street loading:

SQUARE FEET OF FLOOR AREA IN STRUCTURE	TOTAL REQUIRED SPACES OR BERTHS
0,000 to 50,000	NONE
50,000 to 150,000	1
Each additional 100,000 or fraction thereof	1 additional

(9) <u>Machine or welding shop</u>.

• • •

(C) Required off-street parking:

(i) Except otherwise provided below, none.

EDC recommendation:

(ii) One space per 500 square feet of floor area only when contiguous to a property containing a single-family use and within a single family zoning district. However, no minimum parking is required When located within a structure designated as a Recorded Texas Historic Landmark, State Antiquities Landmark, National Historic Landmark, local historic landmark, or local historic district.

CPC recommendation:

(ii) One space per 500 square feet of floor area is required only when contiguous to a property containing a single-family use. However, no minimum parking is required When located within a structure designated as a Recorded Texas Historic Landmark, State Antiquities Landmark, National Historic Landmark, local historic landmark, or local historic district.

Saff recommendation:

-(ii) One space per 500 square feet of floor area is required only when contiguous to a property containing a single-family use. However, no minimum parking is required When located within a structure designated as a Recorded Texas Historic Landmark, State Antiquities Landmark, National Historic Landmark, local historic landmark, or local historic district.

(D) Required off-street loading:

SQUARE FEET OF FLOOR AREA IN STRUCTURE	TOTAL REQUIRED SPACES OR BERTHS
0 to 10,000	NONE
10,000 to 50,000	1
50,000 to 100,000	2
Each additional 100,000 or fraction thereof	1 additional

- (10) Machinery, heavy equipment, or truck sales and service.
 - (A) Definition: A facility for the display, sale, and service of machinery, heavy equipment, or trucks.
 - (B) Districts permitted: By right in RR, CS, and industrial districts. RAR required in RR, CS, and industrial districts.
 - (C) Required off-street parking:

(i) Except otherwise provided below, none.

EDC recommendation:

(ii) One space per 1,000 square feet of floor area only when contiguous to a property containing a single-family use and within a single family zoning district. However, no minimum parking is required When located within a structure designated as a Recorded Texas Historic Landmark, State Antiquities Landmark, National Historic Landmark, local historic landmark, or local historic district.

CPC recommendation:

(ii) One space per 1,000 square feet of sales area (whether inside or outside) is required only when contiguous to a property containing a single-family use. However, no minimum parking is required When located within a structure designated as a Recorded Texas Historic Landmark, State Antiquities Landmark, National Historic Landmark, local historic landmark, or local historic district.

Saff recommendation:

(ii) One space per 1,000 square feet of sales area (whether inside or outside) is required only when contiguous to a property containing a single-family use. However, no minimum parking is required

When located within a structure designated as a Recorded Texas Historic Landmark, State Antiquities Landmark, National Historic Landmark, local historic landmark, or local historic district.

(D) Required off-street loading:

SQUARE FEET OF FLOOR AREA IN STRUCTURE	TOTAL REQUIRED SPACES OR BERTHS
0 to 10,000	NONE
10,000 to 50,000	1
50,000 to 100,000	2
Each additional 100,000 or fraction thereof	1 additional

(E) Vehicles being displayed, sold, serviced, or repaired must be parked on site.

(11) Medical or scientific laboratory.

...

(C) Required off-street parking:

(i) Except otherwise provided below, none.

EDC recommendation:

(ii) One space per 300 500 square feet of floor area only when contiguous to a property containing a single-family use and within a single family zoning district. However, no minimum parking is required When located within a structure designated as a Recorded Texas Historic Landmark, State Antiquities Landmark, National Historic Landmark, local historic landmark, or local historic district.

CPC recommendation:

(ii) One space per 300 500 square feet of floor area is required only when contiguous to a property containing a single-family use. However, no minimum parking is required When located within a structure designated as a Recorded Texas Historic Landmark, State Antiquities Landmark, National Historic Landmark, local historic landmark, or local historic district.

Saff recommendation:

(ii) One space per 300 500 square feet of floor area is required only when contiguous to a property containing a single family use. However, no minimum parking is required When located within a structure designated as a Recorded Texas Historic Landmark, State Antiquities Landmark, National Historic Landmark, local historic landmark, or local historic district.

(D) Required off-street loading:

SQUARE FEET OF FLOOR AREA IN STRUCTURE	TOTAL REQUIRED SPACES OR BERTHS
0 to 10,000	NONE
10,000 to 50,000	1
50,000 to 100,000	2
Each additional 100,000 or fraction thereof	1 additional

(12) Technical school.

...

(C) Required off-street parking:

(i) Except otherwise provided below, none.

EDC recommendation:

(ii) One space per 25 500 square feet of classroom floor area only when contiguous to a property containing a single-family use and within a single family zoning district. However, no minimum parking is required When located within a structure designated as a Recorded Texas Historic Landmark, State Antiquities Landmark, National Historic Landmark, local historic landmark, or local historic district.

CPC recommendation:

(ii) One space per 25 500 square feet of classroom floor area only when contiguous to a property containing a single-family use. Any personal service uses accessory to a technical school must be parked to the personal service use parking requirement. However, no minimum parking is required When located within a structure designated as a Recorded Texas Historic Landmark, State Antiquities Landmark, National Historic Landmark, local historic landmark, or local historic district.

Saff recommendation:

(ii) One space per 25 500 square feet of classroom floor area only when contiguous to a property containing a single-family use. Any personal service uses accessory to a technical school must be parked to the personal service use parking requirement. However, no minimum parking is required When located within a structure designated as a Recorded Texas Historic Landmark, State Antiquities Landmark, National Historic Landmark, local historic landmark, or local historic district.

(D) Required off-street loading:

SQUARE FEET OF FLOOR AREA IN STRUCTURE	TOTAL REQUIRED SPACES OR BERTHS
0 to 10,000	NONE
10,000 to 50,000	1
50,000 to 100,000	2
Each additional 100,000 or fraction thereof	1 additional

(13) <u>Tool or equipment rental</u>.

...

- (C) Required off-street parking:
- (i) Except otherwise provided below, none.

EDC recommendation:

(ii) One space per 200 500 square feet of floor area only when contiguous to a property containing a single-family use and within a single family zoning district. However, no minimum parking is required When located within a structure designated as a Recorded Texas Historic Landmark, State Antiguities Landmark, National Historic Landmark, local historic landmark, or local historic district.

CPC recommendation:

(ii) One space per 200 500 square feet of floor area is required only when contiguous to a property containing a single-family use. However, no minimum parking is required When located within a structure designated as a Recorded Texas Historic Landmark, State Antiquities Landmark, National Historic Landmark, local historic landmark, or local historic district.

Staff recommendation:

(ii) One space per 200 500 square feet of floor area is required only when contiguous to a property containing a single-family use. However, no minimum parking is required When located within a structure designated as a Recorded Texas Historic Landmark, State Antiquities Landmark, National Historic Landmark, local historic landmark, or local historic district.

(D) Required off-street loading:

SQUARE FEET OF FLOOR AREA IN STRUCTURE	TOTAL REQUIRED SPACES OR BERTHS
0 to 50,000	1
50,000 to 100,000	2
Each additional 100,000 or fraction thereof	1 additional

(14) Vehicle or engine repair or maintenance.

(A) Definition: A facility for the repair, maintenance, or restoration of motor vehicles, motor vehicle engines, electrical motors, or other similar items.

- (B) Districts permitted: By right in RR, CS, industrial, and central area districts. RAR required in RR, CS, and IM districts. DIR required in central area districts.
- (C) Required off-street parking:

(i) Except otherwise provided below, none.

EDC recommendation:

(ii) One space per 500 square feet of floor area only when contiguous to a property containing a single-family use and within a single family zoning district. However, no minimum parking is required When located within a structure designated as a Recorded Texas Historic Landmark, State Antiquities Landmark, National Historic Landmark, local historic landmark, or local historic district.

CPC recommendation:

(ii) One space per 500 square feet of floor area; with a minimum of five spaces is required only when contiguous to a property containing a single-family use. However, no minimum parking is required When located within a structure designated as a Recorded Texas Historic Landmark, State

Antiquities Landmark, National Historic Landmark, local historic landmark, or local historic district. Parking spaces that are used to repair vehicles and located in a structure are not counted in determining the required parking.

Staff recommendation:

(ii) One space per 500 square feet of floor area; with a minimum of five spaces is required only when contiguous to a property containing a single-family use. However, no minimum parking is required When located within a structure designated as a Recorded Texas Historic Landmark, State Antiquities Landmark, National Historic Landmark, local historic landmark, or local historic district. Parking spaces that are used to repair vehicles and located in a structure are not counted in determining the required parking.

(D) Required off-street loading:

SQUARE FEET OF FLOOR AREA IN STRUCTURE	TOTAL REQUIRED SPACES OR BERTHS
0 to 50,000	1
50,000 to 100,000	2
Each additional 100,000 or fraction thereof	1 additional

(E) Vehicles being displayed, sold, serviced, or repaired must be parked on site.

SEC. 51A-4.203. INDUSTRIAL USES.

• • •

- (b) Specific uses.
 - (0) Alcoholic beverage manufacturing.
 - ...
- (C) Required off-street parking:

CPC recommendation:

(i) One space per 200 100 square feet of floor area used for retail sales and seating. No parking is required for floor area not used for retail sales and seating.

(ii) An alcoholic beverage manufacturing use is required to provide the following minimum parking amounts when contiguous to a property containing a single-family use:

- (i) Except as otherwise provided, one space per 600 square feet of floor area.
- (ii) One space per 1,000 square feet of floor area used for storage.
- (iii) One space per 200 100 square feet of floor area used for retail sales and seating.

(iii) However, no minimum parking is required When located within a structure designated as a Recorded Texas Historic Landmark, State Antiquities Landmark, National Historic Landmark, local historic landmark, or local historic district.

Staff recommendation:

(i) None.

(i) One space per 200 100 square feet of floor area used for retail sales and seating. No parking is required for floor area not used for retail sales and seating.

(ii) An alcoholic beverage manufacturing use is required to provide the following minimum parking amounts when contiguous to a property containing a single family use:

(i) Except as otherwise provided, one space per 600 square feet of floor area.

(ii) One space per 1,000 square feet of floor area used for storage.

(iii) One space per 200 100 square feet of floor area used for retail sales and seating.

(iii) However, no minimum parking is required When located within a structure designated as a Recorded Texas Historic Landmark, State Antiquities Landmark, National Historic Landmark, local historic landmark, or local historic district.

(D) Required off-street loading:

SQUARE FEET OF MANUFACTURING OR STORAGE FLOOR AREA	TOTAL REQUIRED SPACES OR BERTHS
10,000 to 50,000	1
50,000 to 100,000	2
Each additional 100,000 or fraction thereof	1 additional

(1) Industrial (inside).

• • •

(C) Required off-street parking:

(i) Except otherwise provided below, none.

CPC recommendation:

(ii) One space per 600 square feet of floor area is required only when contiguous to a property containing a single-family use. However, no minimum parking is required When located within a structure designated as a Recorded Texas Historic Landmark, State Antiquities Landmark, National Historic Landmark, local historic landmark, or local historic district.

Staff recommendation:

(ii) One space per 600 square feet of floor area is required only when contiguous to a property containing a single-family use. However, no minimum parking is required When located within a structure designated as a Recorded Texas Historic Landmark, State Antiquities Landmark, National Historic Landmark, local historic landmark, or local historic district.

(D) Required off-street loading:

SQUARE FEET OF FLOOR AREA IN STRUCTURE	TOTAL REQUIRED SPACES OR BERTHS
0 to 50,000	1
50,000 to 100,000	2

Each additional 100,000 or fraction thereof 1 addi	itional
--	---------

(1.1) Industrial (inside) for light manufacturing.

• • •

(C) Required off-street parking:

(i) Except otherwise provided below, none.

EDC recommendation:

(ii) One space per 600 square feet of floor area only when contiguous to a property containing a single-family use and within a single family zoning district. However, no minimum parking is required When located within a structure designated as a Recorded Texas Historic Landmark, State Antiquities Landmark, National Historic Landmark, local historic landmark, or local historic district.

CPC recommendation:

(ii) One space per 600 square feet of floor area is required only when contiguous to a property containing a single-family use. However, no minimum parking is required When located within a structure designated as a Recorded Texas Historic Landmark, State Antiquities Landmark, National Historic Landmark, local historic landmark, or local historic district.

Staff recommendation:

(ii) One space per 600 square feet of floor area is required only when contiguous to a property containing a single-family use. However, no minimum parking is required When located within a structure designated as a Recorded Texas Historic Landmark, State Antiquities Landmark, National Historic Landmark, local historic landmark, or local historic district.

(D) Required off-street loading:

SQUARE FEET OF FLOOR AREA IN STRUCTURE	TOTAL REQUIRED SPACES OR BERTHS
0 to 50,000	1
50,000 to 100,000	2
Each additional 100,000 or fraction thereof	1 additional

(2) Industrial (outside).

. . .

(C) Required off-street parking:

(i) Except otherwise provided below, none.

EDC recommendation:

(ii) One space per 600 square feet of floor area only when contiguous to a property containing a single-family use and within a single family zoning district. However, no minimum parking is required When located within a structure designated as a Recorded Texas Historic Landmark, State Antiquities Landmark, National Historic Landmark, local historic landmark, or local historic district.

CPC recommendation:

(ii) One space per 600 square feet of floor area, plus one space per 600 square feet of outside manufacturing area is required only when contiguous to a property containing a single-family use. However, no minimum parking is required When located within a structure designated as a Recorded Texas Historic Landmark, State Antiquities Landmark, National Historic Landmark, local historic district.

Staff recommendation:

(ii) One space per 600 square feet of floor area, plus one space per 600 square feet of outside manufacturing area is required only when contiguous to a property containing a single-family use. However, no minimum parking is required When located within a structure designated as a Recorded Texas Historic Landmark, State Antiquities Landmark, National Historic Landmark, local historic district.

(D) Required off-street loading:

SQUARE FEET OF FLOOR AREA IN STRUCTURE	TOTAL REQUIRED SPACES OR BERTHS
0 to 50,000	1
50,000 to 100,000	2
Each additional 100,000 or fraction thereof	1 additional

(2.1) Medical/infectious waste incinerator.

• • •

(C) Required off-street parking:

(i) Except otherwise provided below, none.

EDC recommendation:

(ii) One space per 1,000 square feet of floor area only when contiguous to a property containing a single-family use and within a single family zoning district. However, no minimum parking is required When located within a structure designated as a Recorded Texas Historic Landmark, State Antiquities Landmark, National Historic Landmark, local historic landmark, or local historic district.

CPC recommendation:

(ii) One space per 1,000 square feet of floor area <u>is required only when contiguous to a property</u> <u>containing a single-family use</u>. <u>However, no minimum parking is required When located within a</u> <u>structure designated as a Recorded Texas Historic Landmark, State Antiquities Landmark, National</u> <u>Historic Landmark, local historic landmark, or local historic district.</u>

Staff recommendation:

(ii) One space per 1,000 square feet of floor area is required only when contiguous to a property containing a single-family use. However, no minimum parking is required When located within a structure designated as a Recorded Texas Historic Landmark, State Antiquities Landmark, National Historic Landmark, local historic landmark, or local historic district.

(D) Required off-street loading:

SQUARE FEET OF FLOOR AREA IN STRUCTURE	TOTAL REQUIRED SPACES OR BERTHS
0 to 50,000	1
50,000 to 100,000	2
Each additional 100,000 or fraction thereof	1 additional

(E) Additional provisions:

(i) All medical/infectious waste incinerators must be located at least:

(aa) 1,000 feet from all lots containing residential; public or private school; church; and public park, playground, or golf course uses; and

(bb) one mile from all lots containing municipal and hazardous waste incinerators.

(ii) A medical/infectious waste incinerator used to incinerate up to 225 pounds of waste per hour must be located:

- (aa) on a lot that is no smaller than one acre in size;
- (bb) at least 100 feet from the lot line; and

(cc) at least one-fourth mile from all lots containing main use medical/infectious and pathological waste incinerators.

(iii) A medical/infectious waste incinerator used to incinerate more than 225 pounds of waste per hour must be located:

(aa) on a lot that is no smaller than five acres in size;

(bb) at least 200 feet from the lot line; and

(cc) at least one mile from all lots containing main use medical/infectious and pathological waste incinerators.

(iv) No outside storage is permitted in conjunction with this use.

(v) The area of notification for a public hearing to consider an SUP application for this use is 500 feet.

(3) Metal salvage facility.

• • •

(C) Required off-street parking:

(i) Except otherwise provided below, none.

EDC recommendation:

(ii) The off-street parking requirement may be established in the ordinance granting the SUP, otherwise a minimum of five spaces required <u>only when contiguous to a property containing a</u> <u>single-family use and within a single family zoning district</u>. <u>However, no minimum parking is</u>

required When located within a structure designated as a Recorded Texas Historic Landmark, State Antiquities Landmark, National Historic Landmark, local historic landmark, or local historic district.

CPC recommendation:

(ii) The off-street parking requirement may be established in the ordinance granting the SUP, otherwise a minimum of five spaces required <u>only when contiguous to a property containing a single-family use</u>. However, no minimum parking is required When located within a structure designated as a Recorded Texas Historic Landmark, State Antiquities Landmark, National Historic Landmark, local historic landmark, or local historic district.

Staff recommendation:

(ii) The off-street parking requirement may be established in the ordinance granting the SUP, otherwise a minimum of five spaces required <u>only when contiguous to a property containing a single-family use.</u> However, no minimum parking is required When located within a structure designated as a Recorded Texas Historic Landmark, State Antiquities Landmark, National Historic Landmark, local historic landmark, or local historic district.

(D) Required off-street loading:

SQUARE FEET OF FLOOR AREA IN STRUCTURE	TOTAL REQUIRED SPACES OR BERTHS
0 to 50,000	1
50,000 to 100,000	2
Each additional 100,000 or fraction thereof	1 additional

(3.1) <u>Mining</u>.

• • •

- (C) Required off-street parking: None.
- (D) Required off-street loading:

SQUARE FEET OF FLOOR AREA IN STRUCTURE	TOTAL REQUIRED SPACES OR BERTHS
0 to 50,000	1
50,000 to 100,000	2
Each additional 100,000 or fraction thereof	1 additional

(3.2) Gas drilling and production.

• • •

- (C) Required off-street parking: None.
- (D) Required off-street loading:

SQUARE FEET STRUCTURE	OF	FLOOR	AREA	IN	TOTAL BERTHS	-	SPACES	OR
0 to 50,000					1			

50,000 to 100,000	2
Each additional 100,000 or fraction thereof	1 additional

(3.3) Gas pipeline compressor station.

...

(C) Required off-street parking:

(i) Except otherwise provided below, none.

EDC recommendation:

(ii) Five spaces are required only when contiguous to a property containing a single-family use and within a single family zoning district. However, no minimum parking is required When located within a structure designated as a Recorded Texas Historic Landmark, State Antiquities Landmark, National Historic Landmark, local historic landmark, or local historic district.

CPC recommendation:

(ii) Five spaces are required only when contiguous to a property containing a single-family use. However, no minimum parking is required When located within a structure designated as a Recorded Texas Historic Landmark, State Antiquities Landmark, National Historic Landmark, local historic landmark, or local historic district.

Staff recommendation:

(ii) Five spaces are required only when contiguous to a property containing a single-family use. However, no minimum parking is required When located within a structure designated as a Recorded Texas Historic Landmark, State Antiquities Landmark, National Historic Landmark, local historic landmark, or local historic district.

- (D) Required off-street loading: None.
- (4) Municipal waste incinerator.

• • •

(C) Required off-street parking:

(i) Except otherwise provided below, none.

EDC recommendation:

(ii) One space per 1,000 square feet of floor area only when contiguous to a property containing a single-family use and within a single family zoning district. However, no minimum parking is required When located within a structure designated as a Recorded Texas Historic Landmark, State Antiquities Landmark, National Historic Landmark, local historic landmark, or local historic district.

CPC recommendation:

(ii) One space per 1,000 square feet of floor area is required only when contiguous to a property containing a single-family use. However, no minimum parking is required When located within a structure designated as a Recorded Texas Historic Landmark, State Antiquities Landmark, National Historic Landmark, local historic landmark, or local historic district.

Staff recommendation:

(ii) One space per 1,000 square feet of floor area is required only when contiguous to a property containing a single-family use. However, no minimum parking is required When located within a structure designated as a Recorded Texas Historic Landmark, State Antiquities Landmark, National Historic Landmark, local historic landmark, or local historic district.

(D) Required off-street loading:

SQUARE FEET OF FLOOR AREA IN STRUCTURE	TOTAL REQUIRED SPACES OR BERTHS
0 to 50,000	1
50,000 to 100,000	2
Each additional 100,000 or fraction thereof	1 additional

(4.1) Organic compost recycling facility.

...

- (C) Required off-street parking:
 - (i) Except otherwise provided below, none.

EDC recommendation:

(ii) One space per 500 square feet of floor area only when contiguous to a property containing a single-family use and within a single family zoning district. However, no minimum parking is required When located within a structure designated as a Recorded Texas Historic Landmark, State Antiquities Landmark, National Historic Landmark, local historic landmark, or local historic district.

CPC recommendation:

(ii) One space per 500 square feet of floor area is required only when contiguous to a property containing a single-family use. However, no minimum parking is required When located within a structure designated as a Recorded Texas Historic Landmark, State Antiquities Landmark, National Historic Landmark, local historic landmark, or local historic district.

Staff recommendation:

(ii) One space per 500 square feet of floor area is required only when contiguous to a property containing a single-family use. However, no minimum parking is required When located within a structure designated as a Recorded Texas Historic Landmark, State Antiquities Landmark, National Historic Landmark, local historic landmark, or local historic district.

- (D) Required off-street loading: None.
- (5) Outside salvage or reclamation.

...

- (C) Required off-street parking:
 - (i) Except otherwise provided below, none.

EDC recommendation:

(ii) The off-street parking requirement may be established in the ordinance granting the SUP, otherwise a minimum of five spaces is required <u>only when contiguous to a property containing a single-family use and within a single family zoning district</u>. However, no minimum parking is required When located within a structure designated as a Recorded Texas Historic Landmark, State Antiquities Landmark, National Historic Landmark, local historic landmark, or local historic district.

CPC recommendation:

(ii) The off-street parking requirement may be established in the ordinance granting the SUP, otherwise a minimum of five spaces is required <u>only when contiguous to a property containing a single-family use</u>. However, no minimum parking is required When located within a structure designated as a Recorded Texas Historic Landmark, State Antiquities Landmark, National Historic Landmark, local historic landmark, or local historic district.

Staff recommendation:

<u>(ii)</u> The off-street parking requirement may be established in the ordinance granting the SUP, otherwise a minimum of five spaces is required only when contiguous to a property containing a single-family use. However, no minimum parking is required When located within a structure designated as a Recorded Texas Historic Landmark, State Antiquities Landmark, National Historic Landmark, local historic landmark, or local historic district.

(D) Required off-street loading:

SQUARE FEET OF FLOOR AREA IN STRUCTURE	TOTAL REQUIRED SPACES OR BERTHS
0 to 50,000	1
50,000 to 100,000	2
Each additional 100,000 or fraction thereof	1 additional

- (5.1) Pathological waste incinerator.
 - ...
 - (C) Required off-street parking:

(i) Except otherwise provided below, none.

EDC recommendation:

(ii) One space per 1,000 square feet of floor area only when contiguous to a property containing a single-family use and within a single family zoning district. However, no minimum parking is required When located within a structure designated as a Recorded Texas Historic Landmark, State Antiquities Landmark, National Historic Landmark, local historic landmark, or local historic district.

CPC recommendation:

(ii) One space per 1,000 square feet of floor area is required only when contiguous to a property containing a single-family use. However, no minimum parking is required When located within a structure designated as a Recorded Texas Historic Landmark, State Antiquities Landmark, National Historic Landmark, local historic landmark, or local historic district.

Staff recommendation:

(ii) One space per 1,000 square feet of floor area is required only when contiguous to a property containing a single-family use. However, no minimum parking is required When located within a structure designated as a Recorded Texas Historic Landmark, State Antiquities Landmark, National Historic Landmark, local historic landmark, or local historic district.

(D) Required off-street loading:

SQUARE FEET OF FLOOR AREA IN STRUCTURE	TOTAL REQUIRED SPACES OR BERTHS
0 to 50,000	1
50,000 to 100,000	2
Each additional 100,000 or fraction thereof	1 additional

(6) Temporary concrete or asphalt batching plant.

...

(C) Off-street parking:

Required off-street parking:

(i) Except otherwise provided below, none.

EDC recommendation:

(ii) Two spaces <u>are required only when contiguous to a property containing a single-family use and</u> within a single family zoning district. Off-street parking requirements for this use may be satisfied by providing temporary parking spaces that do not strictly comply with the construction and maintenance provisions for off-street parking in this chapter. The operator of this use has the burden of demonstrating to the satisfaction of the building official that the temporary parking spaces:

- (i) are adequately designed to accommodate the parking needs of the use; and
- (ii) will not adversely affect surrounding uses.

(iii) However, no minimum parking is required When located within a structure designated as a Recorded Texas Historic Landmark, State Antiquities Landmark, National Historic Landmark, local historic landmark, or local historic district.

CPC recommendation:

(ii) Two spaces <u>are required only when contiguous to a property containing a single-family use</u>. Offstreet parking requirements for this use may be satisfied by providing temporary parking spaces that do not strictly comply with the construction and maintenance provisions for off-street parking in this chapter. The operator of this use has the burden of demonstrating to the satisfaction of the building official that the temporary parking spaces:

- (i) are adequately designed to accommodate the parking needs of the use; and
- (ii) will not adversely affect surrounding uses.

(iii) However, no minimum parking is required When located within a structure designated as a Recorded Texas Historic Landmark, State Antiquities Landmark, National Historic Landmark, local historic landmark, or local historic district.

Staff recommendation:

(ii) Two spaces are required only when contiguous to a property containing a single family use. Offstreet parking requirements for this use may be satisfied by providing temporary parking spaces that do not strictly comply with the construction and maintenance provisions for off-street parking in this chapter. The operator of this use has the burden of demonstrating to the satisfaction of the building official that the temporary parking spaces:

(i) are adequately designed to accommodate the parking needs of the use; and

(ii) will not adversely affect surrounding uses.

(iii) However, no minimum parking is required When located within a structure designated as a Recorded Texas Historic Landmark, State Antiquities Landmark, National Historic Landmark, local historic landmark, or local historic district.

(D) Required off-street loading: None.

SEC. 51A-4.204. INSTITUTIONAL AND COMMUNITY SERVICE USES.

- (1) Reserved.
- (2) <u>Cemetery or mausoleum</u>.
 - • •
 - (C) Required off-street parking: Two spaces. None
 - (D) Required off-street loading: None
- (3) Child or adult care facility.

...

(C) Required off-street parking: <u>None</u>. Except in R(A), D(A), TH(A), and CH districts, none required. In an R(A), D(A), TH(A), or CH district, if an SUP is required for this use, the off-street parking requirement may be established in the ordinance granting the SUP, otherwise one space per 500 square feet of floor area. In an R(A), D(A), TH(A), or CH district, if this use is allowed by right, none required.

- (D) Required off-street loading:
 - <u>(i)</u>

SQUARE FEET OF FLOOR AREA IN STRUCTURE	TOTAL REQUIRED SPACES OR BERTHS
0 to 10,000	NONE
10,000 to 60,000	1
Each additional 60,000 or fraction thereof	1 additional

(ii) Areas of anticipated passenger loading and unloading must be identified at time of permitting.

(E) Additional provisions:

(i) When this use is located within a residential district, outdoor activities are limited to the hours between 7 a.m. and 10 p.m.

(ii) The persons being cared for, trained, kept, treated, or supervised under this use may not use the facility as a residence.

(iii) For property zoned as A(A) and multifamily, the board of adjustment may grant a special exception to the off-street parking requirements contained in Section 51A-4.301 when, in the opinion of the board, the special exception will not adversely affect neighboring properties.

(4) <u>Church</u>.

. . .

(C) Required off-street parking:

CPC recommendation:

- (i) <u>Number of spaces required</u>, <u>except otherwise provided below in (ii)</u>:
 - (1) For churches 20,000 square feet or less in floor area: None required.
 - (2) For churches 20,000 square feet or more of floor area, One space per 333 square feet in floor area if a church has less than 5,000 square feet of floor area and is located in a shopping center with more than 20,000 square feet in floor area, otherwise one space is required for each four fixed seats in the sanctuary or auditorium. If fixed benches or pews are provided, each 18 inches of length of the fixed bench or pew constitutes one fixed seat for purposes of this paragraph. If portions of seating areas in the sanctuary or auditorium are not equipped with fixed seats, benches, or pews, the parking requirement for those portions is one space for each 28 square feet of floor area.
 - (3) <u>However, no minimum parking is required When located within a structure designated as a Recorded Texas Historic Landmark, State Antiquities Landmark, National Historic Landmark, local historic landmark, or local historic district.</u>

(ii) <u>Number of spaces required when located in an MD-1 Modified Delta Overlay, in existence on</u> 2025 [at passing of this ordinance: One space per 333 square feet in floor area if a church has less than 5,000 square feet of floor area and is located in a shopping center with more than 20,000 square feet in floor area, otherwise one space for each four fixed seats in the sanctuary or auditorium. If fixed benches or pews are provided, each 18 inches of length of the fixed bench or pew constitutes one fixed seat for purposes of this paragraph. If portions of seating areas in the sanctuary or auditorium are not equipped with fixed seats, benches, or pews, the parking requirement for those portions is one space for each 28 square feet of floor area.

Staff recommendation:

- (i) Number of spaces required. None, except otherwise provided below in (ii):
 - (1) For churches 20,000 square feet or less in floor area: None required.
 - (2) <u>For churches 20,000 square feet or more of floor area.</u> One space per 333 square feet in floor area if a church has less than 5,000 square feet of floor area and is located in a shopping center with more than 20,000 square feet in floor area, otherwise one space is required for each four fixed seats in the sanctuary or auditorium. If fixed benches or pews are provided, each 18 inches of length of the fixed bench or pew constitutes one fixed seat for purposes of this paragraph. If portions of seating areas in the sanctuary or auditorium are not equipped with fixed seats, benches, or pews, the parking requirement for those portions is one space for each 28 square feet of floor area.
 - (3) <u>However, no minimum parking is required When located within a structure designated as a</u> <u>Recorded Texas Historic Landmark, State Antiquities Landmark, National Historic</u> <u>Landmark, local historic landmark, or local historic district.</u>

(ii) <u>Number of spaces required when located in an MD-1 Modified Delta Overlay, in existence on</u> <u>.... 2025 [at passing of this ordinance:</u> One space per 333 square feet in floor area if a church has less than 5,000 square feet of floor area and is located in a shopping center with more than 20,000 square feet in floor area, otherwise one space for each four fixed seats in the sanctuary or auditorium. If fixed benches or pews are provided, each 18 inches of length of the fixed bench or pew constitutes one fixed seat for purposes of this paragraph. If portions of seating areas in the sanctuary or auditorium are not equipped with fixed seats, benches, or pews, the parking requirement for those portions is one space for each 28 square feet of floor area.

(iii) <u>Definitions</u>. For purposes of this subsection, "remote parking" means required off-street parking provided on a lot not occupied by the main use.

(iiiv) <u>Reconciliation with Divisions 51A-4.300 et seq.</u> Except as otherwise expressly provided in this subsection, the off-street parking regulations in Divisions <u>51A-4.300</u> et seq. apply to this use. In the event of a conflict between this subsection and Divisions <u>51A-4.300</u> et seq., this subsection controls.

(iv) Remote parking.

(aa) <u>Distance extension with shuttle service</u>. A remote parking lot for a church may be located up to one and one-half miles (including streets and alleys) from the lot occupied by the church if a shuttle service is provided to transport persons between the church and the remote parking lot. The shuttle service route must be approved by the traffic engineer.

(bb) <u>Remote parking agreement</u>. An agreement authorizing a church to use remote parking may be based on a lease of the remote parking spaces if:

(I) the lease is for a minimum term of three years; and

(II) the agreement provides that both the owner of the lot occupied by the church and the owner of the remote lot shall notify the city of Dallas in writing if there is a breach of any provision of the lease, or if the lease is modified or terminated.

- (D) Required off-street loading: None.
- (5) <u>College, university, or seminary</u>.
 - • •
 - (C) Required off-street parking: <u>None.</u> One space per 25 square feet of classroom.
 - (D) Required off-street loading:

<u>SQUARE FEET OF FLOOR AREA IN</u> STRUCTURE	<u>TOTAL REQUIRED SPACES OR</u> <u>BERTHS</u>
<u>0 to 50,000</u>	NONE
50,000 to 150,000	<u>1</u>
Each additional 100,000 or fraction thereof	<u>1 additional</u>

(7) Community or service center.

...

- (C) Required off-street parking: None. One space per 200 square feet of floor area.
- (D) Required off-street loading: None.

(8) Convalescent and nursing homes, hospice care, and related institutions.

•••

- (C) Required off-street parking: None. 0.3 spaces per bed
- (D) Required off-street loading: One space.
- (9) Convent or monastery.

• • •

(C) Required off-street parking: <u>None.</u> One space for each three residents; a minimum of two spaces is required.

- (D) Required off-street loading: None.
- . . .

(11) Foster home.

- ...
- (C) Required off-street parking: None. Two spaces.
- (D) Required off-street loading: None.

. . .

(13) Halfway house.

...

(C) Required off-street parking: <u>None.</u> Determined by the specific use permit. This requirement must include provision of adequate off-street parking for residents, staff, and visitors. In determining an adequate number of off-street parking spaces, the city council shall consider the degree to which allowing the use would create traffic hazards or congestion given the capacity of nearby streets, the trip generation characteristics of the use, the availability of public transit and the likelihood of its use, and the feasibility of traffic mitigation measures.

(D) Required off-street loading: Determined by the specific use permit. <u>Areas of anticipated loading</u> and unloading must be identified at time of permitting.

(14) Hospital.

•••

- (C) Required off-street parking: None. One space for each patient bed.
- (D) Required off-street loading:

SQUARE FEET OF FLOOR AREA IN STRUCTURE	TOTAL REQUIRED SPACES OR BERTHS
10,000 to 50,000	1
50,000 to 100,000	2
Each additional 100,000 or fraction thereof	1 additional

(16) Library, art gallery, or museum.

...

. . .

(C) Required off-street parking: <u>None</u>. For a library, one space per 500 square feet of floor area. For an art gallery or museum, one space per 600 square feet of floor area.

(D) Required off-street loading:

SQUARE FEET OF FLOOR AREA IN STRUCTURE	TOTAL REQUIRED SPACES OR BERTHS
0 to 50,000	1
50,000 to 100,000	2
Each additional 100,000 or fraction thereof	1 additional

(17) Public or private school.

(C) Required off-street parking:

EDC recommendation:

(i) One and one-half spaces for each kindergarten/elementary school classroom;

(ii) Three and one-half spaces for each junior high/middle school classroom; and

(iii) Nine and one-half spaces for each senior high school classroom.

(iv) If an SUP is required for this use, the off-street parking requirement may be established in the ordinance granting the SUP.

(v) However, no minimum parking is required When located within a structure designated as a Recorded Texas Historic Landmark, State Antiquities Landmark, National Historic Landmark, local historic landmark, or local historic district.

CPC recommendation:

- (i) One and one-half spaces for each kindergarten/elementary school classroom;
- (ii) Three and one-half spaces for each junior high/middle school classroom; and
- (iii) Nine and one-half spaces for each senior high school classroom.

(iv) If an SUP is required for this use, the off-street parking requirement may be established in the ordinance granting the SUP.

(v) However, no minimum parking is required When located within a structure designated as a Recorded Texas Historic Landmark, State Antiquities Landmark, National Historic Landmark, local historic landmark, or local historic district.

Staff recommendation:

(i) None required.

(i) One and one-half spaces for each kindergarten/elementary school classroom;

- (ii) Three and one-half spaces for each junior high/middle school classroom; and
- (iii) Nine and one-half spaces for each senior high school classroom.

(iv) If an SUP is required for this use, the off-street parking requirement may be established in the ordinance granting the SUP.

(v) However, no minimum parking is required When located within a structure designated as a Recorded Texas Historic Landmark, State Antiquities Landmark, National Historic Landmark, local historic landmark, or local historic district.

(D) Required off-street loading:

SQUARE FEET OF FLOOR AREA IN STRUCTURE	TOTAL REQUIRED SPACES OR BERTHS
0 to 50,000	NONE
50,000 to 150,000	1
Each additional 100,000 or fraction thereof	1 additional

SEC. 51A-4.205. LODGING USES.

- (1) <u>Hotel or motel</u>.
- ...
 - (C) Required off-street parking:

(i) Except as provided below, none. One space for each unit for units 1 to 250; 3/4 space for each unit for units 251 to 500; 1/2 space for all units over 500; plus one space per 200 square feet of meeting room.

CPC recommendation:

(ii) When located in an MD-1 Modified Delta Overlay, in existence on 2025 [at passing of this ordinance]: One space for each unit for units 1 to 250; 3/4 space for each unit for units 251 to 500; 1/2 space for all units over 500; plus one space per 200 square feet of meeting room.

Staff recommendation:

(ii) When located in an MD-1 Modified Delta Overlay, in existence on 2025 [at passing of this ordinance]: One space for each unit for units 1 to 250; 3/4 space for each unit for units 251 to 500; 1/2 space for all units over 500; plus one space per 200 square feet of meeting room.

(D) Required off-street loading:

SQUARE FEET OF FLOOR AREA IN STRUCTURE	TOTAL REQUIRED SPACES OR BERTHS
0 to 10,000	NONE
10,000 to 50,000	4
50,000 to 100,000	2
Each additional 100,000 or fraction thereof	1 additional

For facilities containing 80 or more guest rooms, one off-street loading space is required and must be located outside of a fence or gate. For all hotel or motel uses, the following must be identified at the time of permitting:

(i) areas of anticipated loading and unloading;

(ii) relevant building components used for loading and unloading such as freight elevators and freight entrances; and

(iii) areas designated for short-term pick-up and drop-off.

(1.1) Extended stay hotel or motel.

...

(C) Required off-street parking: <u>None</u>. One space for each unit for units 1 to 250; 3/4 space for each unit for units 251 to 500; 1/2 space for all units over 500; plus one space per 200 square feet other than guest rooms.

(D) Required off-street loading:

SQUARE FEET OF FLOOR AREA IN STRUCTURE	TOTAL REQUIRED SPACES OR BERTHS
0 to 10,000	NONE
10,000 to 50,000	4
50,000 to 100,000	2
Each additional 100,000 or fraction thereof	1 additional

For facilities containing 80 or more guest rooms, one off-street loading space of adequate size to accommodate a typical moving or delivery van is required and must be located outside of a fence or gate. For all extended stay hotel or motel uses, the following must be identified at the time of permitting:

(i) areas of anticipated loading and unloading;

(ii) relevant building components used for loading and unloading such as freight elevators and freight entrances; and

(iii) areas designated for short-term pick-up and drop-off.

(2) Lodging or boarding house.

•••

- (C) Required off-street parking: None. One space for each guest room.
- (D) Required off-street loading:

SQUARE FEET OF FLOOR AREA IN STRUCTURE	TOTAL REQUIRED SPACES OR BERTHS
0 to 10,000	NONE
10,000 to 50,000	1
50,000 to 100,000	2

Each additional 100,000 or fraction thereof	1 additional
---	--------------

(2.1) Overnight general purpose shelter.

• • •

(C) Required off-street parking: <u>None</u>. Required off-street parking: 0.0025 spaces per bed, plus one space per 200 square feet of office or program service floor area; a minimum of four spaces is required.

(D) Required off-street loading:

SQUARE FEET OF FLOOR AREA IN STRUCTURE	TOTAL REQUIRED SPACES OR BERTHS
0 to 50,000	NONE
50,000 to 150,000	1
Each additional 100,000 or fraction thereof	1 additional

(3) Short-term rental lodging.

. . .

- (C) Required off-street parking: None. One space per bedroom used as short-term rental lodging.
- (D) Required off-street loading: none.

SEC. 51A-4.206. MISCELLANEOUS USES.

- (1) Attached non-premise sign.
- •••
- (C) Required off-street parking: None.
- (D) Required off-street loading: None.
- (2) Carnival or circus (temporary).

...

- (C) Required off-street parking: <u>None</u>. 25 spaces per acre.
- (D) Required off-street loading: One space.
- (E) Additional provisions:

(i) Off-street <u>parking and</u> loading requirements for this use may be satisfied by using existing <u>parking and</u> loading spaces for other uses located within 500 feet of the carnival or circus, or by providing temporary <u>parking loading</u> spaces that do not strictly comply with the construction and maintenance provisions for off-street <u>parking loading</u> in this chapter. The operator of this use has the burden of demonstrating to the satisfaction of the building official that the temporary <u>parking and</u> loading spaces: are adequately designed to accommodate the loading needs of the use without adversely affecting surrounding uses.

(aa) are adequately designed to accommodate the parking and loading needs of the use; and

(bb) will not adversely affect surrounding uses.

(3) Detached non-premise sign.

...

- (C) Required off-street parking: None.
- (D) Required off-street loading: None.
- (4) Hazardous waste management facility.
 - •••
 - (C) Required off-street parking: None. One space per 1,000 square feet of floor area.
 - (D) Required off-street loading:

SQUARE FEET OF FLOOR AREA IN STRUCTURE	TOTAL REQUIRED SPACES OR BERTHS
0 to 50,000	NONE
50,000 to 100,000	2
Each additional 100,000 or fraction thereof	1 additional

(5) Placement of fill material.

...

- (C) Required off-street parking: None.
- (D) Required off-street loading: None.
- (6) <u>Temporary construction or sales office</u>.

• • •

- (C) Required off-street parking: None.
- (D) Required off-street loading: None.

SEC. 51A-4.207. OFFICE USES.

(1) Alternative financial establishment.

• • •

- (C) Required off-street parking: None. One space per 333 square feet of floor area.
- (D) Required off-street loading:

SQUARE FEET OF FLOOR AREA IN STRUCTURE	TOTAL REQUIRED SPACES OR BERTHS
0 to 50,000	NONE
50,000 to 150,000	1
Each additional 100,000 or fraction thereof	1 additional

(2) Financial institution without drive-in window.

...

(C) Required off-street parking:

(i) Except otherwise provided below, none. One space per 333 square feet of floor area.

CPC recommendation:

(ii) When located in an MD-1 Modified Delta Overlay, in existence on 2025 [at passing of this ordinance]: One space per 333 square feet of floor area.

Staff recommendation:

(ii) When located in an MD-1 Modified Delta Overlay, in existence on 2025 [at passing of this ordinance]: One space per 333 square feet of floor area.

(D) Required off-street loading:

SQUARE FEET OF FLOOR AREA IN STRUCTURE	TOTAL REQUIRED SPACES OR BERTHS
0 to 50,000	NONE
50,000 to 150,000	1
Each additional 100,000 or fraction thereof	1 additional

(3) Financial institution with drive-in window.

• • •

(C) Required off-street parking:

(i) Except otherwise provided below, none. One space per 333 square feet of floor area. See the additional provisions [Subparagraph (E)] for off-street stacking requirements.

CPC recommendation:

(ii) When located in an MD-1 Modified Delta Overlay, in existence on 2025 [at passing of this ordinance]: One space per 333 square feet of floor area.

Staff recommendation:

(ii) When located in an MD-1 Modified Delta Overlay, in existence on 2025 [at passing of this ordinance]: One space per 333 square feet of floor area.

(D) Required off-street loading:

SQUARE FEET OF FLOOR AREA IN STRUCTURE	TOTAL REQUIRED SPACES OR BERTHS
0 to 50,000	NONE
50,000 to 150,000	1
Each additional 100,000 or fraction thereof	1 additional

(E) Additional provisions:

(i) The following off-street stacking requirements apply to this use (See Section <u>51A-4.304</u> for more information regarding off-street stacking spaces generally):

(aa) The total number of stacking spaces required for teller windows or stations is as follows:

NO. OF TELLER WINDOWS OR STATIONS	TOTAL NUMBER OF STACKING SPACES REQUIRED
1	5
2	10
3	15
4	18
Each additional teller window or station	3 additional

(bb) For purposes of Subparagraph (aa), the term "teller window or station" means a location where customers in motor vehicles transact business with an employee of the financial institution by deal drawer or through the use of a pneumatic tube system or equivalent.

(cc) Each unmanned transaction station must have a minimum of two stacking spaces. For purposes of this subparagraph, the term "unmanned transaction station" means a location where customers in motor vehicles transact business with a machine.

(4) Medical clinic or ambulatory surgical center.

...

(C) Required off-street parking:

(i) Except otherwise provided below, none. One space per 200 square feet of floor area

CPC recommendation:

(ii) When located in an MD-1 Modified Delta Overlay, in existence on 2025 [at passing of this ordinance: One space per 200 square feet of floor area

Staff recommendation:

(ii) When located in an MD-1 Modified Delta Overlay, in existence on 2025 [at passing of this ordinance: One space per 200 square feet of floor area

(D) Required off-street loading:

SQUARE FEET OF FLOOR AREA IN STRUCTURE	TOTAL REQUIRED SPACES OR BERTHS
0 to 50,000	NONE
50,000 to 150,000	1
Each additional 100,000 or fraction thereof	1 additional

(5) Office.

•••

(C) Required off-street parking:

(i) Except otherwise provided below, none. One space per 333 square feet of floor area

CPC recommendation:

(ii) When located in an MD-1 Modified Delta Overlay, in existence on 2025 [at passing of this ordinance: One space per 333 square feet of floor area.

Staff recommendation:

(ii) When located in an MD-1 Modified Delta Overlay, in existence on 2025 [at passing of this ordinance: One space per 333 square feet of floor area.

(D) Required off-street loading:

SQUARE FEET OF FLOOR AREA IN STRUCTURE	TOTAL REQUIRED SPACES OR BERTHS
0 to 50,000	NONE
50,000 to 150,000	1
Each additional 100,000 or fraction thereof	1 additional

SEC. 51A-4.208. RECREATION USES.

(1) Country club with private membership.

• • •

(C) Required off-street parking: <u>None.</u> If an SUP is required for this use, the off-street parking requirement may be established by the ordinance granting the SUP, otherwise three spaces for each game court, one space for each additional 150 square feet of floor area, and five spaces for each golf course green.

- (D) Required off-street loading: None.
- (2) Private recreation center, club, or area.

...

(C) Required off-street parking: <u>None.</u> If an SUP is required for this use, the off street parking requirement may be established by the ordinance granting the SUP, otherwise three spaces for each game court and one space for each additional 150 square feet of floor area.

- (D) Required off-street loading: None.
- (3) Public park, playground, or golf course.

...

- (C) Required off-street parking: None.
- (D) Required off-street loading: None.

SEC. 51A-4.209. RESIDENTIAL USES.

...

(b) Specific uses.

(1) College dormitory, fraternity, or sorority house.

•••

- (C) Required off-street parking: None. One space for each sleeping room.
- (D) Required off-street loading: One space.
- (2) <u>Duplex</u>.

...

(C) Required off-street parking:

CPC recommendation:

(i) <u>Except otherwise provided below: One Two</u>-spaces for each per dwelling unit.

(ii) No minimum parking is required When located within a structure designated as a Recorded Texas Historic Landmark, State Antiquities Landmark, National Historic Landmark, local historic landmark, or local historic district.

Staff recommendation:

(i) None required.

(i) Except otherwise provided below: One Two spaces for each per dwelling unit.

(ii) <u>No minimum parking is required When located within a structure designated as a Recorded</u> <u>Texas Historic Landmark, State Antiquities Landmark, National Historic Landmark, local historic</u> <u>landmark, or local historic district.</u>

- (D) Required off-street loading: None.
- (3) Group residential facility.

• • •

(C) Required off-street parking: <u>None</u>. 0.25 spaces per bed, plus one space per 200 square feet of office area; a minimum of four spaces is required. If an SUP is required for this use, the off-street parking requirement may be established in the ordinance granting the SUP. In determining this requirement, the city council shall consider the nature of the proposed use and the degree to which the use would create traffic hazards or congestion given the capacity of nearby streets, the trip generation characteristics of the use, the availability of public transit and the likelihood of its use, and the feasibility of traffic mitigation measures.

(D) Required off-street loading: None.

(3.1) Handicapped group dwelling unit.

...

(C) Required off-street parking: <u>None.</u> One space in R-7.5(A), R-5(A), and TH districts; two spaces in all other districts. If an SUP is required for this use, the off-street parking requirement may be established in the ordinance granting the SUP. In determining this requirement, the city council shall consider the nature of the proposed use and the degree to which the use would create traffic hazards or congestion given the capacity of nearby streets, the trip generation characteristics of the use, the availability of public transit and the likelihood of its use, and the feasibility of traffic mitigation measures.

- (D) Required off-street loading: None.
- (4) Manufactured home park, manufactured home subdivision, or campground.
 - . . .

. . .

(C) Off-street parking: <u>None.</u> 1.5 spaces for each transient stand for a manufactured home park or campground; 1.5 spaces for each lot in a manufactured home subdivision.

- (D) Required off-street loading: None.
- (5) Multifamily.
 - (C) Required off-street parking:

EDC recommendation:

(i) Required off-street parking: Except as provided below:

(a) For developments 200 dwelling units or more, one space per dwelling unit;

(b) For developments between 21 and 199 dwelling units, one-half space per unit;

(c) For developments 20 dwelling units or less, none required.

No additional parking is required for accessory uses that are limited principally to residents.

(ii) <u>No minimum parking is required When located within a structure designated as a Recorded</u> <u>Texas Historic Landmark, State Antiquities Landmark, National Historic Landmark, local historic</u> <u>landmark, or local historic district.</u>

CPC recommendation:

(i) Required off-street parking: <u>Except as provided below</u>. One-<u>half</u> space per <u>bedroom with a</u> minimum of one space per dwelling unit. An additional one-quarter space per dwelling unit must be provided for guest parking if the required parking is restricted to resident parking only. No additional parking is required for accessory uses that are limited principally to residents.

(ii) No minimum parking is required When located within a structure designated as a Recorded Texas Historic Landmark, State Antiquities Landmark, National Historic Landmark, local historic landmark, or local historic district.

Staff recommendation:

(i) Required off-street parking: <u>Except as provided below</u>, One-half space per bedroom with a minimum of one space per dwelling unit. An additional one-quarter space per dwelling unit must

be provided for guest parking if the required parking is restricted to resident parking only. No additional parking is required for accessory uses that are limited principally to residents.

(ii) <u>No minimum parking is required When located within a structure designated as a Recorded</u> <u>Texas Historic Landmark, State Antiquities Landmark, National Historic Landmark, local historic</u> <u>landmark, or local historic district.</u>

(iii) The number of off-street parking spaces required under this subparagraph may be reduced to provide adequate area for the placement of recycling containers in accordance with Section 18-5.1(e) according to the following table:

No. of Dwelling Units	No. of Required Parking Spaces Reduced
8-100	3
101 - 400	3% or 6, whichever is less
401 +	9

This parking reduction only applies to structures built before August 12, 2020.

(iv) Guest parking: For multifamily uses with 20 to 100 dwelling units, 10 percent of required parking spaces must be marked for use by guests. For multifamily uses with more than 100 dwelling units, 15 percent of required parking spaces must be marked for use by guests. All guest parking must be clearly marked at the driveway entrance or walking gate.

(D) Required off-street loading: None. For multifamily uses of 150 or more dwelling units, one offstreet loading space of adequate size to accommodate a typical moving or delivery van is required and must be located outside of a fence or gate. For all multifamily uses, the following must be identified at the time of permitting:

(i) areas of anticipated loading and unloading;

(ii) relevant building components used for loading and unloading such as freight elevators and freight entrances; and

(iii) areas designated for short-term pick-up and drop-off.

- (5.1) <u>Residential hotel</u>.
 - ...

. . .

- (C) Off-street parking: <u>None</u>. 0.5 spaces per guest room.
- (D) Required off-street loading: None.
- (5.2) <u>Retirement housing</u>.
 - (C) Off-street parking: None. One space per dwelling unit or suite.
 - (D) Required off-street loading:

SQUARE FEET OF FLOOR AREA IN STRUCTURE	TOTAL REQUIRED SPACES OR BERTHS
0 to 50,000	NONE
50,000 to 100,000	1

100,000 to 300,000	2
Each additional 200,000 or fraction thereof	1 additional

(6) Single family.

...

(C) Off-street parking:

CPC recommendation:

(i) Except as provided below, one space per dwelling unit. in R-7.5(A), R-5(A), and TH districts; two spaces none in all other districts.

(ii) No minimum parking is required When located within a structure designated as a Recorded Texas Historic Landmark, State Antiquities Landmark, National Historic Landmark, local historic landmark, or local historic district.

Staff recommendation:

(i) None required.

(i) <u>Except as provided below, one space per dwelling unit.</u> in R-7.5(A), R-5(A), and TH districts; two spaces in all other districts.

(ii) No minimum parking is required When located within a structure designated as a Recorded Texas Historic Landmark, State Antiquities Landmark, National Historic Landmark, local historic landmark, or local historic district.

(D) Required off-street loading: None.

SEC. 51A-4.210. RETAIL AND PERSONAL SERVICE USES.

...

- (b) Specific uses.
 - (1) Ambulance service.

•••

(C) Required off-street parking:

(i) <u>None</u>. One space per 300 square feet of floor area, plus one space per 500 square feet of site area.

(iii) Vehicles being displayed, sold, serviced, or repaired must be parked on site.

(D) Required off-street loading:

SQUARE FEET OF FLOOR AREA IN STRUCTURE	TOTAL REQUIRED SPACES OR BERTHS
0 to 10,000	NONE
10,000 to 60,000	1
Each additional 60,000 or fraction thereof	1 additional

(2) Animal shelter or clinic.

...

- (C) Required off-street parking: None. One space per 300 square feet of floor area.
- (D) Required off-street loading:

SQUARE FEET OF FLOOR AREA IN STRUCTURE	TOTAL REQUIRED SPACES OR BERTHS
0 to 10,000	NONE
10,000 to 60,000	1
Each additional 60,000 or fraction thereof	1 additional

(3) Auto service center.

...

- (C) Required off-street parking:
 - i. <u>Except otherwise provided below, none.</u> One space per 500 square feet of floor area; a minimum of four spaces is required. Parking spaces that are used to repair motor vehicles and located in a structure are not counted in determining the required parking.

CPC recommendation:

When located in an MD-1 Modified Delta Overlay, in existence on 2025 [at passing of this ordinance: One space per 500 square feet of floor area; a minimum of four spaces is required. Parking spaces that are used to repair motor vehicles and located in a structure are not counted in determining the required parking.

Staff recommendation:

<u>When located in an MD-1 Modified Delta Overlay, in existence on 2025 [at passing of</u> <u>this ordinance</u>: One space per 500 square feet of floor area; a minimum of four spaces is required. Parking spaces that are used to repair motor vehicles and located in a structure are not counted in determining the required parking.

(D) Required off-street loading:

SQUARE FEET OF FLOOR AREA IN STRUCTURE	TOTAL REQUIRED SPACES OR BERTHS
0 to 60,000	1
Each additional 60,000 or fraction thereof	1

(E) Additional provisions:

(i) If an inoperable or wrecked motor vehicle remains outside on the premises for more than 24 hours, the premises is an outside salvage or reclamation use. However, a premise is not an outside salvage or reclamation use if the premise stores not more than four inoperable or wrecked motor vehicles each of which having a valid state registration, current safety inspection certificate, and documentary record of pending repairs or other disposition, and if the premise has a current certificate of occupancy for a motor vehicle related use.

(ii) The servicing or repair of motor vehicles that weigh more than 6,000 pounds or that have a manufacturer's rated seating capacity of more than 15 persons is not permitted under this use.

(iii) Vehicles being displayed, sold, serviced, or repaired must be parked on site.

(4) Alcoholic beverage establishments.

...

- (C) Required off-street parking:
 - (i) Bar, lounge, or tavern and private club-bar.

EDC recommendation:

(aa) Except as otherwise provided:

i. (aa) One space per <u>100</u>_200 square feet of floor area <u>used for retail sales and</u> <u>seating</u>. No parking is required for any other floor area.

(bb) One space per 500 square feet of floor area used for the manufacture of alcoholic beverages as an accessory use to the bar, lounge, or tavern use.

- ii. No parking is required for a building with 2,500 square feet or less of floor area.
- iii. When located within a structure designated as a Recorded Texas Historic Landmark, State Antiquities Landmark, National Historic Landmark, local historic landmark, or local historic district.

(bb) When located in an MD-1 Modified Delta Overlay, in existence on 2025 [at passing of this ordinance:

- i. (aa) Except as otherwise provided, one space per 100 square feet of floor area.
- ii. (bb) One space per 500 square feet of floor area used for the manufacture of alcoholic beverages as an accessory use to the bar, lounge, or tavern use.

CPC recommendation:

(aa) Except as otherwise provided: iv. (aa) One space per 100-200 square feet of floor area used for retail sales and seating. No parking is required for any other floor area. (bb) One space per 500 square feet of floor area used for the manufacture of alcoholic beverages as an accessory use to the bar, lounge, or tavern use. v. No parking is required for a building with 2,500 square feet or less of floor area. vi. When located within a structure designated as a Recorded Texas Historic Landmark, State Antiquities Landmark, National Historic Landmark, local historic landmark, or local historic district and within 300 feet of a single-family or duplex use, a different parking ratio may be established by an SUP for the purpose of determining if any parking is required to make the use more compatible with the surrounding area. (bb) When located in an MD-1 Modified Delta Overlay, in existence on 2025 [at passing of this ordinance: iii. (aa) Except as otherwise provided, one space per 100 square feet of floor area. iv. (bb) One space per 500 square feet of floor area used for the manufacture of alcoholic beverages as an accessory use to the bar, lounge, or tavern use.

Staff recommendation:

(aa) None red	quired.
(aa) Except a	s otherwise provided:
•	a <mark>) One space per 100-<u>200</u>square feet of floor area-<u>used for retail sales and</u> pating. <u>No parking is required for any other floor area.</u></mark>
	pace per 500 square feet of floor area used for the manufacture of alcoholic
beverages as	an accessory use to the bar, lounge, or tavern use.
<mark>∀iii. N</mark>	o parking is required for a building with 2,500 square feet or less of floor area.
<u>іх. М</u>	hen located within a structure designated as a Recorded Texas Historic
<u>L</u>	andmark, State Antiquities Landmark, National Historic Landmark, local historic
la	ndmark, or local historic district and within 300 feet of a single-family or duplex
	se, a different parking ratio may be established by an SUP for the purpose of
	stermining if any parking is required to make the use more compatible with the
	irrounding area.
<u>(bb) When lo</u>	cated in an MD-1 Modified Delta Overlay, in existence on 2025 [at passing of
this ordinanc	e:
v. <u>(</u>a	a)Except as otherwise provided, one space per 100 square feet of floor area.
vi. (b	b)_One space per 500 square feet of floor area used for the manufacture of
al	coholic beverages as an accessory use to the bar, lounge, or tavern use.

(ii) Microbrewery, micro-distillery, or winery.

EDC recommendation:

(aa) Except as otherwise provided, one space per 600 square feet of floor area.

(bb) One space per 1,000 square feet of floor area used for storage.

- i. (cc) One space per 200 100 square feet of floor area used for retail sales and seating. No parking is required for any other floor area.
- ii. No parking is required for buildings less than 2,500 square feet of floor area.
- iii. When located within a structure designated as a Recorded Texas Historic Landmark, State Antiquities Landmark, National Historic Landmark, local historic landmark, or local historic district.

(bb) When located in an MD-1 Modified Delta Overlay, in existence on 2025 [at passing of this ordinance:

- i. (aa) Except as otherwise provided, one space per 600 square feet of floor area.
- ii. (bb) One space per 1,000 square feet of floor area used for storage.
- iii. (cc) One space per 100 square feet of floor area used for retail sales and seating.

CPC recommendation:

(aa) Except as otherwise provided, one space per 600 square feet of floor area.

(bb) One space per 1,000 square feet of floor area used for storage.

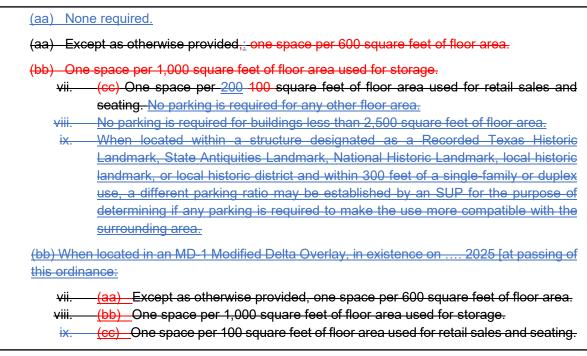
- iv. (cc) One space per 200 100 square feet of floor area used for retail sales and seating. No parking is required for any other floor area.
- v. No parking is required for buildings less than 2,500 square feet of floor area.
- vi. <u>When located within a structure designated as a Recorded Texas Historic</u> <u>Landmark, State Antiquities Landmark, National Historic Landmark, local historic</u>

landmark, or local historic district and within 300 feet of a single-family or duplex use, a different parking ratio may be established by an SUP for the purpose of determining if any parking is required to make the use more compatible with the surrounding area.

(bb) When located in an MD-1 Modified Delta Overlay, in existence on 2025 [at passing of this ordinance:

- iv. (aa) Except as otherwise provided, one space per 600 square feet of floor area.
- v. (bb) One space per 1,000 square feet of floor area used for storage.
- vi. (cc) One space per 100 square feet of floor area used for retail sales and seating.

Staff recommendation:



(D) Required off-street loading:

SQUARE FEET OF FLOOR AREA IN STRUCTURE	TOTAL REQUIRED SPACES OR BERTHS
0 to 5,000	NONE
5,000 to 25,000	1
25,000 to 50,000	2
Each additional 50,000 or fraction thereof	1 additional

(5) Business school.

•••

(C) Required off-street parking: <u>None</u>. One space per 25 square feet of classroom. Any personal service uses accessory to a business school must be parked to the personal service use parking requirement.

(D) Required off-street loading:

SQUARE FEET OF FLOOR AREA IN STRUCTURE	TOTAL REQUIRED SPACES OR BERTHS
0 to 50,000	NONE
50,000 to 150,000	1
Each additional 100,000 or fraction thereof	1 additional

(6) Car wash.

...

(C) Required off-street parking: Except as otherwise provided, none For single-unit type car washes: None. For tunnel-type car washes-a minimum of three spaces required. See the additional provisions [Subparagraph (E)] for off-street stacking requirements.

(D) Required off-street loading:

SQUARE FEET OF FLOOR AREA IN STRUCTURE	TOTAL REQUIRED SPACES OR BERTHS
0 to 10,000	NONE
10,000 to 60,000	1
Each additional 60,000 or fraction thereof	1 additional

(7) Commercial amusement (inside).

. . .

(C) Required off-street parking:

EDC recommendation:

- (i) Except otherwise provided below:
 - a. (vii) Other uses: If an SUP is required for this use, the off-street parking requirements may be established in the ordinance granting the SUP, otherwise one space per <u>100-200</u> square feet of floor area.
 - When located within a structure designated as a Recorded Texas Historic Landmark, State Antiquities Landmark, National Historic Landmark, local historic landmark, or local historic district.
- (i) Bingo parlor: one space per 50 square feet of floor area.

(ii) Bowling alley: six spaces per lane.

(iii) Children's amusement center: one space per 200 square feet of floor area.

- c. (iv) Dance Hall: one space per 25 square feet of dance floor and one space per 100 square feet of floor area for the remainder of the use. Delta credits, as defined in Section 51A-4.704(b)(4)(A), may not be used to meet this off-street parking requirement. No special exception may be granted to the parking requirements.
- d. (v) Motor track: one space per 1000 square feet of none required for the restricted track area and one space per additional 200 square feet of floor area.

(vi) Skating rink: one space per 200 square feet of floor area.

(ii) When located in an MD-1 Modified Delta Overlay, in existence on 2025 [at passing of this ordinance:

- a. (i) Bingo parlor: one space per 50 square feet of floor area.
- b. (ii) Bowling alley: six spaces per lane.
- c. (iii) Children's amusement center: one space per 200 square feet of floor area.
- d. (iv) Dance hall: one space per 25 square feet of dance floor and one space per 100 square feet of floor area for the remainder of the use. Delta credits, as defined in Section 51A-4.704(b)(4)(A), may not be used to meet this off-street parking requirement. No special exception may be granted to the parking requirements.
- e. (v) Motor track: one space per 1000 square feet of restricted track area and one space per additional 200 square feet of floor area.
- f. (vi) Skating rink: one space per 200 square feet of floor area.
- g. (vii) Other uses: If an SUP is required for this use, the off-street parking requirements may be established in the ordinance granting the SUP, otherwise one space per 100 square feet of floor area.

CPC recommendation:

(i) Except otherwise provided below:

- e. (vii) Other uses: If an SUP is required for this use, the off-street parking requirements may be established in the ordinance granting the SUP, otherwise one space per 100-200 square feet of floor area.
- f. When located within a structure designated as a Recorded Texas Historic Landmark, State Antiquities Landmark, National Historic Landmark, local historic landmark, or local historic district and within 300 feet of a single-family or duplex use, a different parking ratio may be established by an SUP for the purpose of determining if any parking is required to make the use more compatible with the surrounding area.
- (i) Bingo parlor: one space per 50 square feet of floor area.
- (ii) Bowling alley: six spaces per lane.
- (iii) Children's amusement center: one space per 200 square feet of floor area.
 - g. (iv) Dance Hall:-one space per 25 square feet of dance floor and one space per 100 square feet of floor area for the remainder of the use. Delta credits, as defined in Section 51A-4.704(b)(4)(A), may not be used to meet this off-street parking requirement. No special exception may be granted to the parking requirements.
 - h. (v) Motor track: one space per 1000 square feet of none required for the restricted track area and one space per additional 200 square feet of floor area.

(vi) Skating rink: one space per 200 square feet of floor area.

(ii) When located in an MD-1 Modified Delta Overlay, in existence on 2025 [at passing of this ordinance:

- h. (i) Bingo parlor: one space per 50 square feet of floor area.
- i. (ii) Bowling alley: six spaces per lane.
- j. (iii) Children's amusement center: one space per 200 square feet of floor area.
- k. (iv) Dance hall: one space per 25 square feet of dance floor and one space per 100 square feet of floor area for the remainder of the use. Delta credits, as defined in Section 51A-4.704(b)(4)(A), may not be used to meet this off-street parking requirement. No special exception may be granted to the parking requirements.

- I. (v) Motor track: one space per 1000 square feet of restricted track area and one space per additional 200 square feet of floor area.
- m. (vi) Skating rink: one space per 200 square feet of floor area.
- n. (vii) Other uses: If an SUP is required for this use, the off-street parking requirements may be established in the ordinance granting the SUP, otherwise one space per 100 square feet of floor area.

Staff recommendation:

(i) None required.

(i) Except otherwise provided below:

- i. (vii) Other uses: If an SUP is required for this use, the off-street parking requirements may be established in the ordinance granting the SUP, otherwise one space per 100 200 square feet of floor area.
- j. <u>When located within a structure designated as a Recorded Texas Historic Landmark, State</u> <u>Antiquities Landmark, National Historic Landmark, local historic landmark, or local historic</u> <u>district and within 300 feet of a single family or duplex use, a different parking ratio may be</u> <u>established by an SUP for the purpose of determining if any parking is required to make</u> <u>the use more compatible with the surrounding area.</u>
- (i) Bingo parlor: one space per 50 square feet of floor area.
- (ii) Bowling alley: six spaces per lane.
- (iii) Children's amusement center: one space per 200 square feet of floor area.
 - k. (iv) Dance Hall: one space per 25 square feet of dance floor and one space per 100 square feet of floor area for the remainder of the use. Delta credits, as defined in Section <u>51A-</u> <u>4.704</u>(b)(4)(A), may not be used to meet this off street parking requirement. No special exception may be granted to the parking requirements.
 - I. (v) Motor track: one space per 1000 square feet of none required for the restricted track area and one space per additional 200 square feet of floor area.
- (vi) Skating rink: one space per 200 square feet of floor area.

<u>(ii)</u> When located in an MD-1 Modified Delta Overlay, in existence on 2025 [at passing of this ordinance:

- o. (i) Bingo parlor: one space per 50 square feet of floor area.
- p. (ii) Bowling alley: six spaces per lane.
- q. (iii) Children's amusement center: one space per 200 square feet of floor area.
- r. (iv) Dance hall: one space per 25 square feet of dance floor and one space per 100 square feet of floor area for the remainder of the use. Delta credits, as defined in Section 51A-4.704(b)(4)(A), may not be used to meet this off street parking requirement. No special exception may be granted to the parking requirements.
- s. (v) Motor track: one space per 1000 square feet of restricted track area and one space per additional 200 square feet of floor area.
- t. (vi) Skating rink: one space per 200 square feet of floor area.
- u. (vii) Other uses: If an SUP is required for this use, the off-street parking requirements may be established in the ordinance granting the SUP, otherwise one space per 100 square feet of floor area.

(D) Required off-street loading:

SQUARE FEET OF FLOOR AREA IN STRUCTURE	TOTAL REQUIRED SPACES OR BERTHS
0 to 10,000	NONE
10,000 to 60,000	1
Each additional 60,000 or fraction thereof	1 additional

(8) Commercial amusement (outside).

• • •

(C) Required off-street parking:

EDC recommendation:

- (i) Except otherwise provided below:
- a. If an SUP is required for this use, the off-street parking requirement may be established by the ordinance granting the SUP, otherwise one space per 200 square feet of floor area, plus one space per 400 square feet of site area exclusive of parking area.
- When located within a structure designated as a Recorded Texas Historic Landmark, State Antiquities Landmark, National Historic Landmark, local historic landmark, or local historic district.

(ii) When located in an MD-1 Modified Delta Overlay, in existence on 2025 [at passing of this ordinance: If an SUP is required for this use, the off-street parking requirement may be established by the ordinance granting the SUP, otherwise one space per 200 square feet of floor area, plus one space per 400 square feet of site area exclusive of parking area.

CPC recommendation:

- (i) Except otherwise provided below:
- e. If an SUP is required for this use, the off-street parking requirement may be established by the ordinance granting the SUP, otherwise one space per 200 square feet of floor area, plus one space per 400 square feet of site area exclusive of parking area.
- d. <u>When located within a structure designated as a Recorded Texas Historic Landmark, State</u> <u>Antiquities Landmark, National Historic Landmark, local historic landmark, or local historic</u> <u>district and within 300 feet of a single-family or duplex use, a different parking ratio may be</u> <u>established by an SUP for the purpose of determining if any parking is required to make the</u> <u>use more compatible with the surrounding area.</u>

(ii) When located in an MD-1 Modified Delta Overlay, in existence on 2025 [at passing of this ordinance: If an SUP is required for this use, the off-street parking requirement may be established by the ordinance granting the SUP, otherwise one space per 200 square feet of floor area, plus one space per 400 square feet of site area exclusive of parking area.

Staff recommendation:

- (i) None required.
- (i) Except otherwise provided below:
- e. If an SUP is required for this use, the off-street parking requirement may be established by the ordinance granting the SUP, otherwise one space per 200 square feet of floor area, plus one space per 400 square feet of site area exclusive of parking area.

f. <u>When located within a structure designated as a Recorded Texas Historic Landmark, State</u> <u>Antiquities Landmark, National Historic Landmark, local historic landmark, or local historic</u> <u>district and within 300 feet of a single family or duplex use, a different parking ratio may be</u> <u>established by an SUP for the purpose of determining if any parking is required to make the</u> <u>use more compatible with the surrounding area.</u>

(ii) When located in an MD-1 Modified Delta Overlay, in existence on 2025 [at passing of this ordinance: If an SUP is required for this use, the off-street parking requirement may be established by the ordinance granting the SUP, otherwise one space per 200 square feet of floor area, plus one space per 400 square feet of site area exclusive of parking area.

(D) Required off-street loading:

SQUARE FEET OF FLOOR AREA IN STRUCTURE	TOTAL REQUIRED SPACES OR BERTHS
0 to 10,000	NONE
10,000 to 60,000	1
Each additional 60,000 or fraction thereof	1 additional

(8.1) Commercial motor vehicle parking.

...

- (C) Required off-street parking: None.
- (D) Required off-street loading: None.
- (9) <u>Commercial parking lot or garage</u>.

. . .

(C) Required off-street parking: None; however, if this use is in the central business district, offstreet stacking spaces or passenger unloading zones may need to be provided. For more information regarding off-street parking in the central business district, see Section <u>51A-4.306</u>.

- (D) Required off-street loading: None.
- (9.1) Convenience store with drive-through.

• • •

(C) Required off-street parking:

(i) Except otherwise provided below, none. One space per 200 square feet of floor area.

CPC recommendation:

(ii) When located in an MD-1 Modified Delta Overlay, in existence on 2025 [at passing of this ordinance: One space per 200 square feet of floor area.

Staff recommendation:

(ii) When located in an MD-1 Modified Delta Overlay, in existence on 2025 [at passing of this ordinance: One space per 200 square feet of floor area.

- (D) Required off-street loading: One space.
- (10) Drive-in theater.
 - ...

(C) Required off-street parking: <u>None</u>. <u>Six parking spaces</u>. The number of stacking spaces must equal ten percent of the number of the theater's stalls.

- (D) Required off-street loading: None.
- (11) Dry cleaning or laundry store.
 - . . .
 - (C) Required off-street parking:

(i) Except otherwise provided below, none. One space per 200 square feet of floor area. If more than ten off-street parking spaces are required provided for this use, handicapped parking must be provided pursuant to Section <u>51A-4.305</u>.

CPC recommendation:

(ii) When located in an MD-1 Modified Delta Overlay, in existence on 2025 [at passing of this ordinance: One space per 200 square feet or floor area. If more than ten off-street parking spaces are required for this use, handicapped parking must be provided pursuant to Section <u>51A-4.305</u>.

Staff recommendation:

(ii) When located in an MD-1 Modified Delta Overlay, in existence on 2025 [at passing of this ordinance: One space per 200 square feet or floor area. If more than ten off-street parking spaces are required for this use, handicapped parking must be provided pursuant to Section <u>51A-4.305</u>.

- (D) Required off-street loading: One space.
- (12) Furniture store.
 - • •
 - (C) Required off-street parking:

(i) Except otherwise provided below, none. One space per 500 square feet of floor area open to the public. One space per 1,000 square feet of floor area for storage or warehouse areas not open to the public.

CPC recommendation:

(ii) When located in an MD-1 Modified Delta Overlay, in existence on 2025 [at passing of this ordinance: One space per 500 square feet of floor area open to the public. One space per 1,000 square feet of floor area for storage or warehouse areas not open to the public.

Staff recommendation:

(ii) When located in an MD-1 Modified Delta Overlay, in existence on 2025 [at passing of this ordinance: One space per 500 square feet of floor area open to the public. One space per 1,000 square feet of floor area for storage or warehouse areas not open to the public.

(D) Required off-street loading:

SQUARE FEET OF FLOOR AREA IN STRUCTURE	TOTAL REQUIRED SPACES OR BERTHS
0 to 60,000	1
Each additional 60,000 or fraction thereof	1 additional

- (13) General merchandise or food store 3,500 square feet or less.
 - (C) Required off-street parking:

(i) Except otherwise provided below, none. One space per 200 square feet of floor area.

CPC recommendation:

. . .

(ii) When located in an MD-1 Modified Delta Overlay, in existence on 2025 [at passing of this ordinance: One space per 200 square feet of floor area.

Staff recommendation:

(ii) When located in an MD-1 Modified Delta Overlay, in existence on 2025 [at passing of this ordinance: One space per 200 square feet of floor area.

- (D) Required off-street loading: One space.
- (14) General merchandise or food store greater than 3,500 square feet.
 - •••
 - (C) Required off-street parking:

(i) Except otherwise provided below, none. One space per 200 square feet of floor area for uses with less than 10,000 square feet of floor area. One space per 220 square feet of floor area for uses with a floor area of 10,000 square feet or greater, but less than 40,000 square feet of floor area. One space per 250 square feet of floor area for uses with a floor area of 40,000 square feet of floor area for uses with a floor area of 40,000 square feet of floor area.

(ii) When located in an MD-1 Modified Delta Overlay, in existence on 2025 [at passing of this ordinance: One space per 200 square feet of floor area for uses with less than 10,000 square feet of floor area. One space per 220 square feet of floor area for uses with a floor area of 10,000 square feet or greater, but less than 40,000 square feet of floor area. One space per 250 square feet of floor area for uses with a floor area of 40,000 square feet or greater, but less than 100,000 square feet of floor area for uses with a floor area of 40,000 square feet or greater, but less than 100,000 square feet of floor area.

(D) Required off-street loading:

SQUARE FEET OF FLOOR AREA IN STRUCTURE	TOTAL REQUIRED SPACES OR BERTHS
0 to 60,000	1
Each additional 60,000 or fraction thereof	1 additional

(14.1) General merchandise or food store 100,000 square feet or more.

...

- (C) Required off-street parking: None. One space per 300 square feet of floor area.
- (D) Required off-street loading:

SQUARE FEET OF FLOOR AREA IN STRUCTURE	TOTAL REQUIRED SPACES OR BERTHS
100,000 to 150,000	3
Each additional 50,000 or fraction thereof	1 additional

(15) Home improvement center, lumber, brick or building materials sales yard.

...

(C) Required off-street parking: <u>None.</u> One space per 275 square feet of retail floor area, plus one space per 1,000 square feet of site area exclusive of parking area.

(D) Required off-street loading:

SQUARE FEET OF FLOOR AREA IN STRUCTURE	TOTAL REQUIRED SPACES OR BERTHS
0 to 10,000	NONE
10,000 to 50,000	1
50,000 to 100,000	2
Each additional 100,000 or fraction thereof	1 additional

(16) Household equipment and appliance repair.

•••

- (C) Required off-street parking: None. One space per 200 square feet of floor area.
- (D) Required off-street loading:

SQUARE FEET OF FLOOR AREA IN STRUCTURE	TOTAL REQUIRED SPACES OR BERTHS
0 to 10,000	NONE
10,000 to 60,000	1
Each additional 60,000 or fraction thereof	1 additional

(17) Liquor store.

...

(C) Required off-street parking:

(i) Except otherwise provided below, none. One space per 200 square feet of floor area.

CPC recommendation:

(ii) When located in an MD-1 Modified Delta Overlay, in existence on 2025 [at passing of this ordinance: One space per 200 square feet of floor area.

Staff recommendation:

(ii) When located in an MD-1 Modified Delta Overlay, in existence on 2025 [at passing of this ordinance: One space per 200 square feet of floor area.

(D) Required off-street loading:

SQUARE FEET OF FLOOR AREA IN STRUCTURE	TOTAL REQUIRED SPACES OR BERTHS
0 to 60,000	1
Each additional 100,000 or fraction thereof	1 additional

(18) Mortuary, funeral home, or commercial wedding chapel.

...

(C) Required off-street parking:

(i) Except otherwise provided below, none. (i) One space per 300 square feet of floor area other than the chapel, plus one space for each two seats in the chapel. Up to 50 percent of the required off-street parking for this use may be tandem spaces.

(ii) If all spaces provided are non-tandem, the off street parking requirement for this use is one space per 500 feet of floor area other than the chapel, plus one space for each two seats in the chapel.

CPC recommendation:

(ii) When located in an MD-1 Modified Delta Overlay, in existence on 2025 [at passing of this ordinance:

- i. One space per 300 square feet of floor area other than the chapel, plus one space for each two seats in the chapel. Up to 50 percent of the required off-street parking for this use may be tandem spaces.
- ii. If all spaces provided are non-tandem, the off-street parking requirement for this use is one space per 500 feet of floor area other than the chapel, plus one space for each two seats in the chapel.

Staff recommendation:

(ii) When located in an MD-1 Modified Delta Overlay, in existence on 2025 [at passing of this ordinance:
 i. One space per 300 square feet of floor area other than the chapel, plus one space for each two seats in the chapel. Up to 50 percent of the required off-street parking for this use may be tandem spaces.
 ii. If all spaces provided are non-tandem, the off-street parking requirement for this use is one space per 500 feet of floor area other than the chapel, plus one space for each two seats in the chapel.

(D) Required off-street loading:

SQUARE FEET OF FLOOR AREA IN STRUCTURE	TOTAL REQUIRED SPACES OR BERTHS
0 to 10,000	NONE
10,000 to 60,000	1
Each additional 60,000 or fraction thereof	1 additional

(19) Motor vehicle fueling station.

...

(C) Required off-street parking:

(i) Except otherwise provided below, none. Two spaces.

CPC recommendation:

(ii) When located in an MD-1 Modified Delta Overlay, in existence on 2025 [at passing of this ordinance: Two spaces.

Staff recommendation:

(ii) When located in an MD-1 Modified Delta Overlay, in existence on 2025 [at passing of this ordinance: Two spaces.

(D) Required off-street loading: Sufficient space must be provided to allow for the unloading of a fuel truck.

(20) Nursery, garden shop, or plant sales.

• • •

(C) Required off-street parking:

(i) Except otherwise provided below, none. One space per 500 square feet of floor area, plus one space per 2,000 square feet of outside sales and display area.

CPC recommendation:

(ii) When located in an MD-1 Modified Delta Overlay, in existence on 2025 [at passing of this ordinance: One space per 500 square feet of floor area, plus one space per 2,000 square feet of outside sales and display area.

Staff recommendation:

(ii) When located in an MD-1 Modified Delta Overlay, in existence on 2025 [at passing of this ordinance: One space per 500 square feet of floor area, plus one space per 2,000 square feet of outside sales and display area.

(D) Required off-street loading:

SQUARE FEET OF SALES AREA	TOTAL REQUIRED SPACES OR BERTHS
0 to 60,000	1
Each additional 60,000 or fraction thereof	1 additional

- (21) Outside sales.
 - •••
 - (C) Required off-street parking: None. One space per 200 square feet of sales area.
 - (D) Required off-street loading: None.
- (21.1) Paraphernalia shop.
 - ...
 - (C) Required off-street parking:

(i) Except otherwise provided below, none. One space per 200 square feet of floor area.

CPC recommendation:

(ii) When located in an MD-1 Modified Delta Overlay, in existence on 2025 [at passing of this ordinance: One space for each 200 square feet of floor area.

Staff recommendation:

(ii) When located in an MD-1 Modified Delta Overlay, in existence on 2025 [at passing of this ordinance: One space for each 200 square feet of floor area.

- (D) Required off-street loading: One space.
- (22) Pawn shop.
 - •••
 - (C) Required off-street parking:

(i) Except otherwise provided below, none. One space per 200 square feet of floor area.

CPC recommendation:

(ii) When located in an MD-1 Modified Delta Overlay, in existence on 2025 [at passing of this ordinance: One space for each 200 square feet of floor area.

Staff recommendation:

(ii) When located in an MD-1 Modified Delta Overlay, in existence on 2025 [at passing of this ordinance: One space for each 200 square feet of floor area.

(D) Required off-street loading:

SQUARE FEET OF FLOOR AREA IN STRUCTURE	TOTAL REQUIRED SPACES OR BERTHS
0 to 10,000	NONE
10,000 to 60,000	1
Each additional 60,000 or fraction thereof	1 additional

(23) Personal service use.

...

(C) Required off-street parking:

(i) Except otherwise provided below, none. One space per 200 square feet of floor area.

CPC recommendation:

(ii) When located in an MD-1 Modified Delta Overlay, in existence on 2025 [at passing of this ordinance: One space for each 200 square feet of floor area.

Staff recommendation:

(ii) When located in an MD-1 Modified Delta Overlay, in existence on 2025 [at passing of this ordinance: One space for each 200 square feet of floor area.

(D) Required off-street loading:

SQUARE FEET OF FLOOR AREA IN STRUCTURE	TOTAL REQUIRED SPACES OR BERTHS
0 to 10,000	NONE
10,000 to 60,000	1
Each additional 60,000 or fraction thereof	1 additional

(24) Restaurant without drive-in or drive-through service.

•••

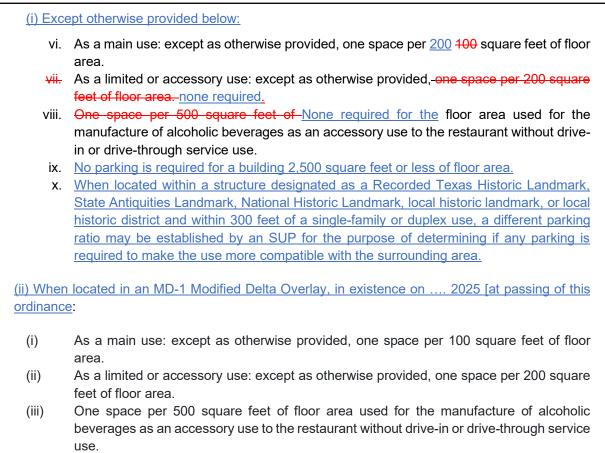
(C) Required off-street parking:

EDC recommendation:

(i) Except otherwise provided below:

- i. As a main use: except as otherwise provided, one space per 200 100 square feet of floor area.
- ii. As a limited or accessory use: except as otherwise provided, one space per 200 square feet of floor area. none required.
- iii. One space per 500 square feet of <u>None required for the</u> floor area used for the manufacture of alcoholic beverages as an accessory use to the restaurant without drive-in or drive-through service use.
- iv. No parking is required for the first 2,500 square feet of floor area used for restaurant use.
- v. When located within a structure designated as a Recorded Texas Historic Landmark, State Antiquities Landmark, National Historic Landmark, local historic landmark, or local historic district.

CPC recommendation:



Staff recommendation:

(i) None required.

(i) Except otherwise provided below:

- xi. As a main use: except as otherwise provided, one space per 200 100 square feet of floor area.
- xii. As a limited or accessory use: except as otherwise provided, one space per 200 square feet of floor area. <u>none required.</u>
- xiii. One space per 500 square feet of <u>None required for the</u> floor area used for the manufacture of alcoholic beverages as an accessory use to the restaurant without drivein or drive-through service use.

xiv. No parking is required for a building 2,500 square feet or less of floor area.

xv. When located within a structure designated as a Recorded Texas Historic Landmark, State Antiquities Landmark, National Historic Landmark, local historic landmark, or local historic district and within 300 feet of a single-family or duplex use, a different parking ratio may be established by an SUP for the purpose of determining if any parking is required to make the use more compatible with the surrounding area.

(ii) When located in an MD-1 Modified Delta Overlay, in existence on 2025 [at passing of this ordinance.

- (iv) As a main use: except as otherwise provided, one space per 100 square feet of floor area.
- (v) As a limited or accessory use: except as otherwise provided, one space per 200 square feet of floor area.
- (vi) One space per 500 square feet of floor area used for the manufacture of alcoholic beverages as an accessory use to the restaurant without drive-in or drive-through service use.
- (D) Required off-street loading:

SQUARE FEET OF FLOOR AREA IN STRUCTURE	TOTAL REQUIRED SPACES OR BERTHS
0 to 5,000	NONE
5,000 to 25,000	1
25,000 to 50,000	2
Each additional 50,000 or fraction thereof	1 additional

- (25) Restaurant with drive-in or drive-through service.
 - •••
 - (C) Required off-street parking:

EDC recommendation:

(i) Except otherwise provided below:

- (a) Except as otherwise provided, one space per 200 100 square feet of floor area; with a minimum of four spaces. See additional provisions in [Subparagraph (E)] for off-street stacking requirements. See Section 51A-4.304 for more information regarding off-street stacking spaces generally.
- (b) One space per 500 square feet of <u>None required for the</u> floor area used for the manufacture of alcoholic beverages as an accessory use to the restaurant without drive-in or drive-through service use.
- (c) No parking is required for the first 2,500 square feet of floor area of restaurant use.
- (d) When located within a structure designated as a Recorded Texas Historic Landmark, State Antiquities Landmark, National Historic Landmark, local historic landmark, or local historic district.

(ii) When located in an MD-1 Modified Delta Overlay, in existence on 2025 [at passing of this ordinance:

- (a) Except as otherwise provided, one space per 100 square feet of floor area; with a minimum of four spaces. See additional provisions [Subparagraph (E)] for off-street stacking requirements. See Section <u>51A-4.304</u> for more information regarding off-street stacking spaces generally.
- (b) One space per 500 square feet of floor area used for the manufacture of alcoholic beverages as an accessory use to the restaurant with drive-in or drive-through service use.

CPC recommendation:

(i) Except otherwise provided below:

- (a) Except as otherwise provided, one space per 200 100 square feet of floor area; with a minimum of four spaces. See additional provisions in [Subparagraph (E)] for off-street stacking requirements. See Section 51A-4.304 for more information regarding off-street stacking spaces generally.
- (b) One space per 500 square feet of <u>None required for the</u> floor area used for the manufacture of alcoholic beverages as an accessory use to the restaurant without drive-in or drive-through service use.
- (c) No parking is required for a building 2,500 square feet or less of floor area.
- (d) When located within a structure designated as a Recorded Texas Historic Landmark, State Antiquities Landmark, National Historic Landmark, local historic landmark, or local historic district and within 300 feet of a single-family or duplex use, a different parking ratio may be established by an SUP for the purpose of determining if any parking is required to make the use more compatible with the surrounding area.

(ii) When located in an MD-1 Modified Delta Overlay, in existence on 2025 [at passing of this ordinance:

- (a) Except as otherwise provided, one space per 100 square feet of floor area; with a minimum of four spaces. See additional provisions [Subparagraph (E)] for off-street stacking requirements. See Section <u>51A-4.304</u> for more information regarding off-street stacking spaces generally.
- (b) One space per 500 square feet of floor area used for the manufacture of alcoholic beverages as an accessory use to the restaurant with drive-in or drive-through service use.

Staff recommendation:

<u>(i) Non</u>	ie required.
<u>(i) Exc</u>	ept otherwise provided below:
i	Except as otherwise provided, one space per <u>200</u> 100 square feet of floor area; with a minimum of four spaces. See additional provisions <u>in</u> -[Subparagraph (E)] for off-street stacking requirements. See Section <u>51A-4.304</u> for more information regarding off-street stacking spaces generally.
ii.	One space per 500 square feet of <u>None required for the</u> floor area used for the
	manufacture of alcoholic beverages as an accessory use to the restaurant without drive-
	in or drive-through service use.
iii	<u>No parking is required for a building 2,500 square feet or less of floor area.</u>
iv.	<u>When located within a structure designated as a Recorded Texas Historic Landmark,</u>
	State Antiquities Landmark, National Historic Landmark, local historic landmark, or local
	historic district and within 300 feet of a single family or duplex use, a different parking
	ratio may be established by an SUP for the purpose of determining if any parking is
	required to make the use more compatible with the surrounding area.
(ii) Wh	en located in an MD-1 Modified Delta Overlay, in existence on 2025 [at passing of this
ordina	nce:
ł. –	Except as otherwise provided, one space per 100 square feet of floor area; with a
	minimum of four spaces. See additional provisions [Subparagraph (E)] for off-street

stacking requirements. See Section <u>51A-4.304</u> for more information regarding off-street stacking spaces generally.

- ii. One space per 500 square feet of floor area used for the manufacture of alcoholic beverages as an accessory use to the restaurant with drive in or drive through service use.
- (D) Required off-street loading:

SQUARE FEET OF FLOOR AREA IN STRUCTURE	TOTAL REQUIRED SPACES OR BERTHS
0 to 5,000	NONE
5,000 to 25,000	1
25,000 to 50,000	2
Each additional 50,000 or fraction thereof	1 additional

(E) Additional provisions:

(i) The sale and service of alcoholic beverages in conjunction with the operation of this use is allowed generally, but may be prohibited if this use is located in a liquor control overlay district. See Section <u>51A-4.503</u>.

(ii) The total number of stacking spaces required for this use is as follows:

NO. OF DRIVE-THROUGH WINDOWS	TOTAL NUMBER OF STACKING SPACES REQUIRED
1	6
2	8
Each additional drive-through window	4 additional

(iii) A remote order station, if any, must be set back at least 27 feet from all streets that allow direct access to the station.

- (26) Surface parking.
- •••

. . .

- (C) Required off-street parking: None.
- (D) Required off-street loading: None.
- (27) Swap or buy shop.
 - (C) Required off-street parking:

(i) Except otherwise provided below, none. One space per 200 square feet of floor area.

CPC recommendation:

(ii) When located in an MD-1 Modified Delta Overlay, in existence on 2025 [at passing of this ordinance: One space for each 200 square feet of floor area.

Staff recommendation:

(ii) When located in an MD-1 Modified Delta Overlay, in existence on 2025 [at passing of this ordinance: One space for each 200 square feet of floor area.

(D) Required off-street loading:

SQUARE FEET OF FLOOR AREA IN STRUCTURE	TOTAL REQUIRED SPACES OR BERTHS
0 to 10,000	NONE
10,000 to 60,000	1
Each additional 60,000 or fraction thereof	1 additional

- (28) Taxidermist.
 - ...
 - (C) Required off-street parking: None. One space per 600 square feet of floor area.
 - (D) Required off-street loading:

SQUARE FEET OF FLOOR AREA IN STRUCTURE	TOTAL REQUIRED SPACES OR BERTHS
0 to 10,000	NONE
10,000 to 60,000	1
Each additional 60,000 or fraction thereof	1 additional

(29) <u>Temporary retail use</u>.

• • •

(C) Required off-street parking:

(i) Except otherwise provided below, none. One space per 500 square feet of floor area.

CPC recommendation:

(ii) When located in an MD-1 Modified Delta Overlay, in existence on 2025 [at passing of this ordinance: One space for each 500 square feet of floor area.

Staff recommendation:

(ii) When located in an MD-1 Modified Delta Overlay, in existence on 2025 [at passing of this ordinance: One space for each 500 square feet of floor area.

- (D) Required off-street loading: One space.
- (E) Additional provisions:

(i) Off-street parking and loading requirements for this use may be satisfied by using existing parking and loading spaces for other uses located within 500 feet of the temporary retail use, or by providing temporary parking and loading spaces that do not strictly comply with the

construction and maintenance provisions for off-street parking and loading in this chapter. The operator of this use has the burden of demonstrating to the satisfaction of the building official that temporary off-street parking or loading spaces: are adequately designed to accommodate the loading needs of the temporary retail use without adversely affecting surrounding uses.

(aa) are adequately designed to accommodate the parking and loading needs of the temporary retail use; and

(bb) will not adversely affect surrounding uses.

- (30) <u>Theater</u>.
 - •••
 - (C) Required off-street parking:

(i) Except otherwise provided below, none. One space per 28 square feet of seating area.

CPC recommendation:

(ii) When located in an MD-1 Modified Delta Overlay, in existence on 2025 [at passing of this ordinance: One space per 28 square feet of seating area.

Staff recommendation:

(ii) When located in an MD-1 Modified Delta Overlay, in existence on 2025 [at passing of this ordinance: One space per 28 square feet of seating area.

(D) Required off-street loading:

SQUARE FEET OF FLOOR AREA IN STRUCTURE	TOTAL REQUIRED SPACES OR BERTHS
0 to 10,000	NONE
10,000 to 60,000	1
Each additional 60,000 or fraction thereof	1 additional

(30.1) Truck stop.

•••

(C) Required off-street parking: None. Two spaces.

(D) Required off-street loading: Sufficient space must be provided to allow for the unloading of a fuel truck.

(31) Vehicle display, sales, and service.

•••

(C) Required off-street parking:

(i) Except otherwise provided below, none. One space per 500 square feet of floor and site area exclusive of parking area.

CPC recommendation:

(ii) When located in an MD-1 Modified Delta Overlay, in existence on 2025 [at passing of this ordinance: One space per 500 square feet of floor and site area exclusive of parking area.

Staff recommendation:

(ii) When located in an MD-1 Modified Delta Overlay, in existence on 2025 [at passing of this ordinance: One space per 500 square feet of floor and site area exclusive of parking area.

(D) Required off-street loading:

SQUARE FEET OF FLOOR AREA IN STRUCTURE	TOTAL REQUIRED SPACES OR BERTHS
0 to 10,000	NONE
10,000 to 60,000	1
Each additional 60,000 or fraction thereof	1 additional

- (E) Additional provisions:
 - (i) The weight of each vehicle displayed or sold under this use may not exceed 6,000 pounds.

(ii) Outside display and storage of new or used vehicles for sale is permitted under this use without visual screening.

(iii) New or used vehicles for sale may be displayed or stored in the required front yard under this use.

(iv) If an inoperable or wrecked motor vehicle remains outside on the premises for more than 24 hours, the premises is an outside salvage or reclamation use. However, a premise is not an outside salvage or reclamation use if the premise stores not more than four inoperable or wrecked motor vehicles each of which having a valid state registration, current safety inspection certificate, and documentary record of pending repairs or other disposition, and if the premise has a current certificate of occupancy for a motor vehicle related use.

(v) Vehicles being displayed, sold, serviced, or repaired must be parked on site.

SEC. 51A-4.211. TRANSPORTATION USES.

- (1) Airport or landing field.
 - • •
 - (C) Required off-street parking: None. One space per 200 square feet of terminal building floor area.
 - (D) Required off-street loading:

SQUARE FEET OF FLOOR AREA IN STRUCTURE	TOTAL REQUIRED SPACES OR BERTHS
0 to 10,000	NONE
10,000 to 50,000	1
50,000 to 100,000	2
Each additional 100,000 or fraction thereof	1 additional

(2) Commercial bus station or terminal.

...

(C) Required off-street parking: <u>None.</u> One space per 200 square feet of building floor area plus one space per five seats of manufacturer's rated seating capacity for the maximum number of vehicles on site during any one hour time period.

(D) Required off-street loading: None. <u>Areas of anticipated loading and unloading must be identified at</u> time of permitting.

- (3) Heliport.
 - • •

(C) Required off-street parking: <u>None.</u> One space per 600 square feet of building floor area; a minimum of four spaces is required.

- (D) Required off-street loading: None.
- (4) <u>Helistop</u>.
 - •••
 - (C) Required off-street parking: None. Two spaces.
 - (D) Required off-street loading: None.
- (5) Private street or alley.
- ...
 - (C) Required off-street parking: None.
 - (D) Required off-street loading: See Section 51A-4.303.
- (6) Railroad passenger station.
 - ...
 - (C) Required off-street parking: None. One space per 200 square feet of terminal building floor area.
 - (D) Required off-street loading: None.

SQUARE FEET OF FLOOR AREA IN STRUCTURE	TOTAL REQUIRED SPACES OR BERTHS
0 to 50,000	NONE
50,000 to 150,000	1
Each additional 100,000 or fraction thereof	1 additional

(7) Railroad yard, roundhouse, or shops.

• • •

(C) Required off-street parking: <u>None.</u> One space for each 500 square feet of floor area of roundhouse and shops.

(D) Required off-street loading: None.

(8) STOL (short takeoff or landing) port.

•••

(C) Required off-street parking: <u>None.</u> One space for each 200 square feet of terminal building floor area; a minimum of five spaces is required.

- (D) Required off-street loading: None.
- (9) Transit passenger shelter.
 - (C) Required off-street parking: None.
 - (D) Required off-street loading: None.
- (10) Transit passenger station or transfer center.

...

(C) Required off-street parking: None required in central area districts. In all other districts, the offstreet parking requirements for each site shall be determined during the site review process and incorporated into the specific use permit ordinance or city council resolution, whichever is applicable.

(D) Required off-street loading: None.

SEC. 51A-4.212. UTILITY AND PUBLIC SERVICE USES.

- (1) Commercial radio or television transmitting station.
 - ...
 - (C) Required off-street parking: None. One space per 1,000 square feet of floor area.
 - (D) Required off-street loading: None.
- (2) Electrical generating plant.
 - ...
 - (C) Required off-street parking: None. One space per 1,000 square feet of floor area.
 - (D) Required off-street loading:

SQUARE FEET OF FLOOR AREA IN STRUCTURE	TOTAL REQUIRED SPACES OR BERTHS
0 to 10,000	NONE
10,000 to 50,000	1
50,000 to 100,000	2
Each additional 100,000 or fraction thereof	1 additional

(3) Electrical substation.

• • •

(C) Required off-street parking: None. Two spaces.

- (D) Required off-street loading: None.
- (4) Local utilities.
 - ...
 - (C) Required off-street parking: None.

(i) Utility services: None

(ii) Communications exchange facility: One space per 5,000 square feet of floor area, except that one space per 333 square feet is required for any floor area used for office space.

- (D) Required off-street loading:
 - (i) Utility services: None.
 - (ii) Communications exchange facility:

SQUARE FEET OF FLOOR AREA IN STRUCTURE	TOTAL REQUIRED SPACES OR BERTHS
0 to 50,000	NONE
50,000 to 150,000	1
Each additional 100,000 or fraction thereof	1 additional

(5) Police or fire station.

...

(C) Required off-street parking: None.

(i) Police station: One space per 150 square feet of floor area.

(ii) Fire station: Five spaces plus one additional space per bed.

(D) Required off-street loading: One space.

(6) Post office.

• • •

- (C) Required off-street parking: None. One space per 200 square feet of floor area.
- (D) Required off-street loading:

SQUARE FEET OF FLOOR AREA IN STRUCTURE	TOTAL REQUIRED SPACES OR BERTHS
0 to 10,000	NONE
10,000 to 50,000	1
50,000 to 100,000	2
Each additional 100,000 or fraction thereof	1 additional

(7) Radio, television, or microtower.

...

- (C) Required off-street parking: None. Two space.
- (D) Required off-street loading: None.
- (8) Refuse transfer station.

...

(C) Required off-street parking: <u>None.</u> One space per 1,000 square feet of site area exclusive of parking area.

- (D) Required off-street loading: None.
- (9) <u>Sanitary landfill</u>.
 - (C) Required off-street parking: None.
 - (D) Required off-street loading: None.
- (10) Sewage treatment plant.
 - •••
 - (C) Required off-street parking: None. One space for each million gallons of capacity.
 - (D) Required off-street loading: None.
- (10.1) Tower/antenna for cellular communication.
 - ...

(C) Required off-street parking: None. required for temporary cellular units. One space if the cellular communication tower/antenna has an auxiliary building housing electronic and communication equipment ("auxiliary building") greater than 120 square feet. Physically separate auxiliary buildings will not be aggregated to determine the area of an auxiliary building for the purpose of determining required off-street parking requirements.

- (D) Required off-street loading: None.
- (11) <u>Utility or government installation other than listed</u>.
 - • •

(C) Required off-street parking: <u>None.</u> The ratio of the use that the building official determines is the most equivalent to the proposed use in terms of function. If a specific use permit is required, the off-street parking regulations may be established in the ordinance granting the permit. In such cases, the city council shall consider the degree to which the use would create traffic hazards or congestion given the capacity of nearby streets, the trip generation characteristics of the use, the availability of public transit and the likelihood of its use, and the feasibility of traffic mitigation measures.

(D) Required off-street loading: None.

SEC. 51A-4.213. WHOLESALE, DISTRIBUTION, AND STORAGE USES.

(1) Auto auction.

• • •

(C) Required off-street parking: <u>None.</u> One space per 500 square feet of site area exclusive of parking area.

(D) Required off-street loading:

SQUARE FEET OF FLOOR AREA IN STRUCTURE	TOTAL REQUIRED SPACES OR BERTHS
0 to 10,000	NONE
10,000 to 60,000	1
Each additional 60,000 or fraction thereof	1 additional

(E) Vehicles being displayed, sold, serviced, or repaired must be parked on site.

- (2) Building mover's temporary storage yard.
- •••
- (C) Required off-street parking: None.
- (D) Required off-street loading: None.
- (3) Contractor's maintenance yard.
 - ...

(C) Required off-street parking: <u>None.</u> One space per 2.000 square feet of site area exclusive of parking area; a minimum of four spaces is required.

- (D) Required off-street loading: None.
- (4) Freight terminal.

...

- (C) Required off-street parking: None. One space per 1,000 square feet of floor area.
- (D) Required off-street loading:

SQUARE FEET OF FLOOR AREA IN STRUCTURE	TOTAL REQUIRED SPACES OR BERTHS
0 to 10,000	NONE
10,000 to 50,000	1
50,000 to 100,000	2
Each additional 100,000 or fraction thereof	1 additional

(5) Livestock auction pens or sheds.

...

(C) Required off-street parking: <u>None.</u> One space per 28 square feet of seating area, plus one space per 600 square feet of sales area.

(D) Required off-street loading:

SQUARE FEET OF FLOOR AREA IN STRUCTURE	TOTAL REQUIRED SPACES OR BERTHS
0 to 10,000	NONE
10,000 to 50,000	1
50,000 to 100,000	2
Each additional 100,000 or fraction thereof	1 additional

(6) Manufactured building sales lot.

•••

(C) Required off-street parking: <u>None.</u> One space per 200 square feet of office floor area. A minimum of four spaces must be provided.

(D) Required off-street loading:

SQUARE FEET OF FLOOR AREA IN STRUCTURE	TOTAL REQUIRED SPACES OR BERTHS
0 to 10,000	NONE
10,000 to 60,000	1
Each additional 60,000 or fraction thereof	1 additional

(7) <u>Mini-warehouse</u>.

• • •

(C) Required off-street parking: <u>None.</u> A minimum of six spaces required. Spaces may not be used for outside storage, vehicle storage, or parking for vehicles for rent.

(D) Required off-street loading:

SQUARE FEET OF FLOOR AREA IN STRUCTURE	TOTAL REQUIRED SPACES OR BERTHS
0 to 10,000	NONE
10,000 to 50,000	1
50,000 to 100,000	2
Each additional 100,000 or fraction thereof	1 additional

(8) Office showroom/warehouse.

•••

(C) <u>Required o</u> Off-street parking:- <u>None</u>.

Required off-street parking:

(i) Office: One space per 333 square feet of floor area

(ii) Showroom/warehouse: One space per 1,000 square feet of floor area for the first 20,000 square feet of floor area. One space per 4,000 square feet of floor area in excess of 20,000 square feet.

(D) Required off-street loading:

SQUARE FEET OF FLOOR AREA IN STRUCTURE	TOTAL REQUIRED SPACES OR BERTHS
0 to 10,000	NONE
10,000 to 50,000	1
50,000 to 100,000	2
Each additional 100,000 or fraction thereof	1 additional

(9) Outside storage.

...

(C) Required off-street parking: <u>None</u>. One space for each 5,000 square feet of site area exclusive of parking area up to a maximum of five required spaces; a minimum of one space is required.

(D) Required off-street loading:

SQUARE FEET OF FLOOR AREA IN STRUCTURE	TOTAL REQUIRED SPACES OR BERTHS
0 to 10,000	NONE
10,000 to 50,000	1
50,000 to 100,000	2
Each additional 100,000 or fraction thereof	1 additional

(10) <u>Petroleum product storage and wholesale</u>.

•••

(C) Required off-street parking: <u>None.</u> One space for each 2,000 square feet of site area exclusive of parking area; a minimum of four spaces required.

(11) Recycling buy-back center.

• • •

- (C) Required off-street parking: None. One space per 500 square feet of floor area.
- (D) Required off-street loading: None.
- (11.1) <u>Recycling collection center</u>.

• • •

(C) Required off-street parking: <u>None.</u> A minimum of one space is required. If the use is operated by an attendant, one additional space is required.

- (D) Required off-street loading: None.
- (11.2) <u>Recycling drop-off container</u>.

...

- (C) Required off-street parking: None.
- (D) Required off-street loading: None.
- (11.3) <u>Recycling drop-off for special occasion collection</u>.

• • •

- (C) Required off-street parking: None.
- (D) Required off-street loading: None.
- (12) Sand, gravel, or earth sales and storage.

•••

(C) Required off-street parking: <u>None.</u> One space per 2,000 square feet of site area exclusive of parking area; a minimum of four spaces is required.

(D) Required off-street loading:

SQUARE FEET OF FLOOR AREA IN STRUCTURE	TOTAL REQUIRED SPACES OR BERTHS
0 to 10,000	NONE
10,000 to 50,000	1
50,000 to 100,000	2
Each additional 100,000 or fraction thereof	1 additional

(13) <u>Trade center</u>.

• • •

(C) Required off-street parking: <u>None</u>. One space for each 700 square feet of floor area, exclusive of atriums, mechanical rooms, stairwells, and hallways. Required off-street parking must be provided on the site within 500 feet of a public entrance to the trade center. However, parking may be located at a distance greater than 500 feet if a satisfactory system of transportation between the trade center and parking area is established and maintained by the owner of the use.

SQUARE FEET OF FLOOR AREA IN STRUCTURE	TOTAL REQUIRED SPACES OR BERTHS
0 to 10,000	NONE
10,000 to 50,000	1
50,000 to 100,000	2
Each additional 100,000 or fraction thereof	1 additional

(D) Required off-street loading:

(14) Vehicle storage lot.

- (C) Required off-street parking: None.
- (D) Required off-street loading: None

(E) Additional provisions:

(i) No servicing of vehicles or sales of vehicles or parts are permitted under this use.

(ii) A person shall not store outside a legally or mechanically inoperative or wrecked motor vehicle for a continuous period in excess of 60 days.

(iii) This use must have a visual screen of at least six feet in height which consists of solid masonry, concrete, brick, stucco, stone, or wood.

(iv) Access through required screening may be provided only by a solid gate equaling the height of the screening. The gate must be located at least 20 feet from the back of the existing street curb, and must remain closed except when in actual use.

(v) No stacking, crushing, dismantling, or repair of vehicles is permitted.

(vi) A landscape plan must be submitted to the building official with any application for a building permit in connection with the creation or expansion of this use. The point values and standards contained in Section 51A-10.107 of this chapter apply to the building official's review of the landscape plan required for this use. The landscape plan must show at least 20 points of landscaping located between the required screening and the perimeter of the lot. The requirements contained in <u>Article X</u> of this chapter related to acceptable landscape materials, soil requirements, protection of landscape areas, irrigation requirements, completion, and maintenance apply to this use.

(vii) A minimum distance of 500 feet is required between this use and a single family, duplex, townhouse, clustered housing, multifamily, or manufactured home district.

(viii) This use must comply with all applicable licensing requirements.

(ix) Paving surface requirements may be provided in an ordinance granting or amending a specific use permit or a planned development district. Otherwise, the paving surface requirements contained in Subsection 51A-4.301(d)(3.1) apply.

(x) Vehicles being displayed must be parked on site.

(15) <u>Warehouse</u>.

•••

(C) Required off-street parking: <u>None.</u> One space per 1,000 square feet of floor area up to 20,000 square feet, and one space per 4,000 square feet of floor area over 20,000 square feet.

(D) Required off-street loading:

SQUARE FEET OF FLOOR AREA IN STRUCTURE	TOTAL REQUIRED SPACES OR BERTHS
0 to 10,000	NONE
10,000 to 50,000	1
50,000 to 100,000	2
Each additional 100,000 or fraction thereof	1 additional

SEC. 51A-4.217. ACCESSORY USES.

• • •

(b) <u>Specific accessory uses</u>. The following accessory uses are subject to the general provisions in Subsection (a) and the regulations and restrictions outlined below:

- (1) Accessory community center (private).
 - •••
 - (C) Required off-street parking: None.
 - (i) Except as provided in this subparagraph, one space for each 100 square feet of floor area.

(ii) No off-street parking is required if this use is accessory to a multifamily use and is used primarily by residents.

- (D) Required off-street loading: None.
- (1.1) Accessory electric vehicle charging station.

...

- (C) Required off-street parking: None.
- (D) Required off-street loading: None.
- (2) Accessory game court (private).
 - • •

(C) Required off-street parking: <u>None.</u> <u>Three spaces for each game court. No off-street parking is</u> required for a game court accessory to a single family or duplex use.

(D) Required off-street loading: None.

(3) <u>Accessory helistop</u>.

...

- (C) Required off-street parking: None.
- (D) Required off-street loading: None.
- (3.1) Accessory medical/infectious waste incinerator.

• • •

- (C) Required off-street parking: None.
- (D) Required off-street loading: None.
- (4) Accessory outside display of merchandise.

• • •

- (C) Required off-street parking: None.
- (D) Required off-street loading: None.
- (5) Accessory outside sales.

...

(C) Required off-street parking: None. for the first 1,000 square feet of sales area; one space for each additional 500 square feet of sales area.

(D) Required off-street loading: None.

- (6) Accessory outside storage.
 - (C) Required off street parking: None.
 - (D) Required off street loading: None.
 - (E) Additional provisions:

•••

(iii) Except as otherwise provided in this subsection, accessory outside storage is not permitted in the primary yard or on a front porch of a residential building. In this subsection, "primary yard" means the portion of a lot or tract which abuts a street and extends across the width of the lot or tract between the street and the main building.

(6.1) Accessory pathological waste incinerator.

...

- (C) Required off-street parking: None.
- (D) Required off-street loading: None.

(7) Amateur communication tower.

...

- (C) Required off-street parking: None.
- (D) Required off-street loading: None.
- (7.1) Day home.

• • •

- (C) Required off-street parking: None.
- (D) Required off-street loading: None.

(7.2) General waste incinerator.

. . .

- (C) Required off-street parking: None.
- (D) Required off-street loading: None.
- (8) Home occupation.

. . .

- (C) Required off-street parking: None.
- (D) Required off-street loading: None.
- (8.1) <u>Live unit</u>.

•••

(C) Required off-street parking: <u>None.</u> One additional space is required for the accessory use in excess of the required off-street parking for the floor area of the nonresidential use.

(D) Required off-street loading: None.

(9) Occasional sales (garage sales).

• • •

- (C) Required off-street parking: None.
- (D) Required off-street loading: None.
- (10) <u>Private stable</u>.

• • •

(C) Required off-street parking: None.

- (D) Required off-street loading: None.
- (11) Swimming pool (private).
- ...
- (C) Required off-street parking: None.
- (D) Required off-street loading: None.
- (11.1) <u>Temporary inclement weather shelter</u>.
- •••
- (C) Required off-street parking: None.
- (D) Required off-street loading: None.
- (12) Pedestrian skybridges.

...

SEC. 51A-4.219. SPECIFIC USE PERMIT (SUP).

- (a) General provisions.
 - (1) The SUP provides a means for developing certain uses in a manner in which the specific use will be compatible with adjacent property and consistent with the character of the neighborhood.
 - (2) The use regulations for each use in Division <u>51A-4.200</u> state whether an SUP is required for a use to be permitted in a zoning district. The SUP requirement for a use in a district does not constitute an authorization or an assurance that the use will be permitted. Each SUP application must be evaluated as to its probable effect on the adjacent property and the community welfare and may be approved or denied as the findings indicate appropriate. Each SUP must be granted by the city council by separate ordinance.
 - (3) The city council shall not grant an SUP for a use except upon a finding that the use will:
 - a. complement or be compatible with the surrounding uses and community facilities;
 - b. contribute to, enhance, or promote the welfare of the area of request and adjacent properties;
 - c. not be detrimental to the public health, safety, or general welfare; and
 - d. conform in all other respects to all zoning regulations and standards.
 - (4) The granting of an SUP has no effect on the uses permitted as of right and does not waive the regulations of the underlying zoning district.
 - (5) The city council may impose reasonable conditions upon the granting of an SUP consistent with the purposes stated in this chapter.
 - (6) The applicant shall post the SUP ordinance in a conspicuous place on the property, except where a use has no interior building space (for example, a private street or alley use). The applicant shall post the SUP ordinance by June 1, 2006.

CPC recommendation:

(7) <u>An ordinance granting a Specific Use Permit may increase the number of required parking spaces</u> <u>if needed to make the use more compatible with the surrounding area.</u>

Staff recommendation:

(7) An ordinance granting a Specific Use Permit may increase the number of required parking spaces if needed to make the use more compatible with the surrounding area.

(b) Specific use permit procedure

...

(4) The minor amendment process allows flexibility as necessary to meet the contingencies of development. Amendments that do not qualify as minor amendments must be processed as a zoning amendment. The city plan commission shall, after a public hearing, authorize minor changes in the site plan that otherwise comply with the SUP ordinance and the underlying zoning and do not:

- (A) alter the basic relationship of the proposed development to adjacent property;
- (B) increase the number of dwelling units shown on the original site plan by more than 10 percent;
- (C) increase the floor area shown on the original site plan by more than five percent or 1,000 square feet, whichever is less;
- (D) increase the height shown on the original site plan;
- (E) decrease the number of off-street parking spaces shown on the original site plan so as to create a traffic hazard or traffic congestion or fail to provide adequate parking;
- (F) reduce setbacks at the boundary of the site as specified by a building or setback line shown on the original site plan.

DIVISION 51A-4.300. Off-Street Parking and Loading Regulations.

SEC. 51A-4.301. OFF-STREET PARKING REGULATIONS.

- (a) General provisions.
 - (1) Off-street parking is an accessory use and is subject to Section 51A-4.217(a).
 - (2) Minimum parking requirements.
 - (A) No parking is required for any use or portion of use that is located:
 - (i) within 2,640 feet of a light rail or streetcar station;
 - (ii) in a CA district; or

(iii) within a structure designated as a Recorded Texas Historic Landmark, State Antiquities Landmark, National Historic Landmark, local historic landmark, or local historic district except that alcoholic beverage establishments, restaurants with or without drive-through or drive-in, and commercial amusements (inside and outside) within 300 feet of a single-family or duplex use must obtain a SUP for the purpose of determining if any parking is required that will make the use more compatible with the surrounding area.

(B) In addition to the exceptions listed above, the parking requirements in Division 51A-4.201 through 51A-4.217 are summarized in the following table:

*EDC recommendation in italic yellow highlight

<u>Use</u>	Code Section	Requirement (reproduced from 51A-4.200)
Agricultural uses		
Animal production	<u>51A-4.201(1)</u>	None
Commercial stable	<u>51A-4.201(2)</u>	None

Crop production	<u>51A-4.201(3)</u>	None
Commercial and business service uses		Generally: no parking is required for any commercial and business service use except when contiguous to a single- family use and within a single family zoning district.
Building repair and maintenance shop	<u>51A-4.202(1)</u>	None.When contiguous to a property containing a single-family use and in R district: One space per 500 square feet of floor area.None When located within a structure designated as a Recorded Texas Historic Landmark, State Antiquities Landmark, National Historic Landmark, local historic landmark, or local historic district.
<u>Bus or rail transit</u> <u>vehicle maintenance</u> <u>or storage facility</u>	<u>51A-4.202(2)</u>	None. When contiguous to a property containing a single-family use and in R district: One space per 500 square feet of floor area. None When located within a structure designated as a Recorded Texas Historic Landmark, State Antiquities Landmark, National Historic Landmark, local historic landmark, or local historic district.
<u>Catering service</u>	<u>51A-4.202(3)</u>	None.When contiguous to a property containing a single-family use and in R district: One space per 500 square feet of floor area.None When located within a structure designated as a Recorded Texas Historic Landmark, State Antiquities Landmark, National Historic Landmark, local historic landmark, or local historic district.
<u>Commercial cleaning</u> or laundry plant	<u>51A-4.202(4)</u>	None.When contiguous to a property containing a single-family use and in R district: One space per 500 square feet of floor area.None When located within a structure designated as a Recorded Texas Historic Landmark, State Antiquities Landmark, National Historic Landmark, local historic landmark, or local historic district.
<u>Custom business</u> <u>service</u>	<u>51A-4.202(5)</u>	None.When contiguous to a property containing a single-family use and in R district: One space per 500 square feet of floor area.None When located within a structure designated as a Recorded Texas Historic Landmark, State Antiquities Landmark, National Historic Landmark, local historic landmark, or local historic district.
<u>Custom</u> woodworking,	<u>51A-4.202(6)</u>	None.

furniture construction, or repair.		When contiguous to a property containing a single-family use and in R district: One space per 500 square feet of floor area. None When located within a structure designated as a Recorded Texas Historic Landmark, State Antiquities Landmark, National Historic Landmark, local historic landmark, or local historic district. None. When contiguous to a property containing a single-family use and in R district: One space per 500 square feet of floor area.
Electronics service center	<u>51A-4.202(7)</u>	None When located within a structure designated as a Recorded Texas Historic Landmark, State Antiquities Landmark, National Historic Landmark, local historic landmark, or local historic district.
<u>Job or lithographic</u> printing	<u>51A-4.202(8)</u>	None. When contiguous to a property containing a single-family use and in R district: One space per 600 square feet of floor area. None When located within a structure designated as a Recorded Texas Historic Landmark, State Antiquities Landmark, National Historic Landmark, local historic landmark, or local historic district.
Labor hall	<u>51A-4.202(8.1)</u>	None. When contiguous to a property containing a single-family use and in R district: One space per 500 square feet of floor area. None When located within a structure designated as a Recorded Texas Historic Landmark, State Antiquities Landmark, National Historic Landmark, local historic landmark, or local historic district.
<u>Machine or welding</u> shop	<u>51A-4.202(9)</u>	None. When contiguous to a property containing a single-family use and in R district: One space per 500 square feet of floor area. None When located within a structure designated as a Recorded Texas Historic Landmark, State Antiquities Landmark, National Historic Landmark, local historic landmark, or local historic district.
Machinery, heavy equipment, or truck sales and service	<u>51A-4.202(10)</u>	None. When contiguous to a property containing a single-family use and in R district: One space per 1,000 square feet of sales area (whether inside or outside). None When located within a structure designated as a Recorded Texas Historic Landmark, State Antiquities Landmark, National Historic Landmark, local historic landmark, or local historic district.

		None.
<u>Medical or scientific</u> <u>laboratory</u>	<u>51A-4.202(11)</u>	When contiguous to a property containing a single-family use and in R district: One space per 500 square feet of floor area. None When located within a structure designated as a Recorded Texas Historic Landmark, State Antiquities Landmark, National Historic Landmark, local historic landmark, or local historic district.
Technical school	<u>51A-4.202(12)</u>	None. When contiguous to a property containing a single-family use and in R district: One space per 500 square feet of floor area. None When located within a structure designated as a Recorded Texas Historic Landmark, State Antiquities Landmark, National Historic Landmark, local historic landmark, or local historic district.
<u>Tool or equipment</u> <u>rental</u>	<u>51A-4.202(13)</u>	None.When contiguous to a property containing a single-family use and in R district: One space per 500 square feet of floor area.None When located within a structure designated as a Recorded Texas Historic Landmark, State Antiquities Landmark, National Historic Landmark, local historic landmark, or local historic district.
<u>Vehicle or engine</u> <u>repair or maintenance</u>	<u>51A-4.202(4)</u>	None. When contiguous to a property containing a single-family use and in R district: One space per 500 square feet of floor area. None When located within a structure designated as a Recorded Texas Historic Landmark, State Antiquities Landmark, National Historic Landmark, local historic landmark, or local historic district.
Industrial uses		<u>Generally: No parking is required for any industrial use</u> except when contiguous to a single-family property and within a single family zoning district.
<u>Alcoholic beverage</u> <u>manufacturing</u>	<u>51A-4.203(b)(0)</u>	 <u>One space per 200 square feet of floor area used for retail sales</u> and seating. No parking is required for floor area not used for retail sales or seating <u>When contiguous to a property containing a single-family use</u> and in R district: <u>One space per 600 square feet of floor area.</u> <u>One space per 1,000 square feet of floor area used for storage.</u> <u>One space per 200 square feet of floor area used for retail sales and seating.</u>

		None When located within a structure designated as a Recorded Texas Historic Landmark, State Antiquities Landmark, National Historic Landmark, local historic landmark, or local historic district.
<u>Industrial (inside)</u>	<u>51A-4.203(b)(1)</u>	None. When contiguous to a property containing a single-family use and in R district: One space per 600 square feet of floor area. None When located within a structure designated as a Recorded Texas Historic Landmark, State Antiquities Landmark, National Historic Landmark, local historic landmark, or local historic district.
Industrial (inside) for light manufacturing	<u>51A-</u> <u>4.203(b)(1.1)</u>	None.When contiguous to a property containing a single-family use and in R district: One space per 600 square feet of floor area.None When located within a structure designated as a Recorded Texas Historic Landmark, State Antiquities Landmark, National Historic Landmark, local historic landmark, or local historic district.
Industrial (outside)	<u>51A-4.203(b)(2)</u>	None. When contiguous to a property containing a single-family use and in R district: One space per 600 square feet of floor area plus one space per 600 square feet of outside manufacturing area. None When located within a structure designated as a Recorded Texas Historic Landmark, State Antiquities Landmark, National Historic Landmark, local historic landmark, or local historic district.
Medical/infection waste incinerator	<u>51A-</u> <u>4.203(b)(2.1)</u>	None. When contiguous to a property containing a single-family use and in R district: One space per 1,000 square feet of floor area. None When located within a structure designated as a Recorded Texas Historic Landmark, State Antiquities Landmark, National Historic Landmark, local historic landmark, or local historic district.
<u>Metal salvage facility</u>	<u>51A-4.203(b)(3)</u>	None. When contiguous to a property containing a single-family use and in R district: Off-street parking requirement may be established in the ordinance granting an SUP; otherwise, a minimum of five spaces is required. None When located within a structure designated as a Recorded Texas Historic Landmark, State Antiquities Landmark, National Historic Landmark, local historic landmark, or local historic district.

Mining	<u>51A-</u> <u>4.203(b)(3.1)</u>	None.
Gas drilling and production	<u>51A-</u> <u>4.203(b)(3.2)</u>	None.
<u>Gas pipeline</u> <u>compressor station</u>	<u>51A-</u> <u>4.203(b)(3.3)</u>	None. When contiguous to a property containing a single-family use and in R district: Five spaces. None When located within a structure designated as a Recorded Texas Historic Landmark, State Antiquities Landmark, National Historic Landmark, local historic landmark, or local historic district.
<u>Municipal waste</u> incinerator	<u>51A-4.203(b)(4)</u>	None. When contiguous to a property containing a single-family use and in R district: One space per 1,000 square feet of floor area. None When located within a structure designated as a Recorded Texas Historic Landmark, State Antiquities Landmark, National Historic Landmark, local historic landmark, or local historic district.
Organic compost recycling facility	<u>51A-</u> <u>4.203(b)(4.1)</u>	None. When contiguous to a property containing a single-family use and in R district: One space per 500 square feet of floor area. None When located within a structure designated as a Recorded Texas Historic Landmark, State Antiquities Landmark, National Historic Landmark, local historic landmark, or local historic district.
Outside salvage or reclamation	<u>51A-4.203(b)(5)</u>	None. When contiguous to a property containing a single-family use and in R district: Off-street parking requirement may be established in the ordinance granting an SUP; otherwise, a minimum of five spaces is required. None When located within a structure designated as a Recorded Texas Historic Landmark, State Antiquities Landmark, National Historic Landmark, local historic landmark, or local historic district.
Pathological waste incinerator	<u>51A-4.203(b)(5)</u>	None. When contiguous to a property containing a single-family use and in R district: One space per 1,000 square feet of floor area. None When located within a structure designated as a Recorded Texas Historic Landmark, State Antiquities Landmark, National Historic Landmark, local historic landmark, or local historic district.

Temporary concrete or asphalt batching plant	<u>51A-4.203(b)(6)</u>	None. When contiguous to a property containing a single-family use and in R district: • Two spaces. Off-street parking requirements for this use may be satisfied by providing temporary parking spaces that do not strictly comply with the construction and maintenance provisions for off-street parking in this chapter. The operator of this use has the burden of demonstrating to the satisfaction of the building official that the temporary parking spaces: are adequately designed to accommodate the parking needs of the use; and will not adversely affect surrounding uses.
		<u>Texas Historic Landmark, State Antiquities Landmark, National</u> <u>Historic Landmark, local historic landmark, or local historic</u> <u>district.</u>
Institutional uses		
<u>Cemetery or</u> <u>mausoleum</u>	<u>51A-4.204(2)</u>	None
Child or adult care facility		None
Church	<u>51A-4.204(4)</u>	 <u>Required:</u> <u>None required for a church 20,000 square feet or less in floor area.</u> <u>For churches 20,000 square feet or more in floor area, one space is required per 333 square feet in floor area if a church has less than 5,000 square feet of floor area and is located in a shopping center with more than 20,000 square feet in floor area, otherwise one space for each four fixed seats in the sanctuary or auditorium.</u> <u>See Section 4.204(4)(C) for additional parking requirements for this use.</u> <u>No minimum parking is required When located within a structure designated as a Recorded Texas Historic Landmark, State Antiquities Landmark, National Historic Landmark, local historic landmark, or local historic district</u> When located in an MD-1 Modified Delta Overlay, in existence on 2025 [at passing of this ordinance: One space per 333 square feet in floor area if a church has less than 5,000 square feet of floor area and is located in a shopping center with more than 20,000 square feet in floor area, otherwise one space for each floor floor area if a church has less than 5,000 square feet of floor area and is located in a shopping center with more than 20,000 square feet in floor area, otherwise one space for each floor fixed seats in the sanctuary or auditorium. If fixed benches or pews are provided, each 18 inches of length of the fixed bencher or pews are provided, each 18 inches of length of the fixed bencher or pews are provided.

		pew constitutes one fixed seat for purposes of this paragraph. If portions of seating areas in the sanctuary or auditorium are not equipped with fixed seats, benches, or pews, the parking requirement for those portions is one space for each 28 square feet of floor area.
<u>College, university, or</u> <u>seminary</u>	<u>51A-4.204(5)</u>	None
Community or service center	<u>51A-4.204(7)</u>	None
Convalescent and nursing homes, hospice care, and related institutions	<u>51A-4.204(8)</u>	None
<u>Convent or</u> <u>monastery</u>	<u>51A-4.204(9)</u>	None
Foster home	<u>51A-4.204(11)</u>	None
Halfway house	<u>51A-4.204(13)</u>	None
Hospital	<u>51A-4.204(14)</u>	None
Library, art gallery, or museum	<u>51A-4.204(16)</u>	None
Public or private school	<u>51A-4.204(17)</u>	 EDC recommendation: (i) One and one-half spaces for each kindergarten/elementary school classroom: (ii) Three and one-half spaces for each junior high/middle school classroom: and (iii) Nine and one-half spaces for each senior high school classroom. CPC recommendation: (i) One and one-half spaces for each kindergarten/elementary school classroom; (ii) Three and one-half spaces for each kindergarten/elementary school classroom; (iii) Three and one-half spaces for each senior high school classroom; (ii) Three and one-half spaces for each senior high school classroom; (ii) Three and one-half spaces for each senior high school classroom; (iii) Nine and one-half spaces for each senior high school classroom; and (iii) Nine and one-half spaces for each senior high school classroom; (iv) If an SUP is required for this use, the off-street parking requirement may be established in the ordinance granting the SUP.

Lodging uses		
Hotel or motel	<u>51A-4.205(1)</u>	None When located in an MD-1 Modified Delta Overlay, in existence on 2025 [at passing of this ordinance: One space for each unit for units 1 to 250; 3/4 space for each unit for units 251 to 500; 1/2 space for all units over 500; plus one space per 200 square feet of meeting room.
Extended stay hotel or motel	<u>51A-4.205(1.1)</u>	None
Lodging or boarding house	<u>51A-4.205(2)</u>	None
Overnight general purpose shelter	<u>51A-4.205(2.1)</u>	None
Short-term rental lodging	<u>51A-4.205(3)</u>	None
Miscellaneous uses		
Attached non-premise sign	<u>51A-4.206(1)</u>	None
<u>Carnival or circus</u> (temporary).	<u>51A-4.206(2)</u>	None
Detached non- premise sign	<u>51A-4.206(3)</u>	None
Hazardous waste management facility	<u>51A-4.206(4)</u>	None
Placement of fill material	<u>51A-4.206(5)</u>	None
<u>Temporary</u> <u>construction or sales</u> <u>office</u>	<u>51A-4.206(6)</u>	None
Office uses		
Alternative financial establishment	<u>51A-4.207(1)</u>	None
<u>Financial institution</u> <u>without drive-in</u> <u>window</u>	<u>51A-4.207(2)</u>	None When located in an MD-1 Modified Delta Overlay, in existence on 2025 [at passing of this ordinance]: One space per 333 square feet of floor area
Financial institution with drive-in window	<u>51A-4.207(3)</u>	None When located in an MD-1 Modified Delta Overlay, in existence on 2025 [at passing of this ordinance]: One space per 333 square feet of floor area.

<u>Medical clinic or</u> <u>ambulatory surgical</u> <u>center</u>	<u>51A-4.207(4)</u>	<u>None</u> <u>When located in an MD-1 Modified Delta Overlay, in existence on</u> <u> 2025 [at passing of this ordinance: One space per 200 square</u> <u>feet of floor area</u>
Office	<u>51A-4.207(1)</u>	None When located in an MD-1 Modified Delta Overlay, in existence on 2025 [at passing of this ordinance: One space per 333 square feet of floor area
Recreation uses	·	
Country club with private membership	<u>51A-4.208(1)</u>	None
Private recreation center, club, or area	<u>51A-4.208(2)</u>	None
Public park, playground, or golf course	<u>51A-4.208(3)</u>	None
Residential uses	1	
College dormitory, fraternity, or sorority house	<u>51A-4.209(b)(1)</u>	None
Duplex	<u>51A-4.209(b)(2)</u>	One space for each dwelling unit. <u>No minimum parking is required When located within a structure</u> <u>designated as a Recorded Texas Historic Landmark, State</u> <u>Antiquities Landmark, National Historic Landmark, local historic</u> <u>landmark, or local historic district</u>
Group residential facility	<u>51A-4.209(b)(3)</u>	None
Handicapped group dwelling unit	<u>51A-</u> <u>4.209(b)(3.1)</u>	None
Manufactured home park, manufactured home subdivision, or campground	<u>51A-4.209(b)(4)</u>	None
<u>Multifamily</u>	<u>51A-4.209(b)(5)</u>	EDC recommendation: For developments with 200 dwelling units or more: 1 space per dwelling unit For developments between 21 and 199 dwelling units: One-half space per dwelling unit. For developments 20 units or less: None required.

		CPC recommendation:
		One-half space per dwelling unit.
		No minimum parking is required When located within a structure designated as a Recorded Texas Historic Landmark, State Antiquities Landmark, National Historic Landmark, local historic landmark, or local historic district.
		<u>Guest parking: For developments with 20 to 100 dwelling units,</u> <u>10 percent of required parking spaces must be marked for use by</u> <u>guests. For developments with more than 100 dwelling units, 15</u> <u>percent of required parking spaces must be marked for use by</u> <u>guests. All guest parking must be clearly marked at the driveway</u> <u>entrance or walking gate.</u>
Residential hotel	<u>51A-</u> <u>4.209(b)(5.1)</u>	None
Retirement housing	51A-4.209(b)(6)	None
		One space when located in an R, D, TH district.
		None for when located in other districts.
<u>Single-family</u>	<u>51A-4.209(b)(6)</u>	No minimum parking is required When located within a structure designated as a Recorded Texas Historic Landmark, State Antiquities Landmark, National Historic Landmark, local historic landmark, or local historic district.
Retail and personal ser	rvice uses	
Ambulance service	<u>51A-4.210(b)(1)</u>	None
Animal shelter or <u>clinic</u>	51A-4.210(b)(2)	None
Auto service center	<u>51A-4.210(b)(3)</u>	None When located in an MD-1 Modified Delta Overlay, in existence on 2025 [at passing of this ordinance: One space per 500 square feet of floor area; a minimum of four spaces is required. Parking spaces that are used to repair motor vehicles and located in a structure are not counted in determining the required parking.
<u>Alcoholic beverage</u> <u>establishments</u>	<u>51A-4.210(b)(4)</u>	 Bar, lounge, or tavern and private club-bar. One space per 200 square feet of floor area. No parking is required for a building with 2,500 square feet or less of floor area. EDC recommendation: When located within a structure designated as a Recorded Texas Historic Landmark, State Antiquities Landmark, National Historic Landmark, local historic landmark, or local historic district.

CPC recommendation:
 When located within a structure designated as a Recorded Texas Historic Landmark, State Antiquities Landmark, National Historic Landmark, local historic landmark, or local historic district and within 300 feet of a single-family or duplex use, a different parking ratio may be established by an SUP for the purpose of determining if any parking is required to make the use more compatible with the surrounding area.
EDC&CPC recommendation:
 When located in an MD-1 Modified Delta Overlay, in existence on 2025 [at passing of this ordinance: Except as otherwise provided, one space per 100 square feet of floor area. One space per 500 square feet of floor area used for the manufacture of alcoholic beverages as an accessory use to the bar, lounge, or tavern use.
 Microbrewery, micro-distillery, or winery: One space per 200 square feet of floor area used for retail sales and seating. One space per 200 square feet of floor area. No parking is required for a building with 2,500 square feet or less of floor area. EDC recommendation:
 When located within a structure designated as a Recorded Texas Historic Landmark, State Antiquities Landmark, National Historic Landmark, local historic landmark, or local historic district.
CPC recommendation:
 When located within a structure designated as a Recorded Texas Historic Landmark, State Antiquities Landmark, National Historic Landmark, local historic landmark, or local historic district and within 300 feet of a single-family or duplex use, a different parking ratio may be established by an SUP for the purpose of determining if any parking is required to make the use more compatible with the surrounding area.
EDC&CPC recommendation:
 When located in an MD-1 Modified Delta Overlay, in existence on 2025 [at passing of this ordinance: Except as otherwise provided, one space per 600 square feet of floor area.

		 One space per 1,000 square feet of floor area used for storage.
		 One space per 100 square feet of floor area used for retail sales and seating
Business school	<u>51A-4.210(b)(5)</u>	None
Car wash	51A-4.210(b)(6)	None
		 One space per 200 square feet for all types of commercial amusement inside uses. EDC recommendation:
		 When located within a structure designated as a Recorded Texas Historic Landmark, State Antiquities Landmark, National Historic Landmark, local historic landmark, or local historic district.
		CPC recommendation:
		 When located within a structure designated as a Recorded Texas Historic Landmark, State Antiquities Landmark, National Historic Landmark, local historic landmark, or local historic district and within 300 feet of a single-family or duplex use, a different parking ratio may be established by an SUP for the purpose of determining if any parking is required to make the use more compatible with the surrounding area.
		EDC&CPC recommendation:
<u>Commercial</u> <u>amusement (inside)</u>	<u>51A-4.210(b)(7)</u>	 When located in an MD-1 Modified Delta Overlay, in existence on 2025 [at passing of this ordinance: Bingo parlor: one space per 50 square feet of floor area. Bowling alley: six spaces per lane. Children's amusement center: one space per 200 square feet of floor area. Dance hall: one space per 25 square feet of dance floor and one space per 100 square feet of floor area for the remainder of the use. Delta credits, as defined in Section 51A-4.704(b)(4)(A), may not be used to meet this off-street parking requirement. No special
		 Motor track: one space per 1000 square feet of restricted track area and one space per additional 200 square feet of floor area. Skating rink: one space per 200 square feet of floor area.
		Other uses: If an SUP is required for this use, the off-street parking requirements may be established in the ordinance granting the SUP, otherwise one space per 100 square feet of floor area.

	<u>51A-4.210(b)(8)</u>	 If an SUP is required for this use, the off-street parking requirement may be established by the ordinance granting the SUP; otherwise, one space per 200 square feet of floor area. EDC recommendation: When located within a structure designated as a Recorded Texas Historic Landmark, State Antiquities Landmark, National Historic Landmark, local historic landmark, or local historic district.
		<u>CPC recommendation:</u>
<u>Commercial</u> <u>amusement (outside)</u>		 When located within a structure designated as a Recorded Texas Historic Landmark, State Antiquities Landmark, National Historic Landmark, local historic landmark, or local historic district and within 300 feet of a single-family or duplex use, a different parking ratio may be established by an SUP for the purpose of determining if any parking is required to make the use more compatible with the surrounding area. EDC&CPC recommendation: When located in an MD-1 Modified Delta Overlay, in existence on 2025 [at passing of this ordinance: If an SUP is required for this use, the off-street parking requirement may be established by the ordinance granting the SUP, otherwise one space per 200 square feet of floor area, plus one space per 400 square feet of site area
		exclusive of parking area.
Commercial motor vehicle parking	<u>51A-4.210(8.1)</u>	None
Commercial parking lot or garage	<u>51A-4.210(9)</u>	None
		None
Convenience store with drive-through	<u>51A-4.210(9.1)</u>	When located in an MD-1 Modified Delta Overlay, in existence on 2025 [at passing of this ordinance: One space per 200 square feet of floor area.
Drive-in theater	<u>51A-4.210(10)</u>	None
		None
Dry cleaning or laundry store	<u>51A-4.210(11)</u>	When located in an MD-1 Modified Delta Overlay, in existence on 2025 [at passing of this ordinance: One space per 200 square feet or floor area.
		None
<u>Furniture store</u> .	<u>51A-4.210(12)</u>	When located in an MD-1 Modified Delta Overlay, in existence on 2025 [at passing of this ordinance: One space per 500 square feet of floor area open to the public. One space per 1,000 square

		feet of floor area for storage or warehouse areas not open to the public.
<u>General merchandise</u> or food store 3,500 square feet or less	<u>51A-4.210(13)</u>	None When located in an MD-1 Modified Delta Overlay, in existence on 2025 [at passing of this ordinance: One space per 200 square feet of floor area.
<u>General merchandise</u> <u>or food store greater</u> <u>than 3,500 square</u> <u>feet</u>	<u>51A-4.210(14)</u>	None When located in an MD-1 Modified Delta Overlay, in existence on 2025 [at passing of this ordinance: One space per 200 square feet of floor area for uses with less than 10,000 square feet of floor area. One space per 220 square feet of floor area for uses with a floor area of 10,000 square feet or greater, but less than 40,000 square feet of floor area. One space per 250 square feet of floor area for uses with a floor area of 40,000 square feet or greater, but less than 100,000 square feet of floor area.
General merchandise or food store 100,000 square feet or more	<u>51A-4.210(14.1)</u>	None
Home improvement center, lumber, brick or building materials sales yard	<u>51A-4.210(15)</u>	None
Household equipment and appliance repair	<u>51A-4.210(16)</u>	None
Liquor store	<u>51A-4.210(17)</u>	None When located in an MD-1 Modified Delta Overlay, in existence on 2025 [at passing of this ordinance: One space per 200 square feet of floor area.
<u>Mortuary, funeral</u> <u>home, or commercial</u> <u>wedding chapel</u>	<u>51A-4.210(18)</u>	None When located in an MD-1 Modified Delta Overlay, in existence on 2025 [at passing of this ordinance: • One space per 300 square feet of floor area other than the chapel, plus one space for each two seats in the chapel. Up to 50 percent of the required off-street parking for this use may be tandem spaces. If all spaces provided are non-tandem, the off-street parking requirement for this use is one space for each two seats in the chapel, plus one space for each two seats in the chapel.
Motor vehicle fueling station	<u>51A-4.210(19)</u>	None <u>When located in an MD-1 Modified Delta Overlay, in existence on</u> 2025 [at passing of this ordinance: Two spaces.

		None	
<u>Nursery, garden</u> <u>shop, or plant sales</u>	<u>51A-4.210(9)</u>	When located in an MD-1 Modified Delta Overlay, in existence on 2025 [at passing of this ordinance: One space per 500 square feet of floor area, plus one space per 2,000 square feet of outside sales and display area.	
Outside sales	<u>51A-4.210(21)</u>	None	
Paraphernalia shop	<u>51A-4.210(21.1)</u>	None When located in an MD-1 Modified Delta Overlay, in existence on 2025 [at passing of this ordinance: One space for each 200 square feet of floor area.	
<u>Pawn shop</u>	<u>51A-4.210(22)</u>	None When located in an MD-1 Modified Delta Overlay, in existence on 2025 [at passing of this ordinance: One space for each 200 square feet of floor area.	
Personal service use	<u>51A-4.210(23)</u>	When located in an MD-1 Modified Delta Overlay, in existence on 2025 [at passing of this ordinance: One space for each 200 square feet of floor area.	
Restaurant without drive-through or drive-in service	<u>51A-4.210(24)</u>	 One space per 200 square feet of floor area. EDC recommendation: No parking is required for the first 2,500 square feet of restaurant use CPC recommendation: No parking is required for a building 2,500 square feet or less of floor area. EDC recommendation: No parking is required for a building 2,500 square feet or less of floor area. EDC recommendation: When located within a structure designated as a Recorded Texas Historic Landmark, State Antiguities Landmark, National Historic Landmark, local historic landmark, or local historic district. CPC recommendation: When located within a structure designated as a Recorded Texas Historic Landmark, local historic landmark, or local historic landmark, local historic landmark, or local historic Landmark, State Antiquities Landmark, National Historic Landmark, local historic landmark, or local historic district and within 300 feet of a single-family or duplex use, a different parking ratio may be established by an SUP for the purpose of determining if any parking is required to make the use more compatible with the surrounding area. EDC&CPC recommendation:	

		 <u>As a main use: except as otherwise provided, one space per 100 square feet of floor area.</u> <u>As a limited or accessory use: except as otherwise provided, one space per 200 square feet of floor area.</u> <u>One space per 500 square feet of floor area used for the manufacture of alcoholic beverages as an accessory use to the restaurant without drive-in or drive-through service use.</u>
		 One space per 200 square feet of floor area. EDC recommendation:
		 <u>No parking is required for the first 2,500 square</u> feet of restaurant use
		CPC recommendation:
		 <u>No parking is required for a building 2,500 square feet or</u> less of floor area.
		EDC recommendation:
		 When located within a structure designated as a Recorded Texas Historic Landmark, State Antiquities Landmark, National Historic Landmark, local historic landmark, or local historic district.
		CPC recommendation:
Restaurant with drive- through or drive-in service	<u>51A-4.210(25)</u>	 When located within a structure designated as a Recorded Texas Historic Landmark, State Antiquities Landmark, National Historic Landmark, local historic landmark, or local historic district and within 300 feet of a single-family or duplex use, a different parking ratio may be established by an SUP for the purpose of determining if any parking is required to make the use more compatible with the surrounding area.
		EDC&CPC recommendation:
		 When located in an MD-1 Modified Delta Overlay, in existence on 2025 [at passing of this ordinance: Except as otherwise provided, one space per 100 square feet of floor area; with a minimum of four spaces. See additional provisions [Subparagraph (E)] for off-street stacking requirements. See Section 51A-4.304 for more information regarding off-street stacking spaces generally.
		One space per 500 square feet of floor area used for the manufacture of alcoholic beverages as an accessory use to the restaurant with drive-in or drive-through service use
Surface parking	<u>51A-4.210(26)</u>	None

		None
Swap or buy shop	<u>51A-4.210(27)</u>	None When located in an MD-1 Modified Delta Overlay, in existence on 2025 [at passing of this ordinance: One space for each 200 square feet of floor area.
Taxidermist	<u>51A-4.210(28)</u>	None
Temporary retail use	<u>51A-4.210(29)</u>	None When located in an MD-1 Modified Delta Overlay, in existence on 2025 [at passing of this ordinance: One space for each 500 square feet of floor area.
<u>Theater</u>	<u>51A-4.210(30)</u>	None When located in an MD-1 Modified Delta Overlay, in existence on 2025 [at passing of this ordinance: One space per 28 square feet of seating area.
Truck stop	<u>51A-4.210(30.1)</u>	None
<u>Vehicle display,</u> <u>sales, and service.</u>	<u>51A-4.210(31)</u>	None When located in an MD-1 Modified Delta Overlay, in existence on 2025 [at passing of this ordinance: One space per 500 square feet of floor and site area exclusive of parking area.
Transportation uses		
Airport or landing field	<u>51A-4.211(1)</u>	None
Commercial bus station or terminal	<u>51A-4.211(2)</u>	None
<u>Heliport</u>	<u>51A-4.211(3)</u>	None
<u>Helistop</u>	<u>51A-4.211(4)</u>	None
Private street or alley	<u>51A-4.211(5)</u>	None
Railroad passenger station	<u>51A-4.211(6)</u>	None
Railroad yard, roundhouse, or shops	<u>51A-4.211(7)</u>	None
STOL (short takeoff or landing) port	<u>51A-4.211(8)</u>	None
<u>Transit passenger</u> <u>shelter</u>	<u>51A-4.211(9)</u>	None
<u>Transit passenger</u> <u>station or transfer</u> <u>center</u>	<u>51A-4.211(10)</u>	None

Utility and Public Service uses		
Commercial radio or television transmitting station	<u>51A-4.212(1)</u>	None
Electrical generating plant	<u>51A-4.212(2)</u>	None
Electrical substation	<u>51A-4.212(3)</u>	None
Local utilities	<u>51A-4.212(4)</u>	None
Police or fire station	<u>51A-4.212(5)</u>	None
Post office	<u>51A-4.212(6)</u>	None
Radio, television, or microtower	<u>51A-4.212(7)</u>	None
Refuse transfer station	<u>51A-4.212(8)</u>	None
Sanitary landfill	<u>51A-4.212(9)</u>	None
Sewage treatment plant	<u>51A-4.212(10)</u>	None
<u>Tower/antenna for</u> <u>cellular</u> <u>communication</u>	<u>51A-4.212(10.1)</u>	None
Utility or government installation other than listed	<u>51A-4.212(11)</u>	None
Wholesale, Distribution	, and Storage uses	
Auto auction	<u>51A-4.213(1)</u>	None
Building mover's temporary storage yard	<u>51A-4.213(2)</u>	None
Contractor's maintenance yard	<u>51A-4.213(3)</u>	None
Freight terminal	<u>51A-4.213(4)</u>	None
Livestock auction pens or sheds	<u>51A-4.213(5)</u>	None
Manufactured building sales lot	<u>51A-4.213(6)</u>	None
Mini-warehouse	<u>51A-4.213(7)</u>	None
Office showroom/warehouse	<u>51A-4.213(8)</u>	None

Outside storage	<u>51A-4.213(9)</u>	None
Petroleum product storage and wholesale	<u>51A-4.213(10)</u>	None
Recycling buy-back center	<u>51A-4.213(11)</u>	None
Recycling collection center	<u>51A-4.213(11.1)</u>	None
Recycling drop-off container	<u>51A-4.213(11.2)</u>	None
Recycling drop-off for special occasion collection	<u>51A-4.213(11.3)</u>	None
Sand, gravel, or earth sales and storage	<u>51A-4.213(12)</u>	None
Trade center	<u>51A-4.213(13)</u>	None
Vehicle storage lot	<u>51A-4.213(14)</u>	None
Warehouse	<u>51A-4.213(15)</u>	None
Accessory uses		
<u>Accessory</u> <u>community center</u> (private).	<u>51A-4.217(b)(1)</u>	None
Accessory electric vehicle charging station	<u>51A-</u> <u>4.217(b)(1.1)</u>	None
Accessory game court (private)	<u>51A-4.217(b)(2)</u>	None
Accessory helistop	<u>51A-4.217(b)(3)</u>	None
Accessory medical/infectious waste incinerator	<u>51A-</u> <u>4.217(b)(3.1)</u>	None
Accessory outside display of merchandise	<u>51A-4.217(b)(4)</u>	None
Accessory outside sales	<u>51A-4.217(b)(5)</u>	None
Accessory outside storage	<u>51A-4.217(b)(6)</u>	None

Accessory pathological waste incinerator	<u>51A-</u> <u>4.217(b)(6.1)</u>	None
Amateur communication tower	<u>51A-4.217(b)(7)</u>	None
Day home	<u>51A-</u> <u>4.217(b)(7.1)</u>	None
<u>General waste</u> incinerator	<u>51A-</u> <u>4.217(b)(7.2)</u>	None
Home occupation	<u>51A-4.217(b)(8)</u>	None
Live unit	<u>51A-</u> <u>4.217(b)(8.1)</u>	None
<u>Occasional sales</u> (garage sales)	<u>51A-4.217(b)(9)</u>	None
Private stable	<u>51A-</u> <u>4.217(b)(10)</u>	None
Swimming pool (private	<u>51A-</u> <u>4.217(b)(11)</u>	None
Temporary inclement weather shelter	<u>51A-</u> <u>4.217(b)(11.1)</u>	None
Pedestrian skybridges	<u>51A-</u> <u>4.217(b)(11.1)</u>	None

CPC Recommendation:

(C) At the time of permitting, a new development project with zero off-street parking must identify the nearest handicapped-accessible access and accessible route connecting the accessible space to the main building.

Staff Recommendation:

(C) At the time of permitting, a new development project with zero off-street parking must identify the nearest handicapped-accessible access and accessible route connecting the accessible space to the main building.

(<u>3</u> 2) <u>Calculating required parking.</u> In any district except a central area district, the off-street parking requirements for each use are listed by use in Sections 51A-4.201 through 51A-4.217. For the purposes of determining required parking:

 $(3)_{(A)}$ When a lot is used for a combination of uses, the off-street parking requirements are the sum of the requirements for each use, and no off-street parking space for one use is included in the calculation of off-street parking requirements for any other use, except as otherwise provided in this division or in Division 51A-4.320;

(4) For purposes of determining required off-street parking, (B) Site area, as defined in Section 51A-2.102, does not include that area occupied by off-street parking, landscaped areas, and open space not used for storage or sales;

(4.1)_For purposes of determining required off-street parking, (C) Floor area does not include the area of a building used exclusively to provide bicycle parking spaces.

(5) In determining the required number of parking spaces, (D) Fractional spaces are counted to the nearest whole number, with one-half counted as an additional space;

(4) Location of parking on a lot.

(10) (A) Except as specifically permitted in this article, all off-street parking must be provided on the lot occupied by the main use <u>or in a parking P(A) district in accordance with Section 51A-4.302</u>.

(12) Off-street parking may be provided in a parking district in accordance with Section 51A-4.302.

(9) (B) A parking space must be at least 20 feet from the right-of-way line adjacent to a street or alley if the space is located in enclosed structure and if the space faces upon or can be entered directly from the street or alley. This provision controls over any building line platted to a lesser setback and any other provision of this article.

(14) (C) Off-street parking is not permitted in a visibility triangle as defined in Section 51A-4.602.

(11)(D) The board of adjustment may not authorize the placement of special parking, as defined in Division 51A-4.320, in a residential district.

(1) (E) In nonresidential districts, any off-street parking may extend to the front property line.

(b) (F) Off-street parking provisions for residential districts.

- (1) In residential districts, any off-street parking for nonresidential uses must comply with the minimum front yard requirements of Section 51A-4.401.
- (2) In residential districts, except an MF-3(A) or MF-4(A) district, required off-street parking for residential uses must be located behind a required front building line.
- (3) In an MF-1(A), MF-1(SAH), MF-2(A), or MF-2(SAH) district, no required or excess parking may be placed in the required front yard.
- (4) In an MF-3(A) or MF-4(A) district, any off-street parking for residential uses may extend to the front property line.
- (5) Except for mechanized parking approved under Division 51A-4.340, in single family, duplex, townhouse, and CH districts, off-street parking must be provided at or below ground level.

(5) Design of parking.

(A) Parking lots and structures shall be designed to prioritize pedestrian safety, convenience, and connection to the existing public pedestrian network and pedestrian generators, including transit stops and nearby residential properties and neighborhoods.

EDC recommendation:

<u>(B) Driveway entrances,</u>

(i) Every effort must be made to minimize the number and width of driveway entrances along block faces, including sharing drives between developments and using improved alleyways, to prioritize pedestrian, bicycle, and transit user safety.

(ii) For single family, duplex, and multifamily uses with a maximum of four dwelling units on one lot, a maximum of one curb cut with a maximum width of 12 feet is allowed, and curb cuts for shared driveways between two properties are limited to a maximum width of 20 feet.

CPC recommendation:

(B) Driveway entrances.

(i) Every effort must be made to minimize the number and width of driveway entrances along block faces, including sharing drives between developments and using improved alleyways, to prioritize pedestrian, bicycle, and transit user safety.

(ii) For single-family, duplex, and multifamily uses with a maximum of four dwelling units on one lot, a maximum of one curb cut with a maximum width of 12 feet is allowed, and curb cuts for shared driveways between two properties are limited to a maximum width of 20 feet.

(C) Pedestrian pathways in surface parking lots.

CPC recommendation:

(i) A parking lot with 50 parking spaces or more must provide at least one pedestrian walkway that connects the primary entrance of the building to the nearest public right of way

Staff recommendation:

(i) A parking lot with 50 parking spaces or more must provide at least one unobstructed pedestrian pathway at least four feet in width through the parking lot that connects the primary entrance of the building to the sidewalk on the opposite side of the parking lot.

(ii) When crossing a drive aisle, the pathway must be a contrasting color, material, or texture, and raised to the level of the sidewalk.

(D) <u>Tree protection</u>. All trees within four feet of a parking space or drive aisle must be protected from contact with vehicles through the use of concrete curbs, wheel stops, or other permanent barriers.

(E) Water from parking areas shall not drain onto or across the surface of a public sidewalk.

(6) Waiver and relief from parking location and design regulations.

(A) The director may grant an administrative waiver to deviate from Subsections (3) and (4) if the regulations cannot be met due to:

(i) the presence of street easements;

(ii) interference with service provided by a public utility or state regulated entity for the transmission of power, fuel, water, or communication services; or

(iii) an increase in danger to pedestrians, cyclists, or motorists resulting from strict adherence to the regulations.

(B) The board may grant a special exception to the provisions in subsections (3) and (4) if strict compliance is impractical due to site constraints that would result in a substantial hardship, provided that the hardship is not self-created and is not only financial.

(C) In determining whether to grant a deviation to Subparagraphs (3) or (4), the director or board shall consider whether the resulting development is consistent with the purpose of the development code and with the comprehensive plan.

(6) No parking space located on a public street or alley may be included in the calculation of off-street parking requirements.

(7) Except for residential uses, head in parking adjacent to a public street where the maneuvering of the vehicle in parking or leaving the parking space is done on a public street is excluded in computing off-street parking requirements.

(8) In all districts except a central area district, required off-street parking must be available as free parking or contract parking on other than an hourly or daily fee basis. This requirement does not apply to institutional uses or mechanized parking approved under Division 51A 4.340.

(13) In an agricultural, multifamily, MH(A), or nonresidential district, a person shall not construct or maintain a parking lot or garage that has access to a public alley or access easement that abuts or is in an R, R(A), D, D(A), TH, TH(A), or CH district unless the director approves the means of access.

(c) Off-street parking provisions for nonresidential districts.

(2) thru (5) Reserved.

(6) In order to provide adequate off-street parking for large scale mixed use development projects, the following are excluded in the calculation of off-street parking requirements:

(A) Ten percent of the required parking for the office use when that use totals in excess of 250,000 square feet in floor area and is developed on the same lot with a use qualifying for an exception under Subsections (c)(6)(B) or (C) of this section.

(B) Ten percent of the required parking for the hotel and motel use when that use totals in excess of 250 guest rooms and is developed on the same lot with a use qualifying for an exception under Subsections (c)(6)(A) or (C) of this section.

(C) Ten percent of the required parking for the retail and personal service uses, when those uses total in excess of 40,000 square feet in floor area and are developed on the same lot with a use qualifying for an exception under Subsections (c)(6)(A) or (B) of this section.

(D) Fifty percent of the required parking for the following uses when developed on the same lot with an office use with more than 250,000 square feet of floor area or a hotel or motel use with more than 250 guest rooms:

-----Bar, lounge, or tavern.

----- Carnival or circus (temporary)

---- Catering service.

--- Commercial amusement (inside).

--- Commercial amusement (outside).

----- Country club with private membership.

----- Drive-in theater.

----- Private recreation center, club, or area.

---- Restaurant without drive-in service.

- Restaurant with drive-in or drive-through service.

- (7) Retail mall parking.
 - (A) For purposes of this subsection:

(i) a "retail mall" is a building containing retail uses that occupy at least 400,000 square feet of gross floor area (excluding the pedestrian way). A retail mall may have additional uses; and

(ii) the term "recreation and entertainment uses" means the following uses:

--- Carnival or circus (temporary).

-- Commercial amusement (inside).

--- Commercial amusement (outside).

--- Country club with private membership.

-- Drive-in theater.

--- Private recreation center, club, or area.

--- Public park, playground, or golf course.

---- Theater.

(B) A retail mall is eligible for the parking requirement reduction in this subsection only if:

(i) all uses in the retail mall are physically attached to and have public access to an environmentally controlled pedestrian way; and

(ii) the floor area of the pedestrian way is at least seven percent of the gross floor area of the retail mall.

(C) The number of required off-street parking spaces for a retail mall is reduced as follows:

(i) 10 percent for all uses (including the pedestrian way), other than recreation and entertainment uses;

(ii) 50 percent for recreation and entertainment uses, other than theater uses, for floor area up to 10 percent of the gross floor area of the retail mall (including the pedestrian way); and

(iii) 50 percent for a theater use when the theater use is on the same building site as the retail mall and utilizes the same parking area as the retail mall.

(D) No reduction in required off-street parking spaces is allowed for that part of the gross floor area devoted to recreation and entertainment uses, other than theater uses, that is in excess of 10 percent of the gross floor area of the retail mall (including the pedestrian way).

(E) This subsection may not be used in conjunction with Section <u>51A-4.301(c)(6)</u> to calculate a further reduction in the number of required off-street parking spaces for large scale mixed use development projects.

(d) Construction and maintenance provisions for off-street parking.

(1) Each off-street parking space must be provided in accordance with the following dimensional standards:

(A) A parking space parallel with the access lane must be 22 feet long and 8 feet wide. A one-way access lane must be at least 10 feet wide; a two-way access lane must be at least 20 feet wide.

(B) All other parking spaces must be provided in accordance with this section and the chart entitled "Parking Bay Widths" on page 271.

(C) The following restrictions apply to the use of 7.5 foot stalls to satisfy off-street parking requirements:

(i) 7.5-foot wide stalls must be double-striped and identified by pavement markings which indicate that the stalls are for small car parking.

(ii) 7.5-foot wide stalls may constitute no more than 35 percent of the required parking spaces for any use.

(2) For a use other than a single family, duplex, or vehicle storage lot use, each off-street parking space must be clearly and permanently identified by stripes, buttons, tiles, curbs, barriers, or another method approved by the building official.

(3) For a single family or duplex use, the surface of a parking space, maneuvering area for parking, or driveway must consist of an all-weather and drainable material which is approved by the building official, or a material specified in Subsection (d)(4).

(3.1) For a vehicle storage lot use, the surface of a parking space, maneuvering area for parking, or driveway must consist of an all weather material which allows delivery and release of vehicles in all weather conditions as approved by the director, unless paving surface requirements reasonably consistent with this paragraph and Subsection (d)(4) are provided in an ordinance granting or amending a specific use permit or a planned development district.

(4) For a use other than a single family, duplex, or vehicle storage lot use, the surface of an enclosed or unenclosed parking space, maneuvering area for parking, or a driveway which connects to a street or alley must be on a compacted sub-grade, and must consist of:

(A) concrete paving;

(B) hot mix asphalt paving which consists of a binder and surface course; or

(C) a material which has equivalent characteristics of Subsections (d)(4)(A) or (d)(4)(B) and has the approval of the building official.

(5) A person commits an offense if he stops, stands, parks, or maneuvers a motor vehicle on a lot, unless the vehicle is on a surface as required in Subsections (d)(3) and (d)(4). The registered owner of an unattended or unoccupied vehicle is presumed to be the person who illegally parked the motor vehicle. The records of the State Highway Department or the County Highway License Department showing the name of the person to whom the state highway license was issued is prima facie evidence of ownership by the named individual.

(5.1) A person commits an offense if he owns, occupies, or is in control of property on which a motor vehicle is maneuvered, stopped, stood, or parked, unless the vehicle is maneuvered, stopped, stood, or parked on a surface as required in Subsections (d)(3) and (d)(4).

(6) The owner of off-street parking for a use other than single family or duplex use shall:

- (A) keep the maneuvering area and parking surface free of potholes;
- (B) maintain wheelguards and barriers; and

(C) maintain non-permanent parking space markings such as paint, so that clear identification of each parking space is apparent.

(7) Except for single family and duplex uses, when off-street parking spaces or maneuvering areas abut a public sidewalk, pedestrian path, an adjoining property, required landscaping, or required screening, [Off-street parking spaces for nonresidential uses and parking spaces along the perimeter of a commercial parking lot or garage must have] wheel guards not less than six[6] inches in height or other barriers approved by the building official are required. The wheel guard or barrier must be installed at least three feet from the above elements [screening] and must be placed so that no part of an automobile extends into or damages the above elements.

(A) no part of the automobile extends into the public sidewalk, or adjoining property; and

(B) no part of the automobile contacts the screening.

(8) All off-street parking spaces and areas must comply with the guidelines established in the Off-Street Parking Handbook. The director shall keep a true and correct copy of the Off-Street Parking Handbook on file in his office for public inspection and/or copying upon request.

PARKING WAY WIDTHS

[table omitted for brevity]

[omitted for brevity

- (e) Lighting provisions for off-street parking.
- (f) <u>Screening provisions for off-street parking</u>.
- (h) <u>Residential alley access restrictions for nonresidential uses.]</u>

SEC. 51A-4.303. OFF-STREET LOADING REGULATIONS.

(a) Required off-street loading standards.

(1) The off-street loading requirements for each use are listed by use in Sections 51A-4.201 through 51A-4.217.

(2) Reserved.

(3) A structure containing more than one use must meet the loading requirements for the sum of the requirements for each use, except if one use occupies 90 percent or more of the floor area of the structure, the off-street loading requirement is calculated as if the use occupied the entire structure.

(b) Location and design standards.

(1) Except as specifically provided in this section, required off-street loading spaces must be provided on the same lot as the use served.

(2) Remote or shared off-street loading may be approved with a special loading agreement described in Section 51A-4.320.

(3) In all districts except CS and industrial districts in Chapter 51A, or HC or industrial districts in Chapter 51, off-street loading and unloading activity is prohibited in one required front yard.

(2 <u>4</u>) The first required off-street loading space for any use except multifamily, hotel or motel, or extended stay hotel or motel must have a width of not less than 11 feet, a length of not less than 35 feet, and a height of not less than 14 feet. be of the medium or large size and at least 40 percent of the required off-street loading spaces must be of the medium or large size except:

(A) for a single retail or personal service use in <u>Chapter 51A</u> over 60,000 square feet, or for a retail use in <u>Chapter 51</u> over 60,000 square feet, the first 25 percent of the loading spaces must be of the large size, then 25 percent must be of the medium or large size; and

(B) for hotels and motels, one required off-street loading space must be of the large size, and at least 75 percent of the required spaces must be of the large or medium size.

(3) In determining the size of the required number of loading spaces in Subsection (b)(2) above, fractional spaces are counted to the nearest whole number, with one-half counted as an additional space.

(4) Each large size off-street loading space must have a width of not less than 11 feet, a length of not less than 55 feet, and a height of not less than 14 feet.

(5) Each medium size off-street loading space must have a width of not less than 11 feet, a length of not less than 35 feet, and a height of not less than 13 feet.

(6) Each small size off-street loading space must have a height of not less than 7.5 feet, and either a length of not less than 25 feet with a width of not less than 8 feet, or a length of not less than 20 feet with a width of not less than 10 feet.

(75) Ingress to and egress from required off-street loading spaces must have at least the same vertical height clearance as the off-street loading space.

(8 <u>6</u>) Each required off-street loading space must be designed with a reasonable means of vehicular access from the street or alley in a manner which will least interfere with <u>public use of dedicated rights-of-way</u> traffic movement. Each off-street loading space must be independently accessible so that no loading space blocks another loading space. Trash removal facilities and other structures must not block a required loading space. The design of the ingress, egress, and maneuvering area must be approved by the director of development services.

(9) Off-street loading facilities for more than one building site may be provided in a common terminal if connections between the building and terminal are off-street.

(10) If a publicly owned off street truck terminal presently exists, is under construction, or is funded for construction, the required off-street loading for a use that is located on a lot contiguous to or perpendicular across the street from the terminal must be provided in the publicly owned off-street truck terminal if the truck terminal is designed to accommodate the loading needs of the use, as determined by the director of building services.

(11) If a use is served by a publicly owned off-street truck terminal, the owner of that use shall provide an off-street connection to the truck terminal, and shall pay a rental fee, as determined by city council.

(12) In an office district in <u>Chapter 51A</u>, or an NO, LO, MO, or GO district in Chapter 51, off-street loading spaces may not be located in the required front yard.

(13 7) Main uses under 10,000 square feet in size may share a common off-street loading space provided that the space is located within a walking distance of 150 feet from an exit of each use that it serves. For purposes of this paragraph, "walking distance" is measured along the most convenient pedestrian walkway between the nearest point of the loading space and the exit of the use.

SEC. 51A-4.306. OFF-STREET PARKING IN THE CENTRAL BUSINESS DISTRICT.

• • •

(e) <u>Wheel guards and barriers</u>. Required off street parking spaces for nonresidential uses, and pParking spaces (both required and non-required) along the perimeter of the parking lot or garage must have wheel guards not less than six inches in height, or other permanent barriers approved by the building official. Examples of acceptable permanent barriers include guardrails and fences or walls capable of containing an automobile within the parking area. Wheel guards or barriers must be placed so that no part of the automobile extends into the public sidewalk or adjoining property.

...

SEC. 51A-4.311. SPECIAL EXCEPTIONS.

(a) Special exception: parking demand.

(1) The board may grant a special exception to authorize a reduction in the number of off-street parking spaces required under this article-if the board finds, after a public hearing, that the parking demand generated by the use does not warrant the number of off-street parking spaces required, and the special exception would not create a traffic hazard or increase traffic congestion on adjacent or nearby streets. Except as otherwise provided in this paragraph, the maximum reduction authorized by this section is 25 percent or one space, whichever is greater, minus the number of parking spaces currently not provided due to delta credits, as defined in Section 51A-4.704(b)(4)(A). For the commercial amusement (inside) use and the industrial (inside) use, the maximum reduction authorized by this section is 75 percent or one space, whichever is greater, minus the number of parking spaces currently not provided due to delta credits, as defined in Section 51A-4.704(b)(4)(A). For the office use, the maximum reduction is 35 percent or one space, whichever is greater, minus the number of parking spaces currently not provided due to delta credits, as defined in Section 51A-4.704(b)(4)(A). For the office use, the maximum reduction is 35 percent or one space, whichever is greater, minus the number of parking spaces currently not provided due to delta credits, as defined in Section 51A-4.704(b)(4)(A). Applicants may seek a special exception to parking requirements under this section and an administrative parking reduction under Section 51A-4.313. The greater reduction will apply, but the reductions may not be combined.

(2) In determining whether to grant a special exception under Paragraph (1), the board shall consider the following factors:

(A) The extent to which the parking spaces provided will be remote, shared, or packed parking.

(B) The parking demand and trip generation characteristics of all uses for which the special exception is requested.

(C) Whether or not the subject property or any property in the general area is part of a modified delta overlay district.

(D) The current and probable future capacities of adjacent and nearby streets based on the city's thoroughfare plan.

(E) The availability of public transit and the likelihood of its use.

(F) The feasibility of parking mitigation measures and the likelihood of their effectiveness.

(3) In granting a special exception under Paragraph (1), the board shall specify the use or uses to which the special exception applies. A special exception granted by the board for a particular use automatically and immediately terminates if and when that use is changed or discontinued.

(4) In granting a special exception under Paragraph (1), the board may:

(A) establish a termination date for the special exception or otherwise provide for the reassessment of conditions after a specified period of time;

(B) impose restrictions on access to or from the subject property; or

(C) impose any other reasonable condition that would have the effect of improving traffic safety or lessening congestion on the streets.

(5) The board shall not grant a special exception under Paragraph (1) to reduce the number of offstreet parking spaces required in an ordinance granting or amending a specific use permit.

(6) The board shall not grant a special exception under Paragraph (1) to reduce the number of offstreet parking spaces expressly required in the text or development plan of an ordinance establishing or amending regulations governing a specific planned development district. This prohibition does not apply when:

(A) the ordinance does not expressly specify a minimum number of spaces, but instead simply makes reference to the existing off-street parking regulations in Chapter 51 or this chapter; or

(B) the regulations governing that specific district expressly authorize the board to grant the special exception.

(7) The board shall not grant a special exception under Paragraph (1) to reduce the number of offstreet parking spaces required for a commercial amusement (inside) used as a dance hall.

(b) <u>Special exception: tree preservation</u>. The board may grant a special exception to authorize a reduction in the number of off-street parking spaces required under this article if the board finds, after a public hearing, that the reduction will result in the preservation of an existing tree. The preserved tree must be protected from vehicular traffic through the use of concrete curbs, wheel stops, or other permanent barriers. The maximum reduction authorized by this subsection is 10 percent or one space, whichever is greater, minus the number of parking spaces currently not provided due to already existing nonconforming rights.

SEC. 51A-4.312. TREE PRESERVATION PARKING REDUCTION.

The number of <u>required</u> off-street parking spaces required under this article is reduced by one for each protected tree (as defined in Article X) retained that would otherwise have to be removed. The preserved tree must be protected from vehicular traffic through the use of concrete curbs, wheel stops, or other permanent barriers. The maximum reduction authorized by this section is <u>10</u> five percent or one space, whichever is greater, minus the number of parking spaces currently not provided due to already existing nonconforming rights. (Ord. 22053)

SEC. 51A-4.313. ADMINISTRATIVE PARKING REDUCTION.

(a) The director may grant a <u>maximum</u> reduction <u>of 50% of</u> in the number of off-street parking spaces required under this article for-<u>specific</u> uses if the director finds that the parking demand generated by the use does not warrant the number of off-street parking spaces required, and the reduction would not create a traffic hazard or increase traffic congestion on adjacent or nearby streets.

Applicants may seek a special exception to parking requirements under Section 51A-4.311 and an administrative parking reduction under this section. The greater reduction will apply, but the reductions may not be combined.

Use	Maximum Administrative Reduction
Industrial (inside)	50 percent
Industrial (outside)	50 percent
Office uses and retail and personal service uses (except for restaurants and alcoholic beverage establishments) within a 1,200 feet walking distance of a platform of a rail transit station	20 percent (must not be within 600 feet of a single- family or duplex district and the use must be connected to the rail transit station by a sidewalk with a minimum width of six feet)
Trade center	25 percent
Warehouse greater than 100,000 square feet	50 percent (up to 75 percent if the requirement of Subsection (d)(3) is complied with)
Museum/art gallery	50 percent
Note: Applicants may seek a special exception to parking requirements under Section <u>51A-4.311</u> and an administrative parking reduction under this section. The greater reduction will apply, but the reductions	

The maximum reduction authorized by this section for specific uses is:

• • •

may not be combined.

(f) The director may not grant a reduction under Subsection (a) to reduce the number of off-street parking spaces required in the text or development plan of an ordinance establishing or amending a planned development district. This prohibition does not apply when:

(1) the ordinance does not expressly specify a minimum number of spaces, but instead simply makes reference to the existing off-street parking regulations in Chapter 51P or this chapter; and

(2) the regulations governing that planned development district expressly authorize the director to grant the reduction. (Ord. 28803)

SEC. 51A-4.314. REDUCTIONS FOR PROVIDING BICYCLE PARKING.

(a) Required off-street parking may be reduced by one space for every six <u>short-term</u> Class I bicycle parking spaces, <u>as described in Section 51A-4.334</u>, provided on a building site. Bicycle parking spaces required by Section <u>51A-4.333</u> count toward this parking reduction. A <u>minimum of 20 off-street parking</u> spaces must be required in order to receive a parking reduction of one space.

(b) Required off-street parking may be reduced by one space for every four <u>long-term</u> Class II bicycle parking spaces, <u>as described in Section 51A-4.334</u>, provided on a building site. Bicycle parking spaces required by Section <u>51A-4.333</u> count toward this parking reduction. A minimum of <u>20 off-street parking</u> spaces must be required in order to receive a parking reduction of one space.

(c) A parking reduction under this subsection may not be granted for fractional parking spaces and fractional parking spaces may not be rounded up to the next nearest whole parking space.

(d) A parking reduction granted under Subsections (a) or (b) cannot exceed five percent of the total required off-street parking spaces for a building site.

(e) In addition to a parking reduction granted under Subsections (a) or (b), required off-street parking spaces may be reduced by an additional five percent by providing showers, lockers, and changing facilities for bicycle riders. This parking reduction is not available for residential and retail and personal service uses. (Ord. 29128)

Division 51A-4.320. Special Parking and Loading Regulations.

SEC. 51A-4.321. DEFINITIONS.

In this division:

(1) LICENSEE means a person in whose name a license has been issued under this division, as well as the individual listed as an applicant on the application for a license. The term includes any employee, agent, or independent contractor of the person in whose name the license is issued.

(2) PACKED PARKING means off-street parking that is governed by special dimensional standards for parking spaces, allowing maximal parking on the lot when an attendant is used.

(3) PERSON means an individual, assumed name entity, partnership, joint-venture, association, corporation, or other legal entity.

(4) REMOTE PARKING means off-street parking provided on a lot not occupied by the main use.

(4.1) REMOTE LOADING means off-street loading provided on a lot not occupied by the main use.

(5) SHARED PARKING means the use of the same off-street parking stall to satisfy the off-street parking requirements for two or more uses.

(5.1) SHARED LOADING means the use of the same off-street loading space to satisfy the off-street loading requirements for two or more uses.

(6) SHUTTLE means a vehicle used to transport patrons between the drop-off point at the main use and the remote parking lot serving the use.

(7) SPECIAL PARKING means packed parking, remote parking, and shared parking as those terms are defined in this section.

(8) WALKING DISTANCE means the distance from the nearest point of the special parking lot to the nearest public entrance of the main use, measured along the most convenient pedestrian walkway. (Ord. Nos. 19786; 21660)

SEC. 51A-4.322. PURPOSE.

This division provides alternatives to the standard parking and loading regulations in Division 51A-4.300. Packed parking provides alternative dimensional requirements for parking spaces to allow maximal parking on a lot when an attendant is used to park vehicles. Remote parking <u>and remote loading</u> allows an exception to the requirement that all off-street parking <u>and loading</u> be provided on the lot occupied by the main use. Shared parking <u>and shared loading</u> allows an exception to the requirement that no off-street parking <u>or loading</u> space for one use be included in the calculation of the parking required for any other use.

SEC. 51A-4.323. PROCEDURES FOR SPECIAL PARKING<u>OR LOADING</u> APPROVAL.

(a) <u>In general</u>. All special parking <u>or loading</u> must be approved by the building official in accordance with this division. A person seeking approval of special parking <u>or loading</u> shall submit an application to the building official pursuant to Subsection (b).

(b) <u>Application</u>. An application for special parking <u>or loading</u> approval must be filed with the building official. An application form may be obtained from the building official. The application must include the following:

• • •

(4) For remote parking or loading:

(A) a map illustrating the walking distance from the special parking <u>or loading</u> to the use providing the parking <u>or loading</u>; and

(B) if applicable, a statement pointing out the factors justifying an extension of walking distance including discussion of the following factors:

- (i) The type of use involved.
- (ii) The parking demand or loading and unloading activity generated by the use involved.

(iii) The percentage of required off-street parking or loading that will be provided as remote parking or loading.

- (iv) For remote parking, t The availability and condition of sidewalks.
- (v) For remote parking, tThe availability and frequency of a local shuttle or transit service.
- (vi) <u>For remote parking, t</u>+he availability of or proposal for shelters for users of any local shuttle or transit service.

(vii) <u>For remote parking, a</u>Any other factors that may have the effect of encouraging patrons of the use to use or discouraging patrons of the use from using the remote parking.

(viii) For remote loading, the path between the loading area and main use.

(c) Site plan requisites.

(1) The following information must be illustrated on the site plan:

- (A) The number of parking and loading spaces required for each use.
- (B) The location and dimensions of the special parking lot or loading area.

SEC. 51A-4.324. REVIEW BY THE DIRECTOR.

(a) <u>Conformity with standards required</u>. The building official shall deny an application for special parking <u>or loading</u> unless it meets all of the applicable standards in this section.

(b) General standards.

(1) Special parking <u>and loading</u> may not be located in a residential district, except that Chapter 51 community service, religious, and educational uses, and <u>Chapter 51A</u> institutional and community service uses may share parking in residential districts on the same lot where both uses are located. Nonresidential uses in residential districts may also use special parking <u>or loading</u> if the special parking <u>or loading</u> is not located in a residential district.

(2) Except as otherwise expressly provided in this subsection, special parking may not account for more than 50 percent of the off-street parking required for any use. <u>Special loading may account for up to 100% of the off-street loading required for any use.</u>

- (3) The 50 percent limitation in Paragraph (2) does not apply to:
 - (A) remote parking within a walking distance of <u>300</u> <u>900</u> feet of the main use; and

(B) shared parking on the same lot as the main use if all uses sharing the parking have mutually exclusive hours of operation.

(4) Special parking <u>and loading</u> must comply with all codes, ordinances, rules, and regulations of the city.

(5) Special parking and loading may not create safety hazards.

(c) <u>Packed parking standards</u>. Packed parking may not be used unless a license is obtained pursuant to Section <u>51A-4.329</u>.

(d) Remote parking and loading standards.

(1) Walking distance. Remote parking <u>and loading</u> must be located within a walking distance of 300 feet from the use served by the remote parking <u>or loading</u> unless an extension of walking distance <u>for</u> remote parking is approved by the building official.

(2) Extension of walking distance for remote parking.

.

(e) <u>Shared parking and loading standards</u>. Uses sharing parking <u>or loading</u> must have either mutually exclusive or compatibly overlapping normal hours of operation. The building official shall determine whether hours of operation are compatibly overlapping on a case by case basis.

SEC. 51A-4.325. DECISION OF THE DIRECTOR.

• • •

(b) <u>Statement of reasons</u>. If the building official denies an application for special parking or loading, he shall state in writing the specific reasons for denial.

(c) <u>Approval subject to conditions noted</u>. As an alternative to denial of an application for special parking <u>or loading</u> under Section <u>51A-4.324(a)</u>, the building official may approve the special parking <u>or loading</u> subject to conditions noted if compliance with all conditions will eliminate what would otherwise constitute grounds for denial. If the building official approves the special parking <u>or loading</u> subject to conditions noted, he shall state in writing the specific requirements to be met before the special parking <u>or loading</u> shall be considered approved.

(d) <u>Approval with no conditions</u>. If there are no grounds for denial under Section <u>51A-4.324(a)</u>, the building official shall approve the application for special parking <u>or loading</u> with no conditions.

SEC. 51A-4.326. NOTICE.

The building official shall give written notice to the applicant of the decision regarding the application for special parking <u>or loading</u>. Notice is given by depositing the notice properly addressed and postage paid in the United States mail. The notice must be sent to the address shown on the application. (Ord. Nos. 19786; 21660)

•••

SEC. 51A-4.328. AGREEMENT REQUIRED.

(a) <u>Requisites of agreement</u>. If the application for special parking <u>or loading</u> is approved, a special parking <u>or loading</u> agreement must be executed and filed in accordance with this section. A standard agreement form may be obtained from the building official. The agreement must:

(1) be in writing;

- (2) contain legal descriptions of the properties affected;
- (3) set forth adequate consideration between the parties;

(4) specify the special parking or loading being provided and the hours of operation of any use involved;

(5) be a covenant running with the land;

(6) state that all parties agree to defend, indemnify, and hold harmless the city of Dallas from and against all claims or liabilities arising out of or in connection with the agreement;

- (7) be governed by the laws of the state of Texas;
- (8) be approved by the building official and be approved as to form by the city attorney;
- (9) be signed by all owners of the properties affected;

(10) be signed by all lienholders, other than taxing entities, that have an interest in or an improvement on the properties; and

(11) state that it may only be amended or terminated by a subsequent written instrument that is:

(A) except as otherwise provided in Subsection (b), signed by all owners of the properties affected and by all lienholders, other than taxing entities, that have an interest in or an improvement on the properties;

- (B) approved by the building official;
- (C) approved as to form by the city attorney; and

(D) filed and made a part of the deed records of the county or counties in which the properties are located.

(b) <u>Approval</u>. The building official shall approve an agreement if all properties governed by the agreement fully comply with the regulations in this division. If all affected owners and lienholders do not sign the instrument amending or terminating an agreement, and if all uses for which parking <u>or loading</u> is provided under the agreement demonstrate that the agreement is no longer needed to fully comply with the off-street parking <u>or loading</u> requirements in this chapter, the building official shall approve the amending or terminating instrument without those signatures.

(c) <u>Agreement must be filed</u>. An agreement shall not be considered effective until a true and correct copy of the approved agreement is filed in the deed records of the county or counties in which the properties are located and two file-marked copies of the agreement are filed with the building official.

(d) <u>Amendment or termination of agreement</u>. An agreement may only be amended or terminated by a written instrument that is executed in accordance with this subsection on a form provided by the city.

• • •

(2) The building official shall approve an instrument amending or terminating a special parking or loading agreement if:

(A) all uses providing parking <u>or loading</u> under the agreement and all uses on the property for which parking <u>or loading</u> is provided under the agreement fully comply with the off-street parking <u>or loading</u> regulations in this chapter; or

(B) all uses on the property for which parking <u>or loading</u> is provided under the agreement cease to operate and terminate their certificates of occupancy.

SEC. 51A-4.329.1. OFFENSES.

A person commits an offense if he operates a use:

(1) in violation of a special parking or loading agreement executed and filed pursuant to Section <u>51A-</u> <u>4.328</u>; or

(2) without a valid license required under Section <u>51A-4.329</u>.

SEC. 51A-4.329.2. REVOCATION OF CERTIFICATE OF OCCUPANCY.

The building official shall revoke the certificate of occupancy for any use being operated:

(1) in violation of a special parking or loading agreement executed and filed pursuant to Section <u>51A-</u><u>4.328</u>; or

(2) without a valid license required under Section 51A-4.329.

Division 51A-4.330. Bicycle Parking Regulations.

SEC. 51A-4.331. APPLICABILITY.

- (a) Except as provided in Subsection (b), this section becomes applicable to a building site when:
 - (1) an application is made for a building permit:
 - (A) for new construction; or

(B) to increase the floor area on a building site by 10 percent or more or by 2,000 square feet or more, whichever is less; or

- (2) there is a change in land use that requires an increase in off-street parking.
- (b) This section does not apply to:
 - (1) residential uses that provide require four or fewer off-street parking spaces;
 - (2) agricultural uses;
 - (3) utility and public service uses;
 - (4) wholesale, distribution, and storage uses;
 - (5) a mobile home park, mobile home subdivision, or campground; or
 - (6) a drive-in theater. (Ord. 29128)

SEC. 51A-4.332. GENERAL PROVISIONS.

- (a) Bicycle parking spaces are not permitted in a visibility triangle as defined in Section 51A-4.602.
- (b) Bicycle parking spaces must not impede access to a fire hydrant or pedestrian circulation.

(c) Bicycle parking spaces must not reduce the unobstructed space for the passage of pedestrians to less than the minimum required sidewalk width for that building site.

(d) Bicycle parking spaces must be protected from motor vehicles to prevent damage to parked bicycles.

- (e) Bicycle parking spaces must be maintained in a clean, neat, and orderly manner.
- (f) All bicycle racks must be securely anchored. (Ord. 29128)

SEC. 51A-4.333. SPACES REQUIRED.

(a) The greater of two bicycle parking spaces per building site or one bicycle parking space per <u>20</u> 25 <u>provided</u> required off-street parking spaces is required. <u>Required bicycle parking may include short-term</u> <u>and long-term bicycle parking</u>.

(b) No more than 30 bicycle parking spaces are required on any building site.

(c) For every 10 bicycle parking spaces, or portion of 10 bicycle parking spaces, provided on a building site, a minimum of two bicycle parking spaces must be available for use by guests or visitors.

(d) In determining the required number of bicycle parking spaces, fractional spaces are counted to the nearest whole number, with one half counted as an additional space. (Ord. 29128)

SEC. 51A-4.334. LOCATION AND DESIGN.

(a) Location. All required bicycle parking spaces must be provided on the lot occupied by the main use within 150 feet of a primary entrance. The director may approve an alternate method of compliance, such as shared bicycle parking in the public right-of-way after considering the characteristics of the use, the site, and the surrounding area.

(b) <u>Accessibility</u>. Bicycle parking exterior to a building must be a part of or connected to a pedestrian pathway that connects to a building entrance open to the public. <u>Bicycle parking must be accessible without lifting or carrying the bicycle at any point and without the use of stairs.</u>

(c) <u>Signs</u>. Bicycle parking spaces exterior to a building must be clearly visible from a primary building entrance or signs must be posted at the entrances to the automobile parking area that indicate the location of bicycle parking. For bicycle parking interior to a building, signs must be posted at the entrance to the automobile parking area that indicate the location of the bicycle parking. If signs are required to be posted at the entrances to the automobile parking area, the signs must:

- (1) be prominently displayed;
- (2) illustrate or describe the location of bicycle parking spaces;
- (3) be constructed of weather resistant material;
- (4) be a minimum of 10 inches in width by 15 inches in height; and
- (5) have clearly legible letters and graphics that contrast with the background material.

(d) <u>Size and constitution</u>. Each space must be at least two-and-a-half feet wide by six feet long and must provide the ability to attach to a bicycle rack so that a wheel and frame can both be locked to a rack with a single U-lock and the bicycle is supported at two locations. Spaces designed for large bicycles such as cargo, recumbent, tandem, and trailer-attachments must be at least three feet (36 inches) wide by nine feet (108 inches) long.

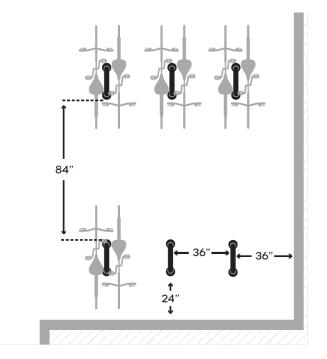
(e) Short-term bicycle parking standards.

(1) Location. Spaces may be placed in the required front, side, or rear yard.

(2) <u>Spacing</u>. Bicycle racks must be spaced at least three feet (36 inches) from parallel structures or racks, at least seven feet (84 inches) from other racks placed linearly, and at least two feet (24 inches)

from structures located linear to the rack. All racks must be at least two feet (24 inches) from any structure or the curb. (See Figure ABC below.)

Figure ABC



(3) <u>Design of bicycle racks</u>. Bicycle racks must be designed so that the wheel and frame can both be locked to the rack with a single U-lock and so that the bicycle is supported at two locations. (Figure DEF.) "Grid"-style racks and "Wave"-style racks are not permitted. (See Figure GHI below.)

 Figure DEF - A single U-lock

 securing both a wheel and the


 bicycle frame.

Figure GHI - "Grid"-style and "Wave"-style racks are not permitted.





Figure XYZ - Examples of permitted racks.



(f) Long-term bicycle parking standards.

(1) <u>Location</u>. Spaces must be in a secure and weather-protected enclosure such as a room in the primary building, a covered and locked space within a parking facility, or bike lockers. Parking located exterior to the main building must be within a 250-foot walked path of a primary entrance.

(2) <u>Security</u>. Permitted security types include key, smart card, fob, and code access. The parking area must be accessible to designated users at all times.

(3) Lighting. Outdoor long-term bicycle parking must be lighted according to Sec. 51A-4.301(e)(2)(A) and (C).

(4) Parking spaces and apparatus. Parking area must include at least one space designed for large bicycles as defined in subsection (b). At least 50% of provided spaces must be at ground level or accessible without lifting the bicycle. Use of parking spaces or apparatus must not be hindered by the use or placement of any other apparatus or by the design of doors or walls.

(5) Electrical connection. Electrical outlets for electric bicycle charging must be provided.

(d) When placed parallel, bicycle racks must be spaced at least four feet apart.

(e) When placed linear, bicycle racks must be spaced at least seven feet apart.

(f) Class I bicycle parking must provide a minimum two-and-a-half foot by six foot area for each bicycle parking space.

(g) Class I bicycle parking may be placed in the required front, side, or rear yard. (Ord. 29128)

...

DIVISION 51A-4.500. Overlay And Conservation District Regulations.

SEC. 51A-4.506. MODIFIED DELTA OVERLAY DISTRICT.

(a) <u>Definitions</u>. In this section:

DELTA THEORY means "delta theory" as defined in Section 51A-4.704 of this chapter.

(b) General provisions.

(1) The city council may establish a modified delta overlay district in those areas where it determines that a continued application of the delta theory is not justified because:

(A) there is no longer a need to encourage redevelopment and adaptive reuse of existing structures; or

(B) a continued application of the delta theory will create traffic congestion and public safety problems and would not be in the public interest.

(2) In a modified delta overlay district, the city council may limit the number or percentage of nonconforming parking or loading spaces that may be carried forward by a use under the delta theory. An ordinance establishing a modified delta overlay district in which nonconforming parking or loading spaces are limited by number rather than by percentage must specify the method by which the nonconforming spaces are to be allocated among property owners.

(3) An ordinance establishing a modified delta overlay district may not increase the number of nonconforming parking or loading spaces that may be carried forward under the delta theory when a use is converted or expanded.

(4) An ordinance establishing a modified delta overlay district must provide that when a use located in the district is converted to a new use having lesser parking or loading requirements, the rights to any portion of the nonconforming parking or loading not needed to meet the new requirements are lost.

(5) An ordinance establishing a modified delta overlay district may restrict or eliminate the availability of the off-street parking special exception described in Section <u>51A-4.301(i)</u>.

(6) An ordinance establishing a modified delta overlay district may allow the remote parking distances contained in the special parking regulations (Division <u>51A-4.320</u>) to be increased and allow special parking to account for more than 50 percent of the off-street parking required for any use. (Ord. Nos. 19786; 22471)

DIVISION 51A-4.700. Zoning Procedures.

SEC. 51A-4.702. PLANNED DEVELOPMENT (PD) DISTRICT REGULATIONS.

• • •

(4) <u>Mandatory regulations</u>. The ordinance establishing a PD must specify regulations governing building height, floor area, lot area, lot coverage, density, yards, off-street parking and loading, environmental performance standards, signs, landscaping, and streets and alleys.

General Guidelines for Establishing PD Regulations		
GENERAL USE CATEGORY	ZONING DISTRICT	
General Guidelines for Establishing PD Regulations		
GENERAL USE CATEGORY	ZONING DISTRICT	
Single family	TH-3(A)*	
Multifamily	MF-3(A)	
Retail	CR	
Office	MO-1	
Commercial	CS	
Industrial	IR	

*If platted lots for a single family use have a minimum width of 30 feet at the front property line, then one parking space is required.

• • •

(6) Applicable regulations.

...

(B) For PDs created prior to March 1, 1987, the regulations of Chapter 51 control unless they are expressly altered by a PD ordinance in accordance with this section. The general guidelines below control if the PD ordinance does not enumerate the regulations governing building height, floor area, lot area, lot coverage, density, yards, off-street parking and loading, environmental performance standards, signs, landscaping, and streets and alleys.

GENERAL USE CATEGORY	ZONING DISTRICT	
Single family	H-4*	
Multiple-family	MF-3	
Retail	GR	
Office	МО	
Commercial and Industrial	I-1	
*If platted lots for a single family use have a minimum width of 30 feet at the front property line, then		
one parking space is required.		

DIVISION 51A-4.800. Development Impact Review.

SEC. 51A-4.801. PURPOSE.

The general objectives of this division are to promote and protect the health, safety, and general welfare of the public through the establishment of an administrative review procedure for certain proposed development considered likely to significantly impact surrounding land uses and infrastructure needs and demands. Development impact review should occur before the developer has completed a full set of working drawings for submission as part of an application for a building permit. As part of the review procedure, the developer may be required to submit a site plan indicating building siting and layout, buffering, landscaping, usable open space, access, lighting, loading, and other specific data. Site plan review is not intended to mandate aesthetics of design, nor is it intended to alter basic development standards such as floor area ratio, density requirements, height, setbacks, and coverage. (Ord. 19455)

SEC. 51A-4.802. DEFINITIONS.

In this article:

...

(4) ESTIMATED TRIP GENERATION means the total number of vehicle trips generated by one or more uses on the lot derived from calculations based exclusively on trip generation assumptions contained in Table 1 in Section 51A-4.803.

- (5) RAR means residential adjacency review.
- (6) RESTORATION means the act of putting back into a former or original state. (Ord. 19455)

SEC. 51A-4.803. SITE PLAN REVIEW.

(a) When a site plan is required.

(1) Except as otherwise provided in Subsections (a)(3) and (a)(4), a site plan must be submitted in accordance with the requirements of this section before the issuance of an application is made for a permit for work on an individual lot if the lot is in a district or subdistrict listed in Subsection (a)(2) and:

EDC recommendation:

(A) the estimated trip generation for all uses on the lot collectively is equal to or greater than-6,000 trips per day per acre (See Table 1 to calculate estimated trip generation);

CPC recommendation:

(A) the estimated trip generation for all uses on the lot collectively is equal to or greater than <u>1,000</u> 6,000 trips per day <u>or 100 trips per hour as calculated in the trip generation worksheet approved by</u> the director and 500 trips per day per acre (See Table 1 to calculate estimated trip generation);

(B) the lot contains a use for which DIR is required in the use regulations (See Division 51A-4.200);
 or

(C) the lot has a residential adjacency as defined in Subsection (d)(3) and contains a use for which RAR is required in the use regulations (See Division 51A-4.200).

(2) The districts and subdistricts listed for purposes of Subsection (a)(1) are:

(A) all multifamily districts;

(A B) all nonresidential zoning districts except central area districts; and

(<u>B</u><u>C</u>) SC, GR, LC, HC, O-2, and industrial subdistricts in the Oak Lawn Special Purpose District (Planned Development District No. 193).

TABLE 1			
TRIP GENERATION ASSUMPTIONS	TRIP GENERATION ASSUMPTIONS		
USE	TRIPS PER DAY		
INDUSTRIAL USES	6.97 per 1,000 gsf		
LODGING USES	10.50 per room		
OFFICE USES			
Financial institution without drive-in	140.61 per 1,000 gsf		
			
			
'gsf' means gross square feet. These ra	ates are based on the ITE Trip		
Generation Report, 5th edition, January, 1991. Rates for uses and floor			
areas not listed shall be based on the ITE Trip Generation Report. Rates			
for uses and floor areas not listed in the ITE Trip Generation Report shall			
be determined by the director based on a survey of similar existing uses.			

. . .

(c) <u>Reserved.</u> <u>Site plan submission.</u> A site plan submission under this section must include one reproducible print (blackline polyester film or equal) with five folded blueline or blackline copies, and one 8-1/2 inch by 11 inch clear film positive. The print and copies must have a scale of one inch equals 100 feet or larger (e.g. one inch equals 50 feet, one inch equals 40 feet, etc.) and be on a standard drawing sheet of a size not to exceed 36 inches by 48 inches.

(d) Site plan requisites.

(1) <u>In general</u>. If the site plan is required due to estimated trip generation or a requirement for DIR in the use regulations, it must:

•••

(e) Review by the director.

(1) Upon the filing of a complete application for review of a site plan and a complete site plan submission, the director of development services shall promptly forward one copy of each to <u>all affected</u> <u>divisions of the department and to</u> the director of code-compliance for review and comments. The director of code compliance shall review the application and submission and return a written recommendation to the director of development services within 15 calendar days of the filing date.

(2) The director shall make a decision regarding the application and submission within 30 calendar days of the filing date. That decision must take one of three forms:

- (A) Approval, no conditions.
- (B) Approval, subject to conditions noted.
- (C) Denial.

The decision shall be accompanied by itemized changes or corrections to the site plan.

...

(f) Grounds for denial.

- (1) In general. The director shall deny a site plan application or submission under this section if:
 - (A) it does not contain sufficient information to allow for site plan review; or
 - (B) the site plan does not comply with all applicable city codes, ordinances, rules, or regulations.
- (2) Vehicular circulation and infrastructure standards.

(A) Except as otherwise provided in Subsection (g), the director shall deny a site plan under this section if:

(i) the provisions for vehicular loading and unloading or parking, or for vehicular or pedestrian circulation, will create hazards to safety, <u>substandard circulation of all modes of transportation</u>, or will impose a significant burden upon public facilities which can be avoided or substantially mitigated by reasonable modifications in the plan; or

• • •

DIVISION 51A-4.1100. Mixed-Income Housing.

SEC. 51A-4.1106. DEVELOPMENT REGULATIONS.

...

(f) <u>Type Three developments.</u> Type Three developments with a minimum of 80 percent of floor area devoted to residential uses are eligible to receive the following mixed income housing development bonuses according to this subsection and in accordance with Section 20A-23.1, as amended. A minimum of one reserved unit or the percentage of total units in a tier, whichever is greater, must be provided.

...

(6) <u>Parking reduction</u>. This reduction only applies to the total number of required off-street parking spaces for nonresidential uses except alcoholic beverage establishments, commercial amusement (inside), commercial amusement (outside), restaurant without drive-in or drive-through service, and restaurant with drive-in or drive- through service.

MVA Category	Tier 1 (<= 50% of AMFI)	<u>Tier 2 (51 - 80% of AMFI)</u> <u>Minimum 5% of units</u>	<u>Tier 3 (81 - 100% of AMFI)</u> <u>Minimum 10% of units</u>
MVA A-F	<u>100%</u>	<u>50%</u>	<u>20%</u>
MVA G-I	<u>100%</u>	<u>70%</u>	<u>40%</u>

SEC. 51A-4.1107. DESIGN STANDARDS.

(a) In general.

•••

(4) For off-street parking requirements for residential uses in existing buildings, development bonuses may not reduce the minimum number of required off-street parking spaces beyond the number required in Subsection (c).

• • •

(c) Off-street parking and loading.

(1) <u>In general.</u> Except as provided in this section, consult the use regulations in Division 51A-4.200 for the specific off-street parking and loading requirements for each use.

(2) <u>Multifamily parking</u>. <u>No parking is required</u>. <u>At least 15 percent of the provided parking must be</u> <u>available for guest parking</u>. Except as provided in this paragraph, the lesser of one-half space per dwelling unit or the minimum number of parkjng spaces required in Division 51A-4.200, as amended, is required.

(A) At least 15 percent of the required parking must be available for guest parking.

(B) For developments with transit proximity, the lesser of one-half space per dwelling unit or the minimum number of parking spaces required in Division 51A-4.200, as amended, is required. At least 15 percent of the required parking must be available for guest parking.

(3) <u>Retirement housing</u>. The lesser of one-quarter space per dwelling unit or the minimum number of parking spaces required in Division 51A-4.200, as amended, is required.

Article XIII. Form Districts.

DIVISION 51A-13.300. District Regulations.

SEC. 51A-13.301. DISTRICTS ESTABLISHED.

(a) Walkable Urban Mixed Use (WMU-3,-5,-8,-12,-20,-40).

• • •

(4) Parcels of any size are eligible for a WMU district. There is no minimum acreage required for an application for WMU zoning. The WMU districts are intended for locations where a sufficient critical mass of dense, walkable urban mixed use development exists or is definitely planned. This critical mass is present when:

...

(C) the applicant demonstrates that the surrounding area is at least 25 acres and is or will be a mix of dense residential, commercial, and other uses that will achieve the intent of this article for increased walkability, and reduced vehicular trip generation, and reduced parking demand.

(b) Walkable Urban Residential (WR-3,-5,-8,-12,-20,-40).

...

(4) Parcels of any size are eligible for a WR district. There is no minimum acre- age required for an application for WR zoning. The WR districts are intended for locations where a sufficient critical mass of dense, walkable urban mixed use development exists or is definitely planned. This critical mass is present when:

...

(C) the applicant demonstrates that the surrounding area is at least 25 acres and is or will be a mix of dense residential, commercial, and other uses that will achieve the intent of this article for increased walkability, and reduced vehicular trip generation, and reduced parking demand.

SEC. 51A-13.304. DEVELOPMENT TYPES.

```
(a) General.
```

...

(3) Parking Setbacks and Access.

•••

(D) Structured parking must contain active uses on the ground story along any -SH overlay or any primary street for-the first 20 30 feet of the building measured inward from the street-facing facade. There is no active ground-story use requirement for structured parking along a service street.

SEC. 51A-13.306. USES.

(a) General Provisions.

• • •

- (6) Building Official Responsibility.
- • •

(B) When determining whether a proposed use is similar to a listed use in Section <u>51A-13.306(d)</u>, "Use Categories," the building official shall consider the following criteria:

...

(viii) Types of vehicles and their <u>expected</u> parking <u>activity</u> requirements.

DIVISION 51A-13.400. Parking Regulations.

SEC. 51A-13.401. GENERAL PROVISIONS

...

(c) <u>Reserved.</u> Parking Charges.

Except as provided in this subsection, required parking must be available as free parking. Required parking located in a parking structure may be available as free parking, contract parking, or parking on an hourly or daily fee basis. On street parking may be metered or otherwise be offered for a fee by the city of Dallas or where authority has been appropriately delegated by the city in a -PM overlay.

SEC. 51A-13.402. REQUIRED-PARKING.

(a) Spaces Required. <u>No minimum for any lot with some portion within 2,640 feet of a light rail transit station.</u> For any lot 2,640 feet or more from a light rail transit station, the following required spaces apply:

(1) RTN District Required Spaces.

(A) Except as otherwise provided, the residential parking design standards of Division 51A-4.300 and the number of required off-street parking spaces in Division 51A-4.200 apply in the RTN district.

(B) No compact parking is permitted on surface parking lots. A maximum of 20 percent of the required parking in a structure may be compact parking.

(C) No parking reductions are permitted in the RTN district.

(2) WMU and WR District Required Spaces.

CPC Recommendation:

Except as provided below, no parking is required for any use. The following spaces are required in the WMU or WR districts.

Required Parking in WMU and WR Districts

Use Category	Number of Spaces Re	er of Spaces Required	
	Use Category	ategory Number of Spaces Required	
		1.50 <u>1</u> per single-family living unit.	
	Household living	No minimum parking is required When located within a	
Residential		structure designated as a Recorded Texas Historic	
		Landmark, State Antiquities Landmark, National Historic	
		Landmark, local historic landmark, or local historic district.	
		0.5 per multifamily living unit	
		No minimum parking is required When located within a	
		structure designated as a Recorded Texas Historic	
		Landmark, State Antiquities Landmark, National Historic	
		Landmark, local historic landmark, or local historic district.	
		Guest parking: For multifamily uses with 20 to 100	
		dwelling units, 10 percent of required parking spaces	
		must be marked for use by guests. For multifamily uses	
		with more than 100 dwelling units, 15 percent of required	
		parking spaces must be marked for use by guests. All	
		guest parking must be clearly marked at the driveway	
		entrance or walking gate.	
		1.15 per one-bedroom or smaller multifamily living unit	
		1.65 per two-bedroom multifamily living unit	
		2.00 per three-bedroom or larger multifamily living unit	
		0.70 per retirement housing living unit	
	Group living	0.25 per bed PLUS 1 per 200 SF office, minimum 4	
	Community service	1 per 200 SF	
	Day care	1 per 500 SF	
	-	1.50 per elementary classroom	
	Educational	3.50 per junior high or middle classroom	
		9.50 per senior high classroom	
Civic		1 per 25 SF seats in any other classroom type	
CIVIC	Government service	1 per 200 SF	
	Park/open space	None	
	Place of worship	For places of worship 20,000 square feet or less in floor	
		area.	
		For places of worship 20,000 square feet or more in floor	
		area: 1.00 per 4 fixed seats or per 18" length of bench OR	
		1 per 28.00 SF floor area without seating.	
		No minimum parking is required When leasted within a	
		No minimum parking is required When located within a	
		structure designated as a Recorded Texas Historic	

		Landmark, State Antiquities Landmark, National Historic
		Landmark, local historic landmark, or local historic district
	Social service	and Crown Living
	Medical	see Group Living
- Office		1 per 222 SF
	Office, except:	1 per 333 SF
	Art studio, gallery Financial services, Bank	
		1 per 167 SF
	Restaurant <mark>s <u>or</u> , except:</mark>	
Retail		1 per 83 SF
Retail		CPC recommendation:
		Bars: No parking is required for a building with 2,500
		square feet or less of floor area.
		EDC recommendation:
		Restaurants: No parking is required for the first 2,500
		square feet of restaurant use.
		CPC recommendation:
		When located within a structure designated as a
		Recorded Texas Historic Landmark, State Antiquities Landmark, National Historic Landmark, local historic
		landmark, or local historic district and within 300 feet of a
		single-family or duplex use, a different parking ratio may
		be established by an SUP for the purpose of determining
		if any parking is required to make the use more
		compatible with the surrounding area.
		EDC recommendation:
		When located within a structure designated as a
		Recorded Texas Historic Landmark, State Antiquities
		Landmark, National Historic Landmark, local historic
		<u>landmark, or local historic district.</u>
	Retail sales	1 per 250 SF
	Vehicle sales	1 per 200 SF sales area
	Commercial amusement	•
	(inside) , except:	1 per 25 SF
Service and	· · ·	
	Dance hall	
Entertainment	Dance hall	CPC recommendation:
Entertainment	Dance hall	
Entertainment	Dance hall	When located within a structure designated as a
Entertainment	Dance hall	When located within a structure designated as a Recorded Texas Historic Landmark, State Antiquities
Entertainment	Dance hall	When located within a structure designated as a Recorded Texas Historic Landmark, State Antiquities Landmark, National Historic Landmark, local historic
Entertainment	Dance hall	CPC recommendation: When located within a structure designated as a Recorded Texas Historic Landmark, State Antiquities Landmark, National Historic Landmark, local historic landmark, or local historic district and within 300 feet of a single-family or duplex use, a different parking ratio may

	1	if any parking is required to make the use more
		compatible with the surrounding area.
		EDC recommendation:
		When located within a structure designated as a
		Recorded Texas Historic Landmark, State Antiquities
		Landmark, National Historic Landmark, local historic
		landmark, or local historic district.
	Indoor recreation,	1 per 150 SF
	except:	1 per 143 SF
	Health club or spa Movie	•
	theater Performing arts	U.40 per seat
	theater	
	Personal service	1 per 250 SF
Commerce	Overnight lodging	1.25 per room PLUS 1 per 200 SF of meeting room
	Self-service storage	minimum 6
	Light manufacturing	None
Fabrication		M/Less continueurs to a manager to containing a circula formily.
		When contiguous to a property containing a single-family
		<u>use:</u> 1 per 600 SF
		None When located within a structure designated as a
		Recorded Texas Historic Landmark, State Antiquities
		Landmark, National Historic Landmark, local historic
		landmark, or local historic district.
	Research & development	None
		When contiguous to a property containing a single-family
		use: 1 per 300 SF
		None When located within a structure designated as a
		Recorded Texas Historic Landmark, State Antiquities
		Landmark, National Historic Landmark, local historic
		landmark, or local historic district.
	Vehicle service	None
		When contiguous to a property containing a single-family
		<u>use:</u> 1 per 500 SF, minimum 5
		None When located within a structure designated as a
		Recorded Texas Historic Landmark, State Antiquities
		Landmark, National Historic Landmark, local historic
		landmark, or local historic district.
		ianamany, or local historic district.

Note: The parking requirements of Division 51A-4.200 apply to uses not listed in the preceding chart nor deemed to be an equivalent use pursuant to the provisions of Section <u>51A-13.306</u>, "Uses."

(Am. Ord 31470, passed 2-24-20)

Staff Recommendation:

No parking is required for any use. The following spaces are required in the WMU or WR districts.

SEC. 51A-13.403. PARKING REDUCTIONS.

(a) General.

(1) No parking reductions are permitted in the RTN district.

(2) In the WR and WMU districts, if a parking reduction is requested, delta credits may not be used to supply required parking, and all rights to future delta credits must be relinquished except in the following cases:

(A) any building certified or eligible for certification as historic on the National Register of Historic Places or located within a city of Dallas historic overlay district; and

(B) any building on the city of Dallas Landmark Commission's historic resources list.

(b) Maximum Parking Reductions.

The maximum cumulative parking reduction allowed under Section <u>51A-13.403</u>, "Parking Reductions," and Section <u>51A-13.501</u>(f), "Pedestrian Amenities," is 50 percent of the parking specified in Section <u>51A-13.402</u>(a)(2).

(c) Access to Transit.

(1) Rail Transit Station Access.

(A) The following parking reductions apply for locations within a 2,640-foot walking distance of a rail transit station:

(i) A parking reduction of two percent for properties located within a 1,321- to 2,640-foot walking distance of a rail transit station.

(ii) A parking reduction of 15 percent for properties located within a 601- to 1,320-foot walking distance of a rail transit station.

(iii) A parking reduction of 25 percent for properties located within a 600- foot walking distance of a rail transit station.

(B) The rail transit station must be in operation or anticipated to be in operation within one year of the requested reduction.

(C) For purposes of this paragraph, a stop on a fixed rail system is considered a rail transit station.

(2) Bus or Trolley Transit.

The building official may approve a five percent reduction in the number of required parking spaces for uses with a main entrance within a 600-foot walking distance of an improved bus or trolley transit stop providing both shade and seating. This reduction will be granted only where a rail transit station is not available.

• • •

(e) Affordable Housing.

(1) The building official may approve a reduction in the number of spaces for each standard affordable housing dwelling unit, as defined in Division 51A-4.900, to 50 percent of the spaces required in Section 51A-<u>13.402(a)(2)</u> provided the following findings are made:

(A) any parking problems that may be caused by the development in the future can be corrected either on-site or on one or more sites in the immediate area that are bound by a covenant running with the land to provide parking for the site in question; and

(B) alternate transportation is available for the residents of the development or public transportation is within 1,320 feet of the site.

(2) Approval is conditioned upon the owner of the property recording a covenant, approved as to form by the city attorney. The covenant must run with the land for the benefit of the city. The covenant must also ensure that no change in the affordable housing status of the property as described in the application is allowed unless parking that meets the requirement of all applicable laws in effect at the time the affordable housing status change is provided.

<u>The parking reductions included in the Division Mixed-Income Housing, Section 51A-4.1107. Design</u> <u>Standards apply to this section for qualifying developments under the conditions of Division 51A-4.1100.</u>

SEC. 51A-13.406. PARKING LOT LIGHTING.

All parking lot lighting must meet the standards of Section <u>51A-13.601</u>, "Site Lighting."

DIVISION 51A-13.700. Administration.

SEC. 51A-13.703. SITE PLAN REVIEW.

(a) Site Plan Required.

(1) Except as provided in Paragraph (2), all development must receive site plan approval by the building official in accordance with Section <u>51A-4.803</u> before issuance of a building permit. A certificate of occupancy will not be issued unless all aspects of the development fully conform to the approved site plan.

(2) A site plan is not required if the permit is only needed for:

(A) restoration of a building that has been damaged or destroyed by fire, explosion, flood, tornado, riot, act of the public enemy, or accident of any kind; or

(B) construction work that does not change the use or increase the existing building height, floor area ratio, or nonpermeable coverage of the lot.